# A distributed fault-tolerant group key selection protocol for MACsec

Mick Seaman

This note describes a Key Selection Protocol (KSP) that allows MACsec participants to prove mutual authentication through common possession of a master key, agree on SAKs, and ensure that data traffic and keys are neither being delayed nor replayed. It updates the initial proposal (4/7/2004) to use contributory key agreement rather than time bounded keys. The target environment and supporting mechanics are unchanged. This description has benefited from discussions with John Viega and David McGrew, though it is work in progress and numerous improvements are yet to be made. Errors and omissions are my own. The requirements list and description of the target environment, which is based significantly on discussions during the development of P802.1ad Provider Bridging, is incomplete.

## 1. Introduction

KSP is designed to meet the need for the participants in a P802.1AE MACsec secure connectivity association (CA) to agree data keys (SAKs) for symmetric shared key cryptography.

KSP assumes that an attacker can copy any frame sent by any participant, can selectively prevent delivery to some or all participants, can transmit arbitrary frames arbitrary participants<sup>1</sup>. and can control physical connectivity and power to each participant. KSP maintains secure connectivity against attacks, using some or all of these mechanisms, short of a "wire cutting attack" that simply denies service. supports implementation also procedures designed to guard against breaches of security following theft of equipment containing keys.

KSP's requirements are driven by MACsec's role in underpinning basic network connectivity in enterprise and provider bridged network (P802.1ad) environments. Requirements and goals are further described towards the end of this note, in P802.1AE, and when particular design points are discussed.

Most significantly MACsec secures individual LANs, or virtual LANs over a bridged network, providing security primarily to protect the infrastructure<sup>2</sup>. Connectivity may need to be maintained for a number of years, with individual participants in the CA being powered up or down or being changed during that time. Key selection during times of network change cannot depend on connectivity to an authentication server, but it is highly desirable that authentication and authorization be manageable under a AAA framework. Each KSP Entity starts its operation with a pre-shared master key known as the CAK (connectivity association

key), whose mutual possession authenticates participants in the CA. The CAK will often be a PMK distributed by 802.1X/EAP.

KSP uses the CAK to agree a sequence of SAKs, while ensuring that an SAK with a PN (packet number) combination is never repeated, either accidentally or as a result of a deliberate attack, as it serves as a cryptographic nonce in MACsec. KSP manages the use of overlapping SAKs to provide continuous connectivity when they are being changed. Connectivity is also maintained through changes of CAK.

A CA may change from being logically point-topoint (with only two participants or members) to a group CA (three or more members) without disrupting connectivity (for at least some CA members). Group CAs support multicast transmission under a single key to all group members. KSP selects common keys for all the group members, to avoid receivers having separate key tables for every transmitter.

KSP uses a single message type. KSPDUs (KSP protocol data units) are sent periodically by each participant, and as needed subject to rate limiting controls. Each KSPDU is sent as an Ethernet frame with a well known multicast MAC address as its destination address, and supports mutual discovery of participants attached to the same LAN as well as conveying key information. Each KSPDU is integrity protected with the secret master key (CAK), so only stations possessing that master key can generate new KSPDUs and tampering by attackers can be detected. Each protocol participant includes a Member Identifier (MI) and a Message Number (MN), unique for messages transmitted using that identifier, in each transmitted KSPDU. These MI.MN tuples are used to prove liveness, protecting against replay or delay of KSPDUs.

Using this secure transport, each participant transmits a Key Contribution (KC). The KCs of all the active (as proved by the transport) participants are combined under a pseudo-

<sup>&</sup>lt;sup>1</sup> The combination of these possibilities covers misordering of messages, which can also happen quite unintentionally.

<sup>&</sup>lt;sup>2</sup> MACsec does not attempt to supplant IPsec by providing end to end security.

random function using the secret CAK to generate an SAK. The SAK is identified by a Key Identifier (KI) that is simply the exclusive-or of all KCs contributing to the SAK. The status of each participant relative to each SAK—its ability to receive and or transmit using the key, the binding of the key to a MACsec association number (AN), and the lowest PN within an acceptable delay window — are transmitted with reference to the KI.

#### 2. KSP Overview

This section provides an overview of:

- the secure transport, including
  - addressing and protocol identification
  - integrity protection of KSPDUs
  - proof of master key possession and timeliness
  - message ordering
- use of the secure transport, including
  - key (SAK) agreement and calculation
  - SAK installation, use, and replacement
  - data delay protection

Figure 1 summarizes the format and use of each of the fields of a KSPDU. Note that there is one minor change, reordering of the IV and CKI fields, from the 10/04 version of this diagram.

Figure 2 is an object diagram of a KSP Entity, i.e. that part of a protocol participant that actually implements KSP.

One of the things that the object diagram is good at depicting is the scope and containment of the identifiers and other parameters used by KSP. Whenever an identifier is described as 'const' within its immediately containing object, it can only be changed by destruction of that object and all the others that it contains followed by creation of a new object. Following sections detail the use, creation, destruction, and scope of each of the protocol parameters and objects.

Figure 4 is a state machine, drawn using the conventions commonly used by 802.1<sup>3</sup>, that describes the life cycle of an SAK from the point of view of an individual KSP participant. Figure 5 is the state machine that drives the recognition of new SAKs. The object diagram of Figure 2 is realized by C++ code and an accompanying English language specification that realize the state machines and other processing requirements of the protocol, and comprise the definitive specification of KSP.

# 2.1. Terminology

**Active** — used to describe a Peer that has proved current possession of the CAK to the Actor . A synonym for Live.

**Actor** — the KSP participant being discussed or undertaking the action described.

CA — secure Connectivity Association, a MACSec term meaning the subset of stations attached to a LAN that are mutually authenticated and authorized, and use MACsec to exchange data to the exclusion of unauthorized stations. Also used to describe the symmetric and transitive connectivity provided between the stations.

**CAK** — a master key, distributed to the potential members of the CA prior to the operation of KSP by 802.1X/EAP or other means, possession of the serves to mutually authenticate the CA members. Different instances of KSP, with different CAKs, can be simultaneously active.

**CKI** — an identifier for the CAK used to protect a particular KSPDU.

**DA** — destination MAC address.

**EUI** — an Extended Unique Identifier, a value derived from an OUI (Organizationally Unique Identifier) allocated by the IEEE Registration Authority. Historically an OUI was a MAC Address block and an EUI-48 was a 48-bit MAC Address.

**ICV** — Integrity Check Value.

**initialize, initialized** — returning the KSP entity to its initial or power on state. In this state the entity only knows the CAK, CKI, the SCI and any MAC Addresses to be used.

**KC** — Key Contribution. A random nonce (128 bits) independently chosen by each KSP participants as input to the pseudo-random function of the CAK used to calculate each SAK.

**KI** — Key Identifier. The exclusive-or of the Key Contributions of an actor's Active Peers.

**Live** — a synonym for Active.

**LKI** — Latest (or proposed) Key Identifier.

**LLPN** — The LPN for the key corresponding to the LKI.

**LPN** — Lowest acceptable Packet Number, a field in a KSPDU for each of the possible keys that reflects the lowest PN used in a MACsec data frame protected by he key and transmitted using the actor's SC.

**MAC** — Media Access Control. An abbreviation used throughout the LAN industry and in most IEEE 802 standards. The term Integrity Check Value (ICV) is used in MACsec for an unrelated security concept that others associate with the acronym MAC.

Rev.0.4 12/12/04 1:40 PM

<sup>&</sup>lt;sup>3</sup> Derived from those used by 802.3.

**Member Identifier (MI)** — a nonce<sup>4</sup> chosen by the actor to identify itself in subsequent protocol exchanges.

**message** — synonymous with KSPDU.

**Message Number (MN)**  $\overline{\phantom{a}}$  a number starting at 1 and incrementing to  $2^{32}-1$  that serves to uniquely identify and order each KSPDU within the context of a Member Identifier. An MI.MN tuple is a nonce for the KSPDU.

OKI — Old Key Identifier.

**OLPN** — The LPN for the key corresponding to the OKI.

**Peer(s)** — (an)other KSP participant(s) attached to the same LAN as the actor.

**PN** — Packet Number. In each MACsec frame the PN is a nonce, i.e. is only used once for the SAK,

**SA** — Secure Association, a term in general use for the shared information that enables secure communication between entities, but used in this note in the particular sense that MACsec uses it, i.e. the information and relationship between entities that supports MACsec data transfer with a single key. Also the acronym for a source MAC address.

**SAK** — Secure Association Key, a MACsec term for the key used by one of the SAs that compose an SC.

SC — Secure Channel, a MACSec term meaning the sequence of secure data frames transmitted by a MACsec participant to the other members of the CA.

**SCI** — Secure Channel Identifier, a MACsec term meaning an EUI-48+16 or EUI-64 identifier for an SC that can form part of the MACsec data frame.

# 2.2. Addressing

Each KSPDU is transmitted using the MAC Internal Sublayer Service (ISS)<sup>5</sup>. The destination MAC address (DA) is a multicast address from the set of reserved addresses that are filtered by standard bridges. Not only does this correctly bound the discovery of other potential KSP participants to those attached to the same LAN or virtual LAN, but also means that an attacker cannot launch an attach from anywhere in a bridged network but has to attach directly to the LAN to be attacked, or at least subvert a station attached to that LAN.

On physical, as opposed to virtual, LAN media the destination MAC Address used with each KSPDU is the Bridge Group Address specified in IEEE Std 802.1D.

The source address (SA) is that of the transmitting station.

The Ethertype is allocated to identify KSP.

Each frame's DA and SA are included in the KSPDU integrity check (see below).

#### 2.3. KSPDU integrity protection

Integrity protection of each KSPDU is accomplished as follows. The octets of the destination and source MAC addresses, in canonical format order, are concatenated with the KSPDU proper, beginning with the Ethertype allocated to identify the protocol, and the resulting octet sequence is protected with GMAC<sup>6</sup> using the CAK as the key. The KSPDU includes the 96 bit Initial Value (IV) used by GMAC, chosen for each KSPDU by the actor such that the values used are indistinguishable from random choices. The resulting 128 bit Integrity Check Value (ICV) is added to the KSPDU.

The CAK is identified by the CA Key Identifier (CKI), a 64-bit value that is either an EUI-48 (such as a MAC Address) plus a further 16 bits allocated by the entity identified by the EUI-48, or is an EUI-64.

None of the information in the KSPDU needs to be kept confidential and this fact is used to facilitate observation and, if necessary, debugging of protocol behavior by operational personnel without having to provide them with the CAK. Most importantly this means that a potentially vulnerable interface or set of procedures do not have to be provided to selectively disclose the CAK for first level network maintenance. Additionally the Key Identifier (KI, see below) conveyed in KSPDUs serves to uniquely identify, to a high probability, the key actually agreed by KSP participants without giving the attacker any information about that key. The KI together with other information in KSPDUs can be communicated insecurely to someone who has knowledge of the CAK if it proves really necessary to determine the actual agreed value of the SAK.

## 2.4. Proving liveness

Each KSP participant identifies itself within the protocol by a random<sup>7</sup> number, its Member Identifier (MI). Each transmitted KSPDU includes the actor's Member Identifier and a Message Number (MN). MN is initialized to 1 and is incremented in each KSPDU sent. The actor records the last MN used at regular intervals so that it knows the range of MNs it has used within the last one or two seconds.

<sup>&</sup>lt;sup>4</sup> Frankly I get confused by the latitude allowed to the term nonce in security documentation. The Member Identfier is clearly used for a period of time. The only sense in which it is 'used once' is that when it is chosen again any previously used value id vanishingly unlikely to be reselected.

<sup>&</sup>lt;sup>5</sup> The ISS (Internal Sublayer Service) specified in IEE Std 802.1D Clause 6 is supported by all 802 LAN types. For those not interested in tthe level of detail and flexibility the ISS provides each KSPDU can be simply regarded as an Ethernet frame.

<sup>&</sup>lt;sup>6</sup> See the reference for GCM.

<sup>&</sup>lt;sup>7</sup> A number chosen so that its distribution across all KSP participants is indistinguishable from random.

The Member Identifier is randomly chosen from a sufficiently large number space  $^8$  that it is vanishingly unlikely to have been previously used in combination with the same CAK. Each KSPDU not only contains the actor's MI and the highest value of MN ever used (up to the time of transmission) with that MI, but also lists of MI.MN tuples for each of the other participants. These provide proof of current possession of the CAK to the actor's peers as follows. If a peer P (say) has transmitted MI<sub>P</sub>.MN<sub>P</sub> within the last second and subsequently receives that tuple in a message from the participant A identified by MI<sub>A</sub> with message number MN<sub>A</sub>, and integrity protected by the CAK, then P knows that A possesses the CAK and has transmitted that message (and any others received with MI<sub>A</sub> and MN > MN<sub>A</sub>) within the last second.

A peer that has proved current possession of the CAK to the actor is referred to as "live" or "active", and the proof itself as "proof of liveness". A peer that has not proved current possession of the CAK is referred to as a "potential" peer. The MI.MN tuples for an actor's peers is correspondingly organized into two lists in transmitted KSPDUs: a "Live List" and a "Potential List". This allows a participant that has just been attached to a LAN or re-initialized to acquire all the data it needs to prove liveness from by receiving a single KSPDU and including all the tuples in the "Live List" in its own "Potential List". Separation of the two lists avoids the members of the CA keeping alive the memory of a long departed participant.

The Member Identifier for a participant is chosen afresh whenever the Message Number space is exhausted, or when a "collision" is detected, i.e. a participant receives a PDU that is did not transmit with its own MI as the transmitter's MI. Both of these are unlikely events, as the MN space should last for over 10 years even at the transmission limiting rate of 10 KSPDUs per second — far in excess of any reasonable policy for changing the CAK, which creates a new KSP instance with a fresh MI — while the change of an MI collision even in a very large CA of a 100 members is less than 1 in 2<sup>90</sup>. However the mechanisms for change are included to avoid the proof of protocol correctness depending on can't happen events — it is an axiom of sound protocol design that convergence to a known good state from any state should happen within known bounded time given correct protocol execution during that time without regard to prior history and arguments that such and such a bad state is unreachable ("can't happen").

# 2.5. Message ordering

Since the Message Number (MN) increments with each transmission for a participant identified by a given Member Identifier, KSP allows each authorized participant to convey an ordered sequence of messages to other participants attached to the same LAN and possessing the same CAK, while allowing delayed or replayed messages to be discarded.

This allows recipients to readily determine when information conveyed by the protocol should and should not replace information already received, and largely avoids the need to wait for timeouts to age out old information.

#### 2.6. KSP Transmission

KSP transmissions are rate limited and, if a station has received proof of liveness from more than one other station, subject to a small random jitter. Normally transmissions occur at roughly ½ second intervals, but the rate limiter allows a short burst, sufficient for connectivity to be established without any timer delay for a point-to-point CA.

If delay bound support is not required the periodic transmission rate can be reduced to one every 5 seconds.

# 2.7. SAK agreement and calculation

Each KSP participant independently calculates SAKs as a pseudo-random function of the CAK and the 128-bit KCs from all active peers.

The proposed prf is the 128 bit ICV calculated by GMAC using the CAK, a 96 bit Initial Value (IV) of 1, and the sequence of octets obtained by concatenating all the KCs together in the numeric order of the Member Identifiers of the contributing participants, with the greatest first.

A separate Key Identifier (KI) for the key is calculated as the simple exclusive-or of the KCs from active peers. Two KSP participants know, to within a very high probability, that they have agreed on the SAK if they are both advertising the same Key Identifier, but the KI provides no information to an attacker that could not be otherwise learnt from observing KSPDUs. In the absence of knowledge of the CAK, an attacker has no way to calculate the SAK using the KCs or KI. Moreover the attacker does not know the relationship between the SAKs produced by selectively removing KCs from the calculation by blocking some of the KSP communication.

Each participant maintains a record of all the SAKs calculated while it is using a given KC value, together with the highest Packet Number (PN) used as part of the MACsec IV when that SAK is protecting a MACsec frame. A new KC is randomly chosen when the participant is reinitialized and when the PN space for any of the derived SAKs is close to exhaustion. A new KC is also chosen whenever the CAK or Member Identifier is changed.

<sup>&</sup>lt;sup>8</sup> 96 bits in the current specification, though this could be easily increased if that is thought too small.

<sup>&</sup>lt;sup>9</sup> Strictly speaking P knows that some station in possession of the CAK has sent the message with MI<sub>A</sub>.MN<sub>A</sub>. Like all protocols this cannot work if authorized participants don't follow the protocol but send bogus information. The essential point is that an attacker can't use old replayed messages to inject out of date information.

#### 2.8. SAK installation and use

When using KSP each MACsec participant transmits and receives using at most two SAKs at a time, no matter how many members a CA has. Two SAKs are required to ensure continuous connectivity when one changes. Different participants may change to a new key for transmission at different times and can have already protected frames buffered locally or within the bridges that support a virtual LAN.

When the participants in the CA and their KCs have not changed for a while, they will all be transmitting and receiving using the same SAK and will have the spare resource to devote to a new SAK should one be required, as will a participant that has just be initialized or attached to the LAN.

Given the available resources, any in use SAK is advertised in the actor's KSPDU as the Old Key Identifier (OKI) together with the MACsec Association Number (AN) used together with the MACsec SCI to identify the SA used to transmit data frames protected with the SAK, and the Latest Key Identifier (LKI) is used to advertise the KI calculated using the current KCs from the actor and all active peers.

A new SAK corresponding to the current LKI value will be calculated and installed, i.e. submitted to the MACsec entity for any precalculation of tables and configuration of hardware that may be required, when the SAK calculated from the KCs of all active peers differs from that currently in use, and either:

- there is at least one active peer, no potential peers, and there is no previous key being used for receive or transmit; or
- all active peers are advertising the same LKI as calculated by the actor.

At this point the actor assigns the next available AN to the new SAK. Once the key has been installed, the potential MACsec SAs are installed — specifying the receive SCI, AN, and acceptable Packet Numbers (PNs) for each of the active peers — and a KSPDU is sent indicating that the actor is prepared to receive using the key corresponding to the LKI.

When all active peers have indicated their ability to receive using the new SAK it can be used for transmission. Once a new key is used to transmit, KSPDUs are used to indicate that reception is disabled for the prior key (if any) and the key is uninstalled after a short delay sufficient for reception of any frames already transmitted, and for the other members of the CA to start using the new key. The station machine of Figure 4 specifies the life cycle of each SAK.

## 2.9. Data delay protection

Along with each of its key identifiers, the LKI and OKI, each participant advertises lowest acceptable packet numbers (LLPN, OLPN) for each of the keys. Each of these reflects the

lowest PN used within a one second window. Each of the participant's peers uses the time bounds provided by its proof of liveness, through reflection of their MI.MN tuples, together with the LPN values to discard delayed traffic.

Enforcement of delay bounds necessitates transmission of KSPDUs at frequent ( $\frac{1}{2}$  second) intervals, to meet a maximum data delay of two seconds while minimizing the chance of connectivity interruption due to the possibility of lost or excessively delayed KSPDUs. KSP can operate without data delay protection, lessening the receive processing requirements in large CAs. However one of the ways to disrupt overall network stability is to attack the configuration protocols that MACsec is designed to protect by alternately delaying and delivering their PDUs, typically with cycle times in the range 4-30 seconds. Such attacks can cause effects that go beyond the immediate LAN. If data delay protection is not used, other procedures should be used to minimize the opportunity for such an attack.

#### KSPDU format and fields

KSP uses a single packet type and format (illustrated below). KSPDUs are transmit periodically and as needed subject to a leaky bucket rate limiter. The transmitter of the PDU is referred to as the 'actor', and other protocol participants as its 'peers'.

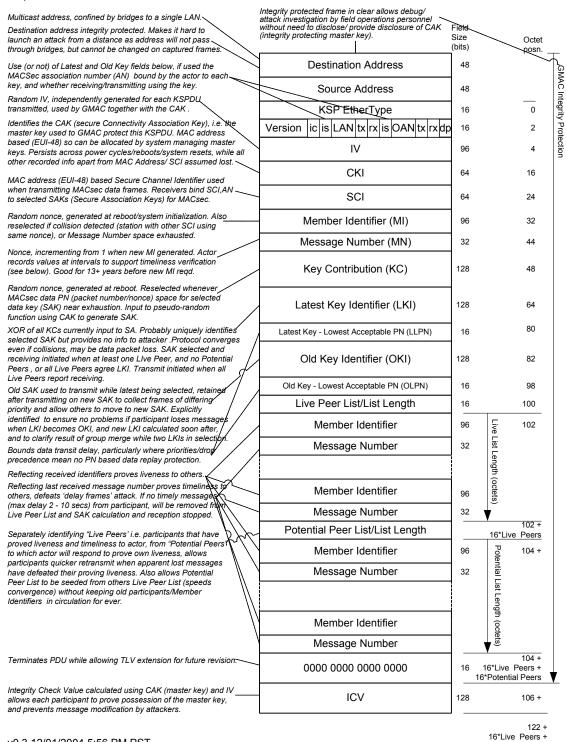


Figure 1 — KSPDU Format and Fields

v0.3 12/01/2004 5:56 PM PST

16\*Potential Peers

# 3. Model of operation

Figure 2 is an object model of part of a KSP participant, including the KSP Entity itself and its relationship to the MACsec Entity (SecY). Figure 3 (tbs) summarizes the notation used, which follows UML 2.0 conventions.

The KSP Entity forms part of the Key Agreement Entity, which in turn attaches to the Uncontrolled Port provided by the SecY. Each KSP Entity can support a number of KSP instances, each with a fixed CAK and corresponding CKI. Each KSP instance maintains its own actor and list of peers.

Throughout the diagram objects with 'const' attributes retain those attributes throughout their Changing those attributes requires destruction and recreation of those objects. Thus changing the actor's key contribution (kc) discards the records of keys to which the kc has contributed. Similarly changing the actor's member identifier results in resetting the message number and choosing a new key contribution. The records of keys generated with the key contribution are not required unless further keys are to be generated with the past contribution, so either of the keys in use can continue to be used until a fresh key with the new key can be brought into service.

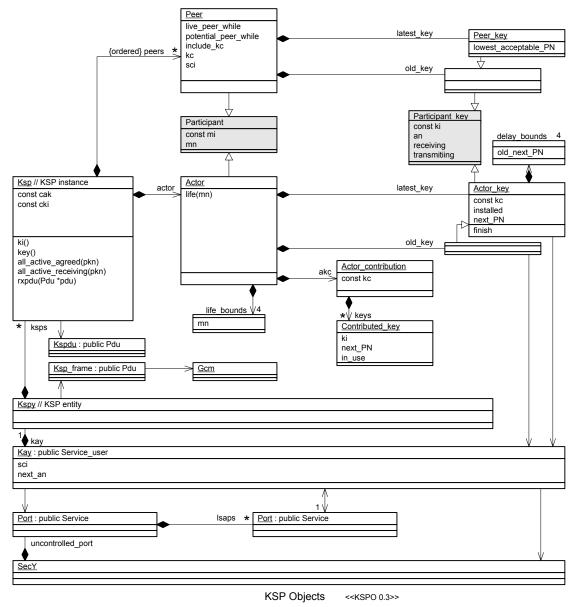


Figure 2 — KSP Object Model

Figure 3 — object diagram notation

This section specifies the operation of the KSP Entity with reference to the object model of Figure 2. The principal functional aspects of operation are first described in relation to state machines implemented by the objects, this description is then followed by a detailed specification of the variables and procedures used by each object. Conformance to the specification requires implementation of externally observable behavior that corresponds to the behavior of the specified objects and their variables and procedures, including procedures whose behavior is specified as corresponding to that of the specified state machines.

#### 3.1. State machines

The following objects implement the following state machines, in addition to procedures that perform simple processing or supply information to other objects:

- Ksp Ksp instance
  - Receive Machine
  - Transmit Machine
  - Actor Creation Machine instantiates and refreshes actor (Actor object) instances
- Actor
  - Key Generation Machine instantiates new keys (Actor\_key object) and instantiates and refreshes the actor's key contribution (Actor\_contribution object)
- Actor key
  - Actor Key Machine

# 3.2. Receive KSPDU processing

The MAC Security Entity (SecY) notionally provides all received frames to the users of its Controlled Port. The Key Agreement Entity (KaY) uses the services of an LLC Entity 19, selecting only those it is interested in as identified by their Ethertypes, including KSP 11 frames. These are submitted to the KSP Entity (Kspy).

The KSP Entity first checks that the destination MAC address is the assigned multicast address. Then it extracts the CKI from the frame to identify the KSP instance (Ksp object) that is the intended recipient and its CAK. GMAC (GCM Integrity Check) is used to validate the frame. If successful the received frame is marked as valid, the addresses and ICV removed, and it is passed to the Ksp's Receive Machine (Figure 4). This counts and discard invalid frames, and processes the remainder as described below.

If the frame's <sup>12</sup> MI and SCI are the same as those of the (receiving) actor, then the frame has, in all probability, been loop backed to the transmitter <sup>13</sup> and is counted and discarded. If just the MI is the same it seems that the unlikely event (1 in 2<sup>90</sup> odd) of a duplicate MI has happened. A count is incremented, the PDU discarded, and the actor's own MI changed by deleting and recreating the Actor object and its dependents This will disrupt connectivity if the KSP instance is controlling the MACsec keys. The most likely cause of duplicate MIs is a broken pseudo-random number generator, so the counted event warrants investigation.

The actor's list of peers is searched for a match with the frame's MI. If the peer is found then its recorded MN is compared with the frame's MN, and misordered or duplicated frames are counted and discarded. The frame's SCI is checked against the recorded SCI recorded. If it has changed the peer record is deleted, and processing proceeds as if the frame were the first received from the peer. A peer not found in the list is added to it. Since key contributions from live peers on the list are used ordered by MI to calculate an SAK it is convenient, though not essential, to keep the list ordered.

The potential life of the peer, i.e. the time the peer record will be kept, (potential\_peer\_while) is updated even though the peer has not yet been checked for liveness. If frames from a past peer are being replayed by an attacker the minimum work should be done for each frame, and maintaining the peer in the list achieves that.

The peer record is updated with the receive MN, so that it can be used to check for misordered or duplicate frames with the same MI.

The frame's live and potential peer list are then scanned for the actor's own MI. If it is found the corresponding MN is compared to the actor's own records (life\_bounds) of the time elapsed since that MN was transmitted, and the time for which the peer record should be considered live (live\_peer\_while) is calculated.

If the peer is live then its key contribution may be newly included or changed, forcing a key recalculation. A live peer may not wish to contribute to a new key, as indicated by the include\_kc flag in the KSPDU: it may have been sent to play out the delay protection for frames currently sent by a participant intent on calculating new keys with a different KSP instance and a more recent SAK.

Each participant indicates whether receivers should apply delay protection to received data. If delay protection is off, the peer is not guaranteed to transmit KSPDUs sufficiently frequently to allow delay bounds to be imposed.

working. The damage done far exceeds its diagnostic potential.

Rev. 0.4 12/12/2004 1:40 PM

 <sup>&</sup>lt;sup>10</sup> In keeping with recent 802.1 practice an LLC Entity is considered to include Ethertype multiplexing/demultiplexing.
 <sup>11</sup> In keeping with standards practice an Ethertype will not be assigned until the sponsor ballot stage is reached.

 <sup>12</sup> Throughout this description the short hand "the frame's MI" is means "the MI used by the participant transmitting the frame".
 13 Active loopback is a curse and can easily stop a network

The receive key information for a live peer is updated, including the keys used (as indicated by the LKI and OKI key identifiers), their associated SAs as identified by their association numbers (AN), and lowest acceptable packet numbers used to enforce delay protection.

The peers included in the live peer list included in a KSPDU sent by a live peer are added to the actor's own list of peers if not already present.

If the current KI is to be recalculated as a result of receiving the KSPDU then the actor's Actor Key Machines for both the latest and old key are executed, as is the Key Generation Machine. C++ code for receive processing follows (Figure 5).

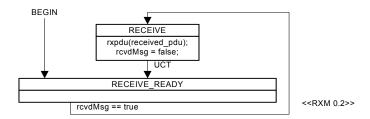


Figure 4 — Receive machine

```
void Ksp::rxpdu(Pdu *received pdu)
   Kspdu rcvd(received pdu);
  if (!rcvd.valid )
                        { rcv_event(Invalid_pdu)
                                                    return; };
  if ((rcvd.sci == sci) && (rcvd.mi == actor.mi))
                         { rcv event(Loopback pdu)
                                                    return; };
   if ( rcvd.mi == actor.mi)
     this.change mi();
                          rcv_event(Duplicate_mi)
                                         // broken psrng?
  };
  Peer *peer = find_peer( rcvd->mi);
  if (peer != 0)
     if (rcvd.mn < peer->mn) { rcv event(Misordered pdu) return; };
     if (rcvd.mn == peer->mn) { rcv_event(Duplicate_pdu) return; };
     if (rcvd.sci != peer->sci) { rcv event(Peer sci changed);
                                  delete peer; peer = 0;
                                                                  };
  if (peer == 0)
     peers.push back(Peer( this, rcvd.mi, rcvd.sci));
     peer = &(peers->last());
  peer->potential peer while = potential peer life;
  peer->mn = rcvd->mn;
  Ticks life = actor->life(rcvd->find me(actor->mi));
  if (life > peer->live peer while) peer->live peer while = life;
  if (peer->live peer while != 0)
     if ((peer->include kc != rcvd->include kc) || (peer->kc != rcvd->kc))
        bool recalculate key = true;
     peer->include kc
                         = rcvd->include kc;
     peer->kc
                         = rcvd->kc;
     peer->delay protect = rcvd->delay protect;
     peer->rx keys(&rcvd);
     add potential peers(*(rcvd->peers)); // from live peer's live list
     if (recalculate key)
        if (latest key != 0) latest key-> actor key sm ();
        key generation sm();
}; };
```

# Figure 5 — KSPDU receive processing

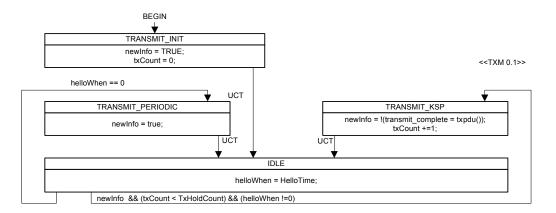


Figure 6 — Transmit state machine

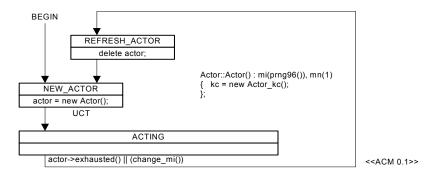


Figure 7 — Actor Creation state machine

Rev.0.4 12/12/04 1:40 PM 11

#### 3.3. Transmitting KSPDUs

Each KSP instance transmits KSPDUs independently of each of the others, subject to its own transmission rate limiter. The transmit machine, implemented by the Ksp object, is specified in Figure 6. Each of the other machines, if it detects a need to transmit new information to other KSP participants, sets the newInfo flag to prompt a transmission. In addition the transmit machine ensures that periodic transmissions take place.

If the number of participants is limited (to 86 or less), information for the actor, live peers, and potential peers is included in a single KSPDU. Otherwise the actor's own information is sent in every PDU, but the live and potential peer lists are filled by proceeding through the Ksp's list of peers, recommencing with the next KSPDU.

# 3.4. Choosing and changing MIs

Each KSP Instance uses a single Member Identifier (MI) at a time. However the value may need to be changed, first to handle the unlikely event of a collision of choices by different participants. Secondly the MI has a limited life, since the MI.MN tuple must never be repeated 14. At the envisaged maximum transmission rate of 10 KSPDUs per second it is conceivable that the MI would have to be changed once every ten years. The 96 bit MI is chosen at random, i.e. such that the distribution of MIs chosen by any set of KSP participants using the same implementation of MI choice is indistinguishable from a random selection.

The MI<sup>15</sup> effectively defines a multipoint connection from the actor to each of its peers, ordering the KSPDUs transmitted. This allows each change of Key Contribution (KC) by the actor to be communicated effectively. When the MI is changed there will be a short period when the actor's peers will have a record of its previous MI and KC, and until this times out a new key value will not be agreed. Note that the actor's KC is within the scope of the Actor object, which is recreated when the MI changes so that the KC will be forced to change at the same time. This avoids the possibility of a single participant contributing the same KC twice, and thus having it cancel out in the KI calculation.

Figure 7 specifies the actor creation state machine implemented by the Ksp object.

#### 3.5. Key Generation

The actor object implements the key generation machine (Figure 8). A new key (SAK) is generated if the actor has active peers, there is currently only one key (i.e. no old key), the key generation machine has not been told to finish (in deference to another KSP instance), the key selected is not already in use and its PN space is not exhausted. The existing Actor\_contribution is deleted and recreated if a new key is wanted but its PN space is exhausted.

The Key Generation machine does not delete the keys it creates. The instance of the actor key machine created with each key does this after the key is no longer used for transmission or reception.

#### 3.6. Key installation and use

Each Actor\_key is created by the Key Generation machine as specified by the C++ code in Figure 9, and implements the actor key machine of Figure 10 and previously described in section 2.8.

<sup>14</sup> At least the chance of repeat with the same CAK must be so rare that no attacker will ever think of looking for one.

<sup>&</sup>lt;sup>15</sup> It might be thought that the MAC address based SCI could serve as a sufficient unique identifier of a system, in combination with the KC itself. However duplication of MAC addresses, both accidental and deliberate, is far more common than it should be and attempting to guess when this is occurring is much more difficult if the protocol lacks the explicit MI. Trying to economize on fields in PDUs is a bad choice. KSP spots duplicate SCIs reliably.

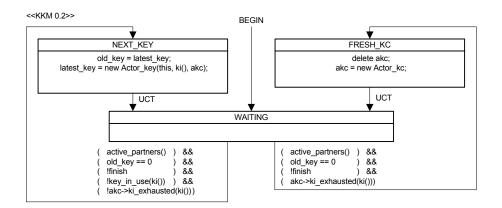


Figure 8 — Key Generation state machine

```
Actor_key::Actor_key(Ksp *p, KI key_id, KC key_contribution) : Participant(key_id), ksp(p),
kc(key_contribution),

receiving = transmitting = finish = false; installed = 0; an = 0;
next_PN = ksp->next_pn_for(key_contribution, key_id);

for (int i = 0; i < ticks_to_record; i++) delay_bounds.push(next_PN);

akm = PENDING_AGREEMENT;
dbm = DELAY_BOUND;</pre>
```

Figure 9 — Actor key creation

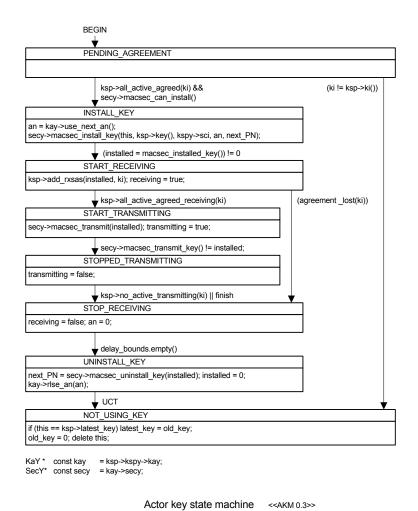


Figure 10 — Actor key machine

Rev.0.4 12/12/04 1:40 PM

# 3.7. Kspy

This subsection, and others like it, will be eventually provided to detail the variables and procedures supported by each of the objects that compose the operational model.

# 4. Examples

This section provides some examples of KSP operation, focusing on the essentials of key agreement, installation, and use. Each message is shown with its three component parts — actor information, live peer list, and potential peer list — separated by the | symbol thus:

Actor | Live list | Potential list

and each MI + MN tuple as X+1, X+2, etc. where X is the MI value.

# 4.1. Two participants

Consider two stations  $S_A$ ,  $S_B$  each with an MI+MN of A+..., B+..., and key contributions of  $KC_A$ ,  $KC_B$ . The KSPDU exchange following initialization of the stations proceeds as follows:

$$S_A \rightarrow A+1$$
,  $KC_A \parallel \rightarrow S_B$ .. (1)

$$S_B \rightarrow B+1$$
,  $KC_B \parallel A+1$   $\rightarrow S_A$ .. (2)

 $S_A$  can now calculate  $SAK_{AB}$  with key identifier  $KI_{AB}$ , since  $S_B$  has proved itself live and  $S_A$  knows of no other potential participants. Assuming that  $S_A$  waits to turn its receiver on to receive from  $S_B$  before transmitting again:

$$S_A \rightarrow A+2$$
,  $KC_A$ ,  $LKI_{AB}.r \mid B+1 \mid \rightarrow S_B..$  (3

S<sub>B</sub> can now receive and transmit using the agreed key, and transmits:

$$S_B \rightarrow B+2$$
,  $KC_B$ ,  $LKI_{AB}.rt \mid A+2 \mid \rightarrow S_A.. (4)$ 

so A can start receiving and transmitting.

Thus in the point-to-point case, in the absence of an attack, KSP's behavior is the same as that of the well-known 4-way handshake.

# 4.2. Another participant joins

Continuing with the prior example, a station  $S_{\text{C}}$  is attached to the LAN or powered up. Assuming, in order to be explicit about the message exchanges, that  $S_{\text{C}}$  is just in time to receive the last message of the previous sequence:

$$S_{B}{\rightarrow}B+2,\ KC_{B,}\ LKI_{AB}.rt\ |\ A+2\ | \\ \hspace{1cm} \rightarrow S_{A},\ S_{C}..\ (4)$$

then  $S_{\text{C}}$  will record both  $S_{\text{A}}$  and  $S_{\text{B}}$  as potential peers and transmit:

$$S_C \rightarrow C+1$$
,  $KC_C \parallel A+2$ ,  $B+2 \rightarrow S_A$ ,  $S_B$ .. (5)

this message will prove  $S_C$ 's liveness to both  $S_A$  and  $S_B$  who will independently move  $SAK_{AB}$  to being their old key, calculate a new key  $SAK_{ABC}$  with  $KI_{ABC}$ , and transmit:

$$S_A {\rightarrow} A + 3, KC_A, LKI_{ABC}, OKI_{AB}.rt|B + 2, C + 1| \\ {\rightarrow} S_B, S_C(6)$$

$$S_B \rightarrow B+3, KC_B, LKI_{ABC}, OKI_{AB}, rt[A+2,C+1] \rightarrow S_A, S_C(7)$$

Neither of these two messages will cause  $S_A$  or  $S_B$  to transmit again (until their periodic transmit timers elapse of course) as they have no new status to report, nor will  $S_C$  transmit until it has received both. Once  $S_C$  receives the messages it will have proof of  $S_A$  and  $S_B$ 's liveness and will have calculated the same LKI as they have, so it will install  $SAK_{ABC}$ , enable reception, and transmit:

$$S_C \rightarrow C+2$$
,  $KC_C$ ,  $LKI_{ABC}$ .  $r \mid A+3$ ,  $B+3 \mid A+3$ ,  $S_B(8)$ 

 $S_{\text{A}}$  and  $S_{\text{B}}$  will then install the key and enable reception, and transmit:

$$S_{A}{\longrightarrow}A+4,\ KC_{A,,}LKI_{ABC}.r,\ OKI_{AB}.rt\mid B+3,C+2\mid \rightarrow S_{B},S_{C}(6)$$

$$S_B \rightarrow B+4$$
,  $KC_B$ ,  $LKI_{ABC}$ .r,  $OKI_{AB}$ .rt |  $A+4$ ,  $C+2$  |  $\rightarrow S_A$ ,  $S_C(7)$ 

whereupon all the participants can transmit. A little later their periodic transmissions will show that they are receiving and transmitting using  $\mathsf{LKI}_\mathsf{ABC}$ , but these at not required to establish the new connectivity.

In general addition to a group requires each participant to send two messages. <sup>16</sup> More messages can be transmitted if some or all of the participants have a significant transmission delay after processing.

# 4.3. Forcing a key change

The members of a CA transmit data independently at their own rate, so it is not known in advance which will come close to exhausting the PN space for an SAK first. Any KSP participant can force a key change by changing its KC. Assuming two participants, that having been contributing  $KC_A$ ,  $KC_B$  for a while, the last periodic messages transmitted prior to the change will be:

$$S_A \rightarrow A+3$$
,  $KC_{A,} LKI_{AB}.rt \mid B+5 \mid \rightarrow S_{B}.. (1)$ 

$$S_B \rightarrow B+6$$
,  $KC_B$  LKI<sub>AB</sub>.rt | A+3 |  $\rightarrow S_A$ .. (2)

(where the numbers '3' and '6' and their successors are used as short hand for what will be much larger numbers — the time between forced key changes is at least 5 minutes for 10 Gb/s Ethernet and likely to be over a month for 100 Mb/s in typical use).

Assuming  $S_A$  needs to change the key first, it generates a new key contribution  $KC_{A2}$ , calculates  $LKI_{A2B}$ , and transmits:

$$S_A \rightarrow A+4$$
,  $KC_{A2}$ ,  $LKI_{A2B}$ ,  $OKI_{AB}$ . $t \mid B+6 \mid AB$ . (3)

On receipt,  $S_{\text{B}}$  calculates the same new SAK and LKI, installs the new key, enables reception, and transmits:

$$S_B \rightarrow B+7$$
,  $KC_B$ ,  $LKI_{A2B}$ .r,  $OKI_{AB}$ .rt |  $A+4$  |  $\rightarrow S_A$ .. (4)

On receipt of this message  $S_{\rm A}$  enables reception, starts transmitting data, and transmits:

$$S_A \rightarrow A+5$$
,  $KC_{A2}$ ,  $LKI_{A2B}$ .rt,  $OKI_{AB}$ .rt |  $B+7$  |  $\rightarrow S_B$ .. (3)

so  $S_{\text{B}}$  can start transmitting data using the new key, completing the change.

In general a key change requires each participant to transmit a single message, plus one message for the initiator of the change

<sup>&</sup>lt;sup>16</sup> My October presentation described key installation and reception enabling criteria that require only a single message from each participant. These have a slightly higher chance of flapping connectivity for the new participants if many join at the same time i.e. within a 100 milliseconds or so. Simulation may show which strategy is to choose. In principle participants can make their choice independently, as a combination is interoperable, but the specification should make the definite choice.

# 4.4. Message crossing

There is nothing particular about the choice of  $S_A$  and  $S_B$  in the two participant startup example above (4.1), so the message exchange described is clearly independent of which station transmits first. It is possible that they transmit at the same time, or at least before either has processed its receive message. It is a good idea in KSP, and a number of protocols, to process any received messages when scheduled before transmitting, but the 'message crossing' can still occur. KSP will still complete promptly, with the worst case of message crossing proceeding as follows:

$S_A \rightarrow A+1$ , $KC_A \parallel$	→S <sub>B</sub> (1)
$S_B \rightarrow B+1$ , $KC_B \parallel$	→S <sub>A</sub> (2)
$S_A \rightarrow A+2$ , $KC_A \parallel B+1$	→S <sub>B</sub> (3)
$S_B \rightarrow B+2$ , $KC_B \parallel A+1$	→S <sub>A</sub> (4)
$S_A \rightarrow A+3$ , $KC_{A,}$ , $LKI_{AB}.r \mid B+2 \mid$	→S <sub>B</sub> (5)
$S_B \rightarrow B+3$ , $KC_B$ , $LKI_{AB}$ . $r \mid A+2 \mid$	→S <sub>A</sub> (6)

At this point both  $S_A$  and  $S_B$  can receive and transmit using  $SAK_{AB}$ , so instead of the required 4 messages a total of 6 have been sent. The transmit state machine introduces a small random (in the weak sense) delay whenever a station has more than one active peer. This reduces the expected number of messages sent for large group CAs.

# 4.5. Multiple key changes

There is a small chance that two participants will decide to revise their key contributions at the same time, though a change by either would result in a new key that would have solved the other's PN space problem. With two participants that have just sent the messages:

$$S_A \rightarrow A+3$$
,  $KC_{A,} LKI_{AB}.rt \mid B+5 \mid$   $\rightarrow S_{B}.. (1)$   
 $S_B \rightarrow B+6$ ,  $KC_{B,} LKI_{AB}.rt \mid A+3 \mid$   $\rightarrow S_{A}.. (2)$ 

and then both decide to change their key contributions, the sequence of messages

contributions, the sequence of messages proceeds as follows.

at which point both  $S_{\text{A}}$  and  $S_{\text{B}}$  will calculate a new key with  $\text{LKI}_{\text{A2B2}}$  and transmit once more, assuming  $S_{\text{A}}$  happens to transmit first:

$$S_A \rightarrow A+5$$
,  $KC_{A2}$ ,  $LKI_{A2B2}$ ,  $OKI_{AB}$ .rt |  $B+7$  |  $\rightarrow S_B$ .. (5) now, from  $S_B$ 's perspective, all active participants have agreed on the same key so it can be installed and reception enabled:

$$S_B \rightarrow B+8$$
,  $KC_{B2}$ ,  $LKI_{A2B2}$ .r,  $OKI_{AB}$ .rt  $\mid A+5 \mid \rightarrow S_A$ .. (6) and on receipt  $S_A$  can do the same, and switch transmission to the new key, transmitting:

$$S_A \rightarrow A+6$$
,  $KC_{A2}$ ,  $LKI_{A2B2}$ .rt,  $OKI_{AB}$ .r |  $B+8$  |  $\rightarrow S_B$ .. (7) allowing  $S_B$  to switch transmission to the new key. Eventually reception using the old key will stop, and it will be uninstalled.

#### 4.6. Participant leaves

Say that  $S_A$ ,  $S_B$ , and  $S_C$  have agreed  $SAK_{ABC}$  based on their key contributions  $KC_A$ ,  $KC_B$ ,  $KC_C$ , and have just transmitted messages:

$$S_A \rightarrow A+3$$
,  $KC_A$ ,  $LKI_{ABC}$ . $t|B+3$ ,  $C+3|$   $\rightarrow S_B$ ,  $S_C(1)$ 

$$S_B \rightarrow B+3$$
,  $KC_B, LKI_{ABC}.rt|A+3, C+3| \rightarrow S_B, S_C(2)$ 

$$S_C \rightarrow C+3$$
,  $KC_C$ ,  $LKI_{ABC}$ . $rt[A+3,B+3]$   $\rightarrow S_B$ ,  $S_C(3)$ 

(where '3' stands for whatever MN  $S_A$ ,  $S_B$ ,  $S_C$ , have individually reached thus far for their MIs) when  $S_C$  is removed from the LAN.  $S_A$  and  $S_B$  will carry on with the same key for a brief while, until one or the other of them times out  $S_C$ . Assuming  $S_A$  does so first, after two further periodic transmissions. It will transmit:

$$S_A \rightarrow A+6$$
,  $KC_A$ ,  $LKI_{AB}$ ,  $OKI_{ABC}$ . $t|B+5| \rightarrow S_B$ .. (4)

Though S<sub>B</sub> might send

$$S_B \rightarrow B+6$$
,  $KC_B$ ,  $LKI_{ABC}$ . $rt|A+6$ ,  $C+3|$   $\rightarrow S_A$ .. (5)

at its next transmission, but it will also eventually time out  $S_{\mathbb{C}}$ , and will then send:

$$S_B \rightarrow B+7$$
,  $KC_B$ ,  $LKI_{AB}.r$ ,  $OKI_{ABC}.rt|B+5| \rightarrow S_A..$  (6)

since  $S_A$  has already agreed  $LKI_{AB}$ . On receipt  $S_A$  can install  $SAK_{AB}$ , enable reception, start transmitting data using the key, and transmit:

$$S_A \rightarrow A+7$$
,  $KC_A$ ,  $LKI_{AB}.rt$ ,  $OKI_{ABC}.r|B+7| \rightarrow S_B..$  (7) which allows  $S_B$  to start transmitting using the

which allows  $S_{\text{B}}$  to start transmitting using the new key.

The worst case of a new participant attempting to join a CA is when a previous participant has just left, since the existing participants will attempt to include the departed station for a while, but the newcomer cannot.

# 4.7. Agreement under replay attack

Consider the two participant startup example above (4.1). Assume that an attacker has eavesdropped on an earlier use of the LAN between  $S_{\rm A}$  and  $S_{\rm B}$ , and acquired one or messages from  $S_{\rm A}$  when it was using the Member Identifier R with the present CAK — so the message will pass the GMAC integrity check. In some scenarios it may be very easy for the attacker to insert his equipment in the link between the two stations, fiber connections through a common patch panel in a collocation facility being one possible example. The attacker might wait until  $S_{\rm A}$  transmits its first message:

$$S_A \rightarrow A+1$$
,  $KC_A \parallel \rightarrow S_B$ .. (1)

and then inject the replayed message, delivering it just to  $S_{\text{B}}$ .

$$\rightarrow$$
R+3, KC<sub>R</sub>, LKI<sub>QR</sub>.rt|Q+7|  $\rightarrow$ S<sub>B</sub>.. (1a)

Now  $S_B$  receives and processes both messages, recording both A and R (but not Q) as potential peers and transmits:

$$S_B \rightarrow B+1$$
,  $KC_B \parallel A+1$ ,  $R+3 \rightarrow S_A$ .. (2)

this proves to  $S_A$  that  $S_B$  is live, or to be more exact it proves to the participant identified by A that a participant identified by B is live.  $S_A$  does

not record R as a potential peer, since it is not in  $S_R$ 's live list and transmits:

$$S_{A}{\rightarrow}A+2,\ KC_{A},\ LKI_{AB}.r\ |\ B+1\ | \\ \hspace*{4cm} \rightarrow S_{B}..\ (3)$$

having calculated SAK<sub>AB</sub> using the key contributions of all active peers (i.e. itself and S<sub>B</sub>). On receipt S<sub>B</sub> finds that its calculation of the LKI agrees with that of all active peers, and therefore installs the key, enabling both reception and transmission, and transmits:

$$S_B \rightarrow B+2$$
,  $KC_B$ ,  $LKI_{AB}.rt \mid A+2 \mid R+3 \rightarrow S_A.. (4)$  enabling  $S_A$  to start transmission.

This particular replay attack failed to increase the number of messages or time required for the true participants to start communicating.

# 4.8. Another replay attack

The attacker of the previous example tries again, this time sending the replayed message (1a) to both  $S_A$  and  $S_B$ .

$$\rightarrow$$
R+3, KC<sub>R</sub>, LKI<sub>QR</sub>.rt|Q+7|  $\rightarrow$ S<sub>B</sub>.. (1a)

Assuming that  $S_A$  processes this message before  $S_B$  sends, the message sequence proceeds as follows.

After receipt of this last KSPDU  $S_B$  can start transmitting. The sequence of messages has been extended by one because of the attack. additional replayed messages do not slow convergence on the key any more.

# 5. Goals and requirements<sup>17</sup>

KSP and the assumptions made about its placement within the overall key hierarchy for a network, attempt the following <sup>18</sup>:

- Maximize the chance that the required full, i.e. symmetric and transitive, connectivity is provided between stations on the LAN.
- Provide secure connectivity within a few seconds of the underlying LAN service becoming available.
- Function correctly in an environment where stations are powered on and off at any time, and where an attacker may control power.
- Allow any subset of stations to be powered off and on again without disrupting the connectivity<sup>19</sup> between the remainder of the stations.
- Support both point-to-point and multipoint connectivity without preselection of one or the other.
- Ensure delay bounds for MACsec data traffic.
- Operate without requiring pairwise communication between all stations.
- 8. Allow connectivity to be re-established after power-up without requiring network connectivity to an authentication server.
- 9. Protects against attacks that attempt to exhaust resources by requiring difficult cryptographic calculations.
- 10. Minimize the number of SAKs that each station needs to support at any one time, in practice limiting these to two.
- 11. Operate without the use of computationally expensive public key cryptography techniques.
- 12. Not disclose the data keys (SAKs)

# 5.1. Non-goals

 Guard against or compensate for the use of weak keys<sup>20</sup>.

# 6. Target environment

KSP is designed to support fixed infrastructure connectivity requirements for enterprises and users of the P802.1ad Provider Bridge draft standard. In particular both the MEF's E-LINE (point-to-point) and E-LAN (multipoint-to-multipoint) services are supported. KSP is designed to work well for cases of point to point and small group connectivity, and the devices connected are typically fixed and stable in deployment. Over 90% of the CAs deployed are expected to be point-to-point, with the average group CA comprising 5 members, with very few groups of more than 30 members.

<sup>&</sup>lt;sup>17</sup> Goals are those things that one would like to do and can do, the other things are non-goals. Requirements (in standards development) are things the other guy can't do.

<sup>&</sup>lt;sup>18</sup> Amongst numerous other goals.

<sup>&</sup>lt;sup>19</sup> It is not even necessary to change SAKs if each station has a real time clock of even modest accuracy.

<sup>&</sup>lt;sup>20</sup> Possession of even a single KSP message allows an attacker to attempt an offline brute force attack. The KSP message is integrity protected so the attacker knows with reasonable certainty when the key has been guessed. Possession of a second KSP message confirms the key to a high probability. For this reason KSP is not used with easily guessable password based CAKs.

**MACsec Summary** 

This section provides a brief overview of MACsec.

#### 6.1. What MACSec does

MACsec secures a LAN. In many cases this means a physical point-to-point link. In others a number of LAN equivalents may be realized by multiplexing over a physically shared media. In another a virtual LAN may be provided at many customer sites by a provider bridged network. In all these cases the service provided by MACsec is that used by bridges and end stations. Securing a LAN is different from securing individual connections amongst stations connected to that LAN<sup>21</sup>. All that MACsec guarantees is that integrity and confidentiality will be preserved amongst the set of stations authorized to connect to the LAN.

An important goal of MACsec is not to change the way that bridges and routers work, while enabling them to apply policies to the data that they forward. This means that MACsec itself should not interfere with the normal connectivity provided by a LAN to authorized stations.

# 6.2. Connectivity Associations

The authorized stations that are attached to a common LAN compose a MACsec secure connectivity association (CA), and prove their mutual authentication by exchanging messages that are integrity protected with a common master key, the CA Key (CAK).

The CAK may configured in each station out-of-band, using a local command line interface for example. Alternatively the CAK may be the direct or indirect result of executing a key agreement, key exchange, or authentication and authorization protocol. If the CA is point-to-point (i.e. has only 2 members), the CAK may be the pair-wise master key (PMK) generated by EAP with one of the members as the EAP peer and the other as the authenticator. If the CA comprises three or more systems with a full or partial mesh of PMKs, a CAK can be assigned and distributed to each of the members using a trivial spanning tree protocol.

Since MACsec secures full (i.e. symmetric and transitive) connectivity between the members of a CA using symmetric key cryptography<sup>23</sup>, all the members of the CA possess all the secure association keys (SAKs) used to support the CA. So the requirement for transitive connectivity ends by implying transitive trust

within the CA – if A trusts B and B trusts C, then A necessarily trusts C. This transitive trust is captured by the single CAK. An attempt to enforce partial connectivity to match a partial mesh of master keys would cause client protocols to behave oddly, if not incorrectly. Equally the direct use of a mesh of keys opens up the prospect of complex accidental failures.

#### 6.3. Secure Channels

In order to provide unique cryptographic nonces and replay protection, the data traffic from each transmitter in an CA is identified as belonging to a separate secure channel (SC). Each SC is by a succession of secure supported associations (SAs). One SA is replaced by another with a different secure association key (SAK) when the packet number (PN) space for an SA is close to exhaustion, or when the CAK is changed. SAKs may be unique to an SC, or shared amongst some or all SCs in the CA. KSP shares SAKs so that each participant in a CA only has to be able to receive and transmit using the same number of cryptographic keys as required for a point-to-point CA.

# 6.4. Changing Keys

KSP allows both SAKs and CAKs to be changed without disrupting the connectivity between stations, although one reason for changing a CAK is to create a new CA that excludes members of a prior CA.

While addressing the requirements of multipoint CAs, KSP is simple enough to be used unchanged if the CA is only point-to-point. This maximizes interoperability and helps considerably in those cases where a CA is initially believed to be point-to-point but turns out to be multipoint. KSP has to work well in an environment where stations are being powered up and down and different systems take more or less time to become functional after power up.

<sup>21</sup> If this is what is wanted from MACsec, then separately secured LANs need to be provided and interconnected with a trusted bridge or router.

 $<sup>^{22}</sup>$  The policies should be based on the authorization accorded to the stations connected to each LAN

<sup>&</sup>lt;sup>23</sup> For the picky it also has to be noted that MACsec does not use more than one key to integrity protect a frame, and that each frame handed to MACsec by its user is only sent once.