# DVJ Perspective on: Timing and synchronization for time-sensitive applications in bridges local area networks

**Draft 0.238** 

**Contributors:** 

See page xx.

**Abstract:** This working paper provides background and introduces possible higher level concepts for the development of Audio/Video bridges (AVB).

Keywords: audio, visual, bridge, Ethernet, time-sensitive

**IEEE Standards** documents are developed within the IEEE Societies and the Standards Coordinating Committees of the IEEE Standards Association (IEEE-SA) Standards Board. The IEEE develops its standards through a consensus development process, approved by the American National Standards Institute, which brings together volunteers representing varied viewpoints and interests to achieve the final product. Volunteers are not necessarily members of the Institute and serve without compensation. While the IEEE administers the process and establishes rules to promote fairness in the consensus development process, the IEEE does not independently evaluate, test, or verify the accuracy of any of the information contained in its standards.

Use of an IEEE Standard is wholly voluntary. The IEEE disclaims liability for any personal injury, property or other damage, of any nature whatsoever, whether special, indirect, consequential, or compensatory, directly or indirectly resulting from the publication, use of, or reliance upon this, or any other IEEE Standard document.

The IEEE does not warrant or represent the accuracy or content of the material contained herein, and expressly disclaims any express or implied warranty, including any implied warranty of merchantability or fitness for a specific purpose, or that the use of the material contained herein is free from patent infringement. IEEE Standards documents are supplied "AS IS."

The existence of an IEEE Standard does not imply that there are no other ways to produce, test, measure, purchase, market, or provide other goods and services related to the scope of the IEEE Standard. Furthermore, the viewpoint expressed at the time a standard is approved and issued is subject to change brought about through developments in the state of the art and comments received from users of the standard. Every IEEE Standard is subjected to review at least every five years for revision or reaffirmation. When a document is more than five years old and has not been reaffirmed, it is reasonable to conclude that its contents, although still of some value, do not wholly reflect the present state of the art. Users are cautioned to check to determine that they have the latest edition of any IEEE Standard.

In publishing and making this document available, the IEEE is not suggesting or rendering professional or other services for, or on behalf of, any person or entity. Nor is the IEEE undertaking to perform any duty owed by any other person or entity to another. Any person utilizing this, and any other IEEE Standards document, should rely upon the advice of a competent professional in determining the exercise of reasonable care in any given circumstances.

Interpretations: Occasionally questions may arise regarding the meaning of portions of standards as they relate to specific applications. When the need for interpretations is brought to the attention of IEEE, the Institute will initiate action to prepare appropriate responses. Since IEEE Standards represent a consensus of concerned interests, it is important to ensure that any interpretation has also received the concurrence of a balance of interests. For this reason, IEEE and the members of its societies and Standards Coordinating Committees are not able to provide an instant response to interpretation requests except in those cases where the matter has previously received formal consideration.

Comments for revision of IEEE Standards are welcome from any interested party, regardless of membership affiliation with IEEE. Suggestions for changes in documents should be in the form of a proposed change of text, together with appropriate supporting comments. Comments on standards and requests for interpretations should be addressed to:

Secretary, IEEE-SA Standards Board 445 Hoes Lane P.O. Box 1331 Piscataway, NJ 08855-1331 USA.

Note: Attention is called to the possibility that implementation of this standard may require use of subject matter covered by patent rights. By publication of this standard, no position is taken with respect to the existence or validity of any patent rights in connection therewith. The IEEE shall not be responsible for identifying patents for which a license may be required by an IEEE standard or for conducting inquiries into the legal validity or scope of those patents that are brought to its attention.

Authorization to photocopy portions of any individual standard for internal or personal use is granted by the Institute of Electrical and Electronics Engineers, Inc., provided that the appropriate fee is paid to Copyright Clearance Center. To arrange for payment of licensing fee, please contact Copyright Clearance Center, Customer Service, 222 Rosewood Drive, Danvers, MA 01923 USA; (978) 750-8400. Permission to photocopy portions of any individual standard for educational classroom use can also be obtained through the Copyright Clearance Center.

### **Editors' Foreword**

Comments on this draft are encouraged. PLEASE NOTE: All issues related to IEEE standards presentation style, formatting, spelling, etc. should be addressed, as their presence can often obfuscate relevant technical details.

By fixing these errors in early drafts, readers can devote their valuable time and energy to comments that materially affect either the technical content of the document or the clarity of that technical content. Comments should not simply state what is wrong, but also what might be done to fix the problem.

Information on 802.1 activities, working papers, and email distribution lists etc. can be found on the 802.1 Website:

http://ieee802.org/1/

Use of the email distribution list is not presently restricted to 802.1 members, and the working group has had a policy of considering ballot comments from all who are interested and willing to contribute to the development of the draft. Individuals not attending meetings have helped to identify sources of misunderstanding and ambiguity in past projects. Non-members are advised that the email lists exist primarily to allow the members of the working group to develop standards, and are not a general forum.

Comments on this document may be sent to the 802.1 email reflector, to the editors, or to the Chairs of the 802.1 Working Group and Interworking Task Group.

This draft was prepared by:

David V James JGG 3180 South Court Palo Alto, CA 94306 +1.650.494.0926 (Tel) +1.650.954.6906 (Mobile) Email: dvj@alum.mit.edu

Chairs of the 802.1 Working Group and Audio/Video Bridging Task Group:.

Michael Johas Teener Tony Jeffree Chair, 802.1 Audio/Video Bridging Task Group Chair, 802.1 Working Group **Broadcom Corporation** 11A Poplar Grove Sale 3151 Zanker Road Cheshire San Jose, CA 95134-1933 M33 3AX **USA** UK +1 408 922 7542 (Tel) +44 161 973 4278 (Tel) +1 831 247 9666 (Mobile) +44 161 973 6534 (Fax) Email:mikejt@broadcom.com Email: tony@jeffree.co.uk

# 

### Introduction to IEEE Std 802.1AS™

(This introduction is not part of P802.1AS, IEEE Standard for Local and metropolitan area networks— Timing and synchronization for time-sensitive applications in bridged local area networks.)

This standard specifies the protocol and procedures used to ensure that the synchronization requirements are met for time sensitive applications, such as audio and video, across bridged and virtual bridged local area networks consisting of LAN media where the transmission delays are fixed and symmetrical; for example, IEEE 802.3 full duplex links. This includes the maintenance of synchronized time during normal operation and following addition, removal, or failure of network components and network reconfiguration. The design is based on concepts developed within the IEEE Std 1588, and is applicable in the context of IEEE Std 802.1D and IEEE Std 802.1Q.

Synchronization to an externally provided timing signal (e.g., a recognized timing standard such as UTC or TAI) is not part of this standard but is not precluded.

### Version history

Version	Date	Edits by	Comments	
0.082	2005Apr28	DVJ	Updates based on 2005Apr27 meeting discussions	
0.085	2005May11	DVJ	- Updated list-of-contributors, page numbering, editorial fixes.	
0.088	2005Jun03	DVJ	- Application latency scenarios clarified.	
0.090	2005Jun06	DVJ	- Misc. editorials in bursting and bunching annex.	
0.092	2005Jun10	DVJ	- Extensive cleanup of Clause 5 subscription protocols.	
0.121	2005Jun24	DVJ	- Extensive cleanup of clock-synchronization protocols.	
0.127	2005Jul04	DVJ	- Pacing descriptions greatly enhanced.	
0.200	2007Jan23	DVJ	Removal of non time-sync related information, initial layering proposal.	
0.207	2007Feb01	DVJ	Updates based on feedback from Monterey 802.1 meeting.  – Common entity terminology; Ethernet type code expandability.	
0.216	2007Feb17	DVJ	Updates based on feedback from Chuck Harrison:  - linkDelay based only on syntonization to one's neighbor.  - Time adjustments based on observed grandMaster rate differences.	
0.224	2007Mar03	DVJ	Updates for whiplash free PLL cascading.	
0.230	2007Mar05	DVJ	Major changes:  - simplified back-interpolation  - first interation on an Ethernet-PON interface  - client-level clock-master and clock-slave interfaces defined	
_	TBD	_	_	

Formats

In many cases, readers may elect to provide contributions in the form of exact text replacements and/or additions. To simplify document maintenance, contributors are requested to use the standard formats and provide checklist reviews before submission. Relevant URLs are listed below:

General: http://grouper.ieee.org/groups/msc/WordProcessors.html
Templates: http://grouper.ieee.org/groups/msc/TemplateTools/FrameMaker/

Checklist: http://grouper.ieee.org/groups/msc/TemplateTools/Checks2004Oct18.pdf

### **TBDs**

Further definitions are needed in the following areas:

- a) Should low-rate leapSeconds occupy space in timeSync frames, if this information rarely changes?
- b) What other (than leapSeconds) low-rate information should be transferred between stations?
- c) When the grand-master changes, how should the new grand-master affect change:
  - 1) Transition immediately to the rate of its reference clock.
  - 2) Transition slowly (perhaps 1ppm/s) between previous and reference clock rates.

## **Contents**

List of	figures	8
List of	tables	10
1. O	verview	11
1.	1 Scope	11
	2 Purpose	
	3 Introduction	
2. Re	eferences	13
3. Te	erms, definitions, and notation	14
3	1 Conformance levels	1.4
	2 Terms and definitions	
	3 State machines	
	4 Arithmetic and logical operators	
	5 Numerical representation	
	6 Field notations	
	7 Bit numbering and ordering	
	8 Byte sequential formats	
	9 Ordering of multibyte fields	
	Ordering of inditibyte fields	
	1 Informative notes	
	2 Conventions for C code used in state machines	
4. Al	bbreviations and acronyms	23
5. A	rchitecture overview	24
5	1. Application scanging	24
	1 Application scenarios	
	2 Design methodology	
	4 Synchronized-time distribution	
	5 Distinctions from IEEE Std 1588	
6. Fr	ame-relay abstractions	31
6.	1 Overview	31
	2 MAC-relay interface model	
	3 timedSync frames	
	4 TimeSyncRxClock state machine	
	5 TimeSyncTxSlave state machine	
J.,		
7. Di	uplex-link state machines	41
	1	
7.	1 Overview	41
	2 timeSyncDuplex frame format	
	3 TimeSyncRxDuplex state machine	
	4 TimeSyncTxDuplex state machine	

8.	Wireless state machines	54
	8.1 Overview	
	8.3 Service interface overview	
	8.4 TimeSyncRxRadio state machine	56
	8.5 TimeSyncTxRadio state machine	58
9.	Ethernet-PON state machines	62
	9.1 Overview	
	9.2 timeSyncPon frame format	
	9.3 TimeSyncRxPon state machine	
	9.4 TimeSyncTxPon state machine	65
An	nex A (informative) Bibliography	69
An	nex B (informative) Time-scale conversions	70
An	nex C (informative) Bridging to IEEE Std 1394	71
	C.1 Hybrid network topologies	71
An	nex D (informative) Review of possible alternatives	73
	D.1 Clock-synchronization alternatives	73
An	nex E (informative) Time-of-day format considerations	75
	E.1 Possible time-of-day formats	75
An	nex F (informative) C-code illustrations	77

# List of figures

2	<b>.</b>	
3	Figure 1.1—Topology and connectivity	12
4 5	Figure 3.1—Bit numbering and ordering	19
<i>5</i>	Figure 3.2—Byte sequential field format illustrations	20
7	Figure 3.3—Multibyte field illustrations	20
8	Figure 3.4—Illustration of fairness-frame structure	21
9	Figure 3.5—MAC address format	21
10 11	Figure 3.6—48-bit MAC address format	22
12	Figure 5.1—Garage jam session	24
13	Figure 5.2—Possible looping topology	25
14	Figure 5.3—Timing information flows	26
15 16	Figure 5.4—Grand-master precedence flows	27
17	Figure 5.5—Grand-master selector	27
18	Figure 5.6—Hierarchical flows	28
19	Figure 5.7—Cascaded PLL designs	29
20 21	Figure 6.1—MAC-relay interface model	31
22	Figure 6.2—MAC-relay frame components	31
23	Figure 6.3—timedSync frame format	
24	Figure 6.4—Global-time subfield format	
25 26	Figure 6.5—precedence subfields	33
27	Figure 6.6—clockID format	34
28	Figure 6.7—Global-time subfield format	34
29	Figure 6.8—errorTime format	35
30 31	Figure 6.9—localTime format	35
32	Figure 6.10—Clock-master interface model	36
33	Figure 6.11—Clock-slave interface model	38
34	Figure 7.1—Duplex-link interface model	41
35 36	Figure 7.2—Contents of rxSync/txSync indications	41
37	Figure 7.4—Timer snapshot locations	42
38	Figure 7.3—Rate-adjustment effects	42
39	Figure 7.5—timeSyncDuplex frame format	45
40 41	Figure 8.1—Radio interface model	54
42	Figure 8.2—Formats of wireless-dependent times	54
43	Figure 8.3—802.11v time-synchronization interfaces	55
44	Figure 9.1—Ethernet-PON interface model	62
45 46	Figure 9.2—Format of PON-dependent times	62
47	Figure 9.3—timeSyncPon frame format	63
48	Figure 9.4—tickTime format	63
49	Figure C.1—IEEE 1394 leaf domains	71
50 51	Figure C.2—IEEE 802.3 leaf domains	
52	Figure C.3—Time-of-day format conversions	
53	Figure C.4—Grand-master precedence mapping	
54	1 11 0	

2	
3	
4	
-	
5	
6	
7	
8	
9	
-	
	0
1	1
1	2
1	3
1	4
1	5
1	6 7
1	7
1	0
	8
	9
2	0
2	
2	2
_	2
2	3
2	4
2	5
2	6
2	7
2	/
2	8
2	9
3	0
3	
3	2
3	3
3	4
2	5
3	6 7
3	7
3	8
	9
	0
4	
4	2
4	3
4	
4	
4	
4	7
4	
	9
5	0
5	1
5	2
5	2
٦,	٦.

Figure 5.1—Global-time subfield format	75
Figure E.2—IEEE 1394 timer format	75
Figure E.3—IEEE 1588 timer format	76
Figure E.4—EPON timer format	76

### 

## 

### 

### 

### 

### 

### 

### 

### 

### 

### List of tables

Table 3.1—State table notation example	16
Table 3.2—Special symbols and operators	17
Table 3.3—Names of fields and sub-fields	18
Table 3.4—wrap field values	19
Table 6.1—TimeSyncRxClock state machine table	37
Table 6.2—TimeSyncTxClock state table	40
Table 7.1—Clock-synchronization intervals	46
Table 7.2—TimeSyncRxDuplex state machine table	49
Table 7.3—TimeSyncTxDuplex state machine table	52
Table 8.1—TimeSyncRxRadio state machine table	57
Table 8.2—TimeSyncTxRadio state table	
Table 9.1—TimeSyncRxPon state machine table	65
Table 9.2—TimeSyncTxPon state machine table	67
Table B.1—Time-scale conversions	70
Table D.1—Protocol comparison	73

# DVJ Perspective on: Timing and synchronization for time-sensitive applications in bridges local area networks

### 1. Overview

### 1.1 Scope

This draft specifies the protocol and procedures used to ensure that the synchronization requirements are met for time sensitive applications, such as audio and video, across bridged and virtual bridged local area networks consisting of LAN media where the transmission delays are fixed and symmetrical; for example, IEEE 802.3 full duplex links. This includes the maintenance of synchronized time during normal operation and following addition, removal, or failure of network components and network reconfiguration. It specifies the use of IEEE 1588 specifications where applicable in the context of IEEE Std 802.1D and IEEE Std 802.1Q. Synchronization to an externally provided timing signal (e.g., a recognized timing standard such as UTC or TAI) is not part of this standard but is not precluded.

### 1.2 Purpose

This draft enables stations attached to bridged LANs to meet the respective jitter, wander, and time synchronization requirements for time-sensitive applications. This includes applications that involve multiple streams delivered to multiple endpoints. To facilitate the widespread use of bridged LANs for these applications, synchronization information is one of the components needed at each network element where time-sensitive application data are mapped or demapped or a time sensitive function is performed. This standard leverages the work of the IEEE 1588 WG by developing the additional specifications needed to address these requirements.

### 1.3 Introduction

### 1.3.1 Background

Ethernet has successfully propagated from the data center to the home, becoming the wired home computer interconnect of choice. However, insufficient support of real-time services has limited Ethernet's success as a consumer audio-video interconnects, where IEEE Std 1394 Serial Bus and Universal Serial Bus (USB) have dominated the marketplace. Success in this arena requires solutions to multiple topics:

- a) Discovery. A controller discovers the proper devices and related streamID/bandwidth parameters to allow the listener to subscribe to the desired talker-sourced stream.
- Subscription. The controller commands the listener to establish a path from the talker.
   Subscription may pass or fail, based on availability of routing-table and link-bandwidth resources.
- Synchronization. The distributed clocks in talkers and listeners are accurately synchronized.
   Synchronized clocks avoid cycle slips and playback-phase distortions.
- d) Pacing. The transmitted classA traffic is paced to avoid other classA traffic disruptions.

 This draft covers the "Synchronization" component, assuming solutions for the other topics will be developed within other drafts or forums.

### 1.3.2 Interoperability

AVB time synchronization interoperates with existing Ethernet, but the scope of time-synchronization is limited to the AVB cloud, as illustrated in Figure 1.1; less-precise time-synchronization services are available everywhere else. The scope of the AVB cloud is limited by a non-AVB capable bridge or a half-duplex link, neither of which can support AVB services.

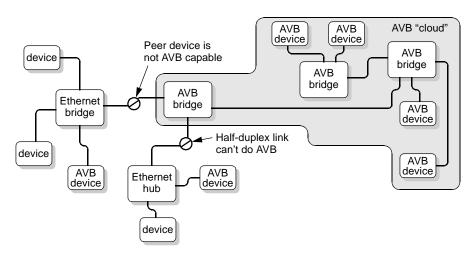


Figure 1.1—Topology and connectivity

Separation of AVB devices is driven by the requirements of AVB bridges to support subscription (bandwidth allocation) and pacing of time-sensitive transmissions, as well as time-of-day clock-synchronization.

### 1.3.3 Document structure

The clauses and annexes of this working paper are listed below.

- Clause 1: Overview
- Clause 2: References
- Clause 3: Terms, definitions, and notation
- Clause 4: Abbreviations and acronyms
- Clause 5: Architecture overview
- Clause 7: Duplex-link state machines
- Annex A: Bibliography
- Annex C: Bridging to IEEE Std 1394
- Annex D: Review of possible alternatives
- Annex E: Time-of-day format considerations
- Annex F: C-code illustrations

2. References

The following documents contain provisions that, through reference in this working paper, constitute provisions of this working paper. All the standards listed are normative references. Informative references are given in Annex A. At the time of publication, the editions indicated were valid. All standards are subject to revision, and parties to agreements based on this working paper are encouraged to investigate the possibility of applying the most recent editions of the standards indicated below.

ANSI/ISO 9899-1990, Programming Language-C. 1,2

IEEE Std 802.1D-2004, IEEE Standard for Local and Metropolitan Area Networks: Media Access Control (MAC) Bridges.

<sup>&</sup>lt;sup>1</sup>Replaces ANSI X3.159-1989

<sup>&</sup>lt;sup>2</sup>ISO documents are available from ISO Central Secretariat, 1 Rue de Varembe, Case Postale 56, CH-1211, Geneve 20, Switzerland/Suisse; and from the Sales Department, American National Standards Institute, 11 West 42 Street, 13th Floor, New York, NY 10036-8002, USA

### 3. Terms, definitions, and notation

### 3.1 Conformance levels

Several key words are used to differentiate between different levels of requirements and options, as described in this subclause.

- **3.1.1 may**: Indicates a course of action permissible within the limits of the standard with no implied preference ("may" means "is permitted to").
- **3.1.2 shall**: Indicates mandatory requirements to be strictly followed in order to conform to the standard and from which no deviation is permitted ("shall" means "is required to").
- **3.1.3 should**: An indication that among several possibilities, one is recommended as particularly suitable, without mentioning or excluding others; or that a certain course of action is preferred but not necessarily required; or that (in the negative form) a certain course of action is deprecated but not prohibited ("should" means "is recommended to").

### 3.2 Terms and definitions

For the purposes of this working paper, the following terms and definitions apply. The Authoritative Dictionary of IEEE Standards Terms [B2] should be referenced for terms not defined in the clause.

- **3.2.1 bridge:** A functional unit interconnecting two or more networks at the data link layer of the OSI reference model.
- **3.2.2 clock master:** A bridge or end station that provides the link clock reference.
- **3.2.3 clock slave:** A bridge or end station that tracks the link clock reference provided by the clock master.
- **3.2.4 cyclic redundancy check (CRC):** A specific type of frame check sequence computed using a generator polynomial.
- **3.2.5 grand clock master:** The clock master selected to provide the network time reference.
- **3.2.6 link:** A unidirectional channel connecting adjacent stations (half of a span).
- **3.2.7 listener:** A sink of a stream, such as a television or acoustic speaker.
- **3.2.8 local area network (LAN):** A communications network designed for a small geographic area, typically not exceeding a few kilometers in extent, and characterized by moderate to high data transmission rates, low delay, and low bit error rates.
- **3.2.9 MAC client:** The layer entity that invokes the MAC service interface.
- **3.2.10 medium** (plural: **media**): The material on which information signals are carried; e.g., optical fiber, coaxial cable, and twisted-wire pairs.
- **3.2.11 medium access control (MAC) sublayer:** The portion of the data link layer that controls and mediates the access to the network medium. In this working paper, the MAC sublayer comprises the MAC datapath sublayer and the MAC control sublayer.

- **3.2.12 network:** A set of communicating stations and the media and equipment providing connectivity among the stations.
- **3.2.13 plug-and-play:** The requirement that a station perform classA transfers without operator intervention (except for any intervention needed for connection to the cable).
- **3.2.14 protocol implementation conformance statement (PICS):** A statement of which capabilities and options have been implemented for a given Open Systems Interconnection (OSI) protocol.
- **3.2.15 span:** A bidirectional channel connecting adjacent stations (two links).
- **3.2.16 station:** A device attached to a network for the purpose of transmitting and receiving information on that network.
- **3.2.17 topology:** The arrangement of links and stations forming a network, together with information on station attributes.
- **3.2.18 transmit (transmission):** The action of a station placing a frame on the medium.
- **3.2.19 unicast:** The act of sending a frame addressed to a single station.

### 3.3 State machines

### 3.3.1 State machine behavior

The operation of a protocol can be described by subdividing the protocol into a number of interrelated functions. The operation of the functions can be described by state machines. Each state machine represents the domain of a function and consists of a group of connected, mutually exclusive states. Only one state of a function is active at any given time. A transition from one state to another is assumed to take place in zero time (i.e., no time period is associated with the execution of a state), based on some condition of the inputs to the state machine.

The state machines contain the authoritative statement of the functions they depict. When apparent conflicts between descriptive text and state machines arise, the order of precedence shall be formal state tables first, followed by the descriptive text, over any explanatory figures. This does not override, however, any explicit description in the text that has no parallel in the state tables.

The models presented by state machines are intended as the primary specifications of the functions to be provided. It is important to distinguish, however, between a model and a real implementation. The models are optimized for simplicity and clarity of presentation, while any realistic implementation might place heavier emphasis on efficiency and suitability to a particular implementation technology. It is the functional behavior of any unit that has to match the standard, not its internal structure. The internal details of the model are useful only to the extent that they specify the external behavior clearly and precisely.

### 3.3.2 State table notation

NOTE—The following state machine notation was used within 802.17, due to the exactness of C-code conditions and the simplicity of updating table entries (as opposed to 2-dimensional graphics). Early state table descriptions can be converted (if necessary) into other formats before publication.

Each row of the table is preferably provided with a brief description of the condition and/or action for that row. The descriptions are placed after the table itself, and linked back to the rows of the table using numeric tags.

State machines may be represented in tabular form. The table is organized into two columns: a left hand side representing all of the possible states of the state machine and all of the possible conditions that cause transitions out of each state, and the right hand side giving all of the permissible next states of the state machine as well as all of the actions to be performed in the various states, as illustrated in Table 3.1. The syntax of the expressions follows standard C notation (see 3.12). No time period is associated with the transition from one state to the next.

Table 3.1—State table notation example

Current		Row	Next	
state	condition	R	action	state
START	sizeOfMacControl > spaceInQueue	1	_	START
	passM == 0	2		
	_	3	TransmitFromControlQueue();	FINAL
FINAL	SelectedTransferCompletes()	4	_	START
	_	5	_	FINAL

- Row 3.1-1: Do nothing if the size of the queued MAC control frame is larger than the PTQ space.
- Row 3.1-2: Do nothing in the absence of MAC control transmission credits.
- **Row 3.1-3:** Otherwise, transmit a MAC control frame.
- **Row 3.1-4:** When the transmission completes, start over from the initial state (i.e., START).
- **Row 3.1-5:** Until the transmission completes, remain in this state.

Each combination of current state, next state, and transition condition linking the two is assigned to a different row of the table. Each row of the table, read left to right, provides: the name of the current state; a condition causing a transition out of the current state; an action to perform (if the condition is satisfied); and, finally, the next state to which the state machine transitions, but only if the condition is satisfied. The symbol "—" signifies the default condition (i.e., operative when no other condition is active) when placed in the condition column, and signifies that no action is to be performed when placed in the action column. Conditions are evaluated in order, top to bottom, and the first condition that evaluates to a result of TRUE is used to determine the transition to the next state. If no condition evaluates to a result of TRUE, then the state machine remains in the current state. The starting or initialization state of a state machine is always labeled "START" in the table (though it need not be the first state in the table). Every state table has such a labeled state.

Each row of the table is preferably provided with a brief description of the condition and/or action for that row. The descriptions are placed after the table itself, and linked back to the rows of the table using numeric tags.

### 3.4 Arithmetic and logical operators

In addition to commonly accepted notation for mathematical operators, Table 3.2 summarizes the symbols used to represent arithmetic and logical (boolean) operations. Note that the syntax of operators follows standard C notation (see 3.12).

Table 3.2—Special symbols and operators

Printed character	Meaning
&&	Boolean AND
	Boolean OR
!	Boolean NOT (negation)
&	Bitwise AND
	Bitwise OR
۸	Bitwise XOR
<=	Less than or equal to
>=	Greater than or equal to
==	Equal to
!=	Not equal to
=	Assignment operator
//	Comment delimiter

### 3.5 Numerical representation

NOTE—The following notation was taken from 802.17, where it was found to have benefits:

- The subscript notation is consistent with common mathematical/logic equations.
- The subscript notation can be used consistently for all possible radix values.

Decimal, hexadecimal, and binary numbers are used within this working paper. For clarity, decimal numbers are generally used to represent counts, hexadecimal numbers are used to represent addresses, and binary numbers are used to describe bit patterns within binary fields.

Decimal numbers are represented in their usual 0, 1, 2, ... format. Hexadecimal numbers are represented by a string of one or more hexadecimal (0-9,A-F) digits followed by the subscript 16, except in C-code contexts, where they are written as  $0 \times 123 \text{EF2}$  etc. Binary numbers are represented by a string of one or more binary (0,1) digits, followed by the subscript 2. Thus the decimal number "26" may also be represented as " $1A_{16}$ " or " $11010_2$ ".

MAC addresses and OUI/EUI values are represented as strings of 8-bit hexadecimal numbers separated by hyphens and without a subscript, as for example "01-80-C2-00-00-15" or "AA-55-11".

### 3.6 Field notations

### 3.6.1 Use of italics

All field names or variable names (such as *level* or *myMacAddress*), and sub-fields within variables (such as *thisState.level*) are italicized within text, figures and tables, to avoid confusion between such names and similarly spelled words without special meanings. A variable or field name that is used in a subclause heading or a figure or table caption is also italicized. Variable or field names are not italicized within C code, however, since their special meaning is implied by their context. Names used as nouns (e.g., subclassA0) are also not italicized.

### 3.6.2 Field conventions

This working paper describes fields within packets or included in state-machine state. To avoid confusion with English names, such fields have an italics font, as illustrated in Table 3.3.

 Name
 Description

 newCRC
 Field within a register or frame

 thisState.level
 Sub-field within field thisState

 thatState.rateC[n].c
 Sub-field within array element rateC[n]

Table 3.3—Names of fields and sub-fields

Run-together names (e.g., thisState) are used for fields because of their compactness when compared to equivalent underscore-separated names (e.g., this\_state). The use of multiword names with spaces (e.g., "This State") is avoided, to avoid confusion between commonly used capitalized key words and the capitalized word used at the start of each sentence.

A sub-field of a field is referenced by suffixing the field name with the sub-field name, separated by a period. For example, *thisState.level* refers to the sub-field *level* of the field *thisState*. This notation can be continued in order to represent sub-fields of sub-fields (e.g., *thisState.level.next* is interpreted to mean the sub-field *next* of the sub-field *level* of the field *thisState*).

Two special field names are defined for use throughout this working paper. The name *frame* is used to denote the data structure comprising the complete MAC sublayer PDU. Any valid element of the MAC sublayer PDU, can be referenced using the notation *frame.xx* (where *xx* denotes the specific element); thus, for instance, *frame.serviceDataUnit* is used to indicate the *serviceDataUnit* element of a frame.

Unless specifically specified otherwise, reserved fields are reserved for the purpose of allowing extended features to be defined in future revisions of this working paper. For devices conforming to this version of this working paper, nonzero reserved fields are not generated; values within reserved fields (whether zero or nonzero) are to be ignored.

### 3.6.3 Field value conventions

This working paper describes values of fields. For clarity, names can be associated with each of these defined values, as illustrated in Table 3.4. A symbolic name, consisting of upper case letters with underscore separators, allows other portions of this working paper to reference the value by its symbolic name, rather than a numerical value.

Table 3.4—wrap field values

Value	Name	Description
0	STANDARD	Standard processing selected
1	SPECIAL	Special processing selected
2,3	_	Reserved

Unless otherwise specified, reserved values allow extended features to be defined in future revisions of this working paper. Devices conforming to this version of this working paper do not generate nonzero reserved values, and process reserved fields as though their values were zero.

A field value of TRUE shall always be interpreted as being equivalent to a numeric value of 1 (one), unless otherwise indicated. A field value of FALSE shall always be interpreted as being equivalent to a numeric value of 0 (zero), unless otherwise indicated.

### 3.7 Bit numbering and ordering

Data transfer sequences normally involve one or more cycles, where the number of bytes transmitted in each cycle depends on the number of byte lanes within the interconnecting link. Data byte sequences are shown in figures using the conventions illustrated by Figure 3.1, which represents a link with four byte lanes. For multi-byte objects, the first (left-most) data byte is the most significant, and the last (right-most) data byte is the least significant.

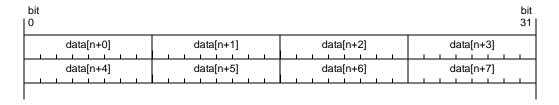


Figure 3.1—Bit numbering and ordering

Figures are drawn such that the counting order of data bytes is from left to right within each cycle, and from top to bottom between cycles. For consistency, bits and bytes are numbered in the same fashion.

NOTE—The transmission ordering of data bits and data bytes is not necessarily the same as their counting order; the translation between the counting order and the transmission order is specified by the appropriate reconciliation sublayer.

### 3.8 Byte sequential formats

Figure 3.2 provides an illustrative example of the conventions to be used for drawing frame formats and other byte sequential representations. These representations are drawn as fields (of arbitrary size) ordered along a vertical axis, with numbers along the left sides of the fields indicating the field sizes in bytes. Fields are drawn contiguously such that the transmission order across fields is from top to bottom. The example shows that *field1*, *field2*, and *field3* are 1-, 1- and 6-byte fields, respectively, transmitted in order starting with the *field1* field first. As illustrated on the right hand side of Figure 3.2, a multi-byte field represents a sequence of ordered bytes, where the first through last bytes correspond to the most significant through least significant portions of the multi-byte field, and the MSB of each byte is drawn to be on the left hand side.

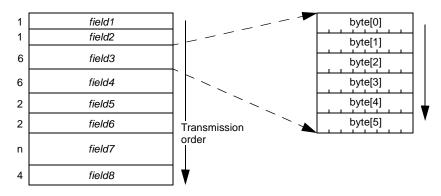


Figure 3.2—Byte sequential field format illustrations

NOTE—Only the left-hand diagram in Figure 3.2 is required for representation of byte-sequential formats. The right-hand diagram is provided in this description for explanatory purposes only, for illustrating how a multi-byte field within a byte sequential representation is expected to be ordered. The tag "Transmission order" and the associated arrows are not required to be replicated in the figures.

### 3.9 Ordering of multibyte fields

In many cases, bit fields within byte or multibyte objects are expanded in a horizontal fashion, as illustrated in the right side of Figure 3.3. The fields within these objects are illustrated as follows: left-to-right is the byte transmission order; the left-through-right bits are the most significant through least significant bits respectively.

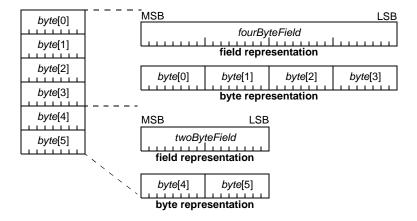


Figure 3.3—Multibyte field illustrations

The first *fourByteField* can be illustrated as a single entity or a 4-byte multibyte entity. Similarly, the second *twoByteField* can be illustrated as a single entity or a 2-byte multibyte entity.

NOTE—The following text was taken from 802.17, where it was found to have benefits: The details should, however, be revised to illustrate fields within an AVB frame header serviceDataUnit.

To minimize potential for confusion, four equivalent methods for illustrating frame contents are illustrated in Figure 3.4. Binary, hex, and decimal values are always shown with a left-to-right significance order, regardless of their bit-transmission order.




Figure 3.4—Illustration of fairness-frame structure

### 3.10 MAC address formats

The format of MAC address fields within frames is illustrated in Figure 3.5.

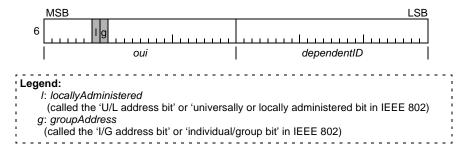


Figure 3.5—MAC address format

**3.10.1** *oui*: A 24-bit organizationally unique identifier (OUI) field supplied by the IEEE/RAC for the purpose of identifying the organization supplying the (unique within the organization, for this specific context) 24-bit *dependentID*. (For clarity, the *locallyAdministered* and *groupAddress* bits are illustrated by the shaded bit locations.)

3.10.2 dependentID: An 24-bit field supplied by the oui-specified organization. The concatenation of the oui and dependentID provide a unique (within this context) identifier.

To reduce the likelihood of error, the mapping of OUI values to the oui/dependentID fields are illustrated in Figure 3.6. For the purposes of illustration, specific OUI and dependentID example values have been assumed. The two shaded bits correspond to the locallyAdministered and groupAddress bit positions illustrated in Figure 3.5.

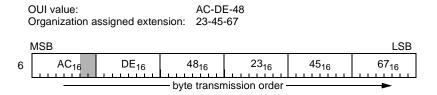


Figure 3.6—48-bit MAC address format

### 3.11 Informative notes

Informative notes are used in this working paper to provide guidance to implementers and also to supply useful background material. Such notes never contain normative information, and implementers are not required to adhere to any of their provisions. An example of such a note follows.

NOTE—This is an example of an informative note.

### 3.12 Conventions for C code used in state machines

Many of the state machines contained in this working paper utilize C code functions, operators, expressions and structures for the description of their functionality. Conventions for such C code can be found in Annex F.

### 4. Abbreviations and acronyms 2 3 This working paper contains the following abbreviations and acronyms: 4 5 ΑP access point 6 7 ΑV audio/video 8 AVB audio/video bridging 9 10 AVB network audio/video bridged network 11 BER bit error ratio 12 13 **BMC** best master clock 14 **BMCA** best master clock algorithm 15 16 CRC cyclic redundancy check 17 **FIFO** first in first out 18 19 **IEC** International Electrotechnical Commission 20 **IEEE** Institute of Electrical and Electronics Engineers 21 22 **IETF** Internet Engineering Task Force 23 ISO International Organization for Standardization 24 25 ITU International Telecommunication Union 26 LAN local area network 27 28 LSB least significant bit 29 MAC medium access control 30 31 MAN metropolitan area network 32 **MSB** most significant bit 33 34 OSI open systems interconnect 35 **PDU** protocol data unit 36 37 **PHY** physical layer 38 **PLL** phase-locked loop 39 PTP 40 Precision Time Protocol 41 **RFC** request for comment 42 43 **RPR** resilient packet ring 44 **VOIP** voice over internet protocol 45 46 47 48 49

### 5. Architecture overview

### 5.1 Application scenarios

### 5.1.1 Garage jam session

As an illustrative example, consider AVB usage for a garage jam session, as illustrated in Figure 5.1. The audio inputs (microphone and guitar) are converted, passed through a guitar effects processor, two bridges, mixed within an audio console, return through two bridges, and return to the ear through headphones.

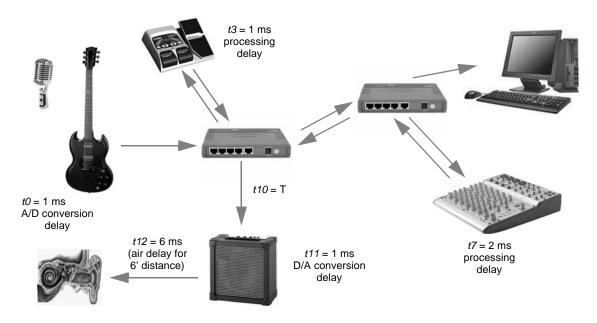


Figure 5.1—Garage jam session

Using Ethernet within such systems has multiple challenges: low-latency and tight time-synchronization. Tight time synchronization is necessary to avoid cycle slips when passing through multiple processing components and (ultimately) to avoid under-run/over-run at the final D/A converter's FIFO. The challenge of low-latency transfers is being addressed in other forums and is outside the scope of this draft.

### 5.1.2 Looping topologies

Bridged Ethernet networks currently have no loops, but bridging extensions are contemplating looping topologies. To ensure longevity of this standard, the time-synchronization protocols are tolerant of looping topologies that could occur (for example) if the dotted-line link were to be connected in Figure 5.2.

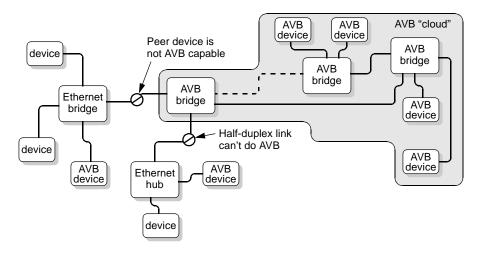


Figure 5.2—Possible looping topology

Separation of AVB devices is driven by the requirements of AVB bridges to support subscription (bandwidth allocation) and pacing of time-sensitive transmissions, as well as time-of-day clock-synchronization.

### 5.2 Design methodology

### 5.2.1 Assumptions

This working paper specifies a protocol to synchronize independent timers running on separate stations of a distributed networked system, based on concepts specified within IEEE Std 1588-2002. Although a high degree of accuracy and precision is specified, the technology is applicable to low-cost consumer devices. The protocols are based on the following design assumptions:

- a) Each end station and intermediate bridges provide independent clocks.
- b) All clocks are accurate, typically to within  $\pm 100$ PPM.
- c) Details of the best time-synchronization protocols are physical-layer dependent.

### 5.2.2 Objectives

With these assumptions in mind, the time synchronization objectives include the following:

- a) Precise. Multiple timers can be synchronized to within 10's of nanoseconds.
- b) Inexpensive. For consumer AVB devices, the costs of synchronized timers are minimal. (GPS, atomic clocks, or 1PPM clock accuracies would be inconsistent with this criteria.)
- c) Scalable. The protocol is independent of the networking technology. In particular:
  - 1) Cyclical physical topologies are supported.
  - 2) Long distance links (up to 2 kM) are allowed.
- d) Plug-and-play. The system topology is self-configuring; no system administrator is required.

### 5.2.3 Strategies

Strategies used to meet these objectives include the following:

- a) Precision is achieved by calibrating and adjusting *grandTime* clocks.
  - 1) Offsets. Offset value adjustments eliminate immediate clock-value errors.
  - 2) Rates. Rate value adjustments reduce long-term clock-drift errors.
- b) Simplicity is achieved by the following:
  - 1) Concurrence. Most configuration and adjustment operations are performed concurrently.
  - 2) Feed-forward. PLLs are unnecessary within bridges, but possible within applications.
  - 3) Frequent. Frequent (nominally 100 Hz) interchanges reduces needs for overly precise clocks.

### 5.3 Grand-master selection

### 5.3.1 Grand-master overview

Clock synchronization involves streaming of timing information from a grand-master timer to one or more slave timers. Although primarily intended for non-cyclical physical topologies (see Figure 5.3a), the synchronization protocols also function correctly on cyclical physical topologies (see Figure 5.3b), by activating only a non-cyclical subset of the physical topology.

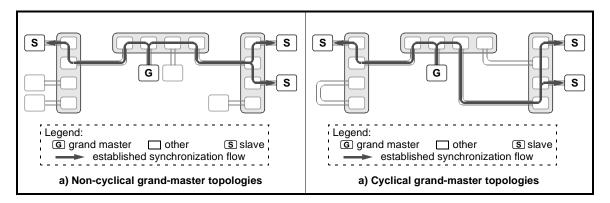


Figure 5.3—Timing information flows

In concept, the clock-synchronization protocol starts with the selection of the reference-timer station, called a grand-master station (oftentimes abbreviated as grand-master). Every AVB-capable station is grand-master capable, but only one is selected to become the grand-master station within each network. To assist in the grand-master selection, each station is associated with a distinct preference value; the grand-master is the station with the "best" preference values. Thus, time-synchronization services involve two subservices, as listed below and described in the following subclauses.

- a) Selection. Looping topologies are isolated (from a time-synchronization perspective) into a spanning tree. The root of the tree, which provides the time reference to others, is the grand master.
- b) Distribution. Synchronized time is distributed through the grand-master's spanning tree.

### 5.3.2 Grand-master selection

As part of the grand-master selection process, stations forward the best of their observed preference values to neighbor stations, allowing the overall best-preference value to be ultimately selected and known by all.

The station whose preference value matches the overall best-preference value ultimately becomes the grand-master.

The grand-master station observes that its precedence is better than values received from its neighbors, as illustrated in Figure 5.4a. A slave stations observes its precedence to be worse than one of its neighbors and forwards the best-neighbor precedence value to adjacent stations, as illustrated in Figure 5.4b. To avoid cyclical behaviors, a *hopCount* value is associated with preference values and is incremented before the best-precedence value is communicated to others.

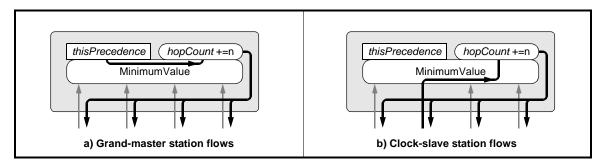


Figure 5.4—Grand-master precedence flows

When stabilized, the value of n equals one and the hopCount value reflects the distance between this station and its grand master, in units of hops-between-bridges. Other values are used to quickly stabilize systems with rogue frames, as summarized in Equation 5.1.

NOTE—A rogue frame circulates at a high precedence, in a looping manner, where the source stations is no longer present (or no longer active) and therefore cannot remove the circulating frame. The super-linear increase in n is intended to quickly scrub rogue frames, when the circulation loop consists of less than HOPS stations.

### 5.3.3 Grand-master preference

Grand-master preference is based on the concatenation of multiple fields, as illustrated in Figure 5.5. The *port* value is used within bridges, but is not transmitted between stations.

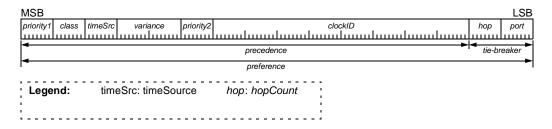


Figure 5.5—Grand-master selector

This format is similar to the format of the spanning-tree precedence value, but a wider *clockID* is provided for compatibility with interconnects based on 64-bit station identifiers.

### 5.4 Synchronized-time distribution

### 5.4.1 Hierarchical grand masters

Clock-synchronization information conceptually flows from a grand-master station to clock-slave stations, as illustrated in Figure 5.6a. A more detailed illustration shows pairs of synchronized clock-master and clock-slave components, as illustrated in Figure 5.6b. The active clock agents are illustrated as black-and-white components; the passive clock agents are illustrated as grey-and-white components.

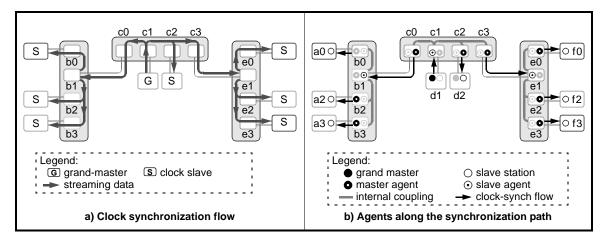


Figure 5.6—Hierarchical flows

Internal communications distribute synchronized time from clock-slave agents b1, c1, and e1 to the other clock-master agents on bridgeB, bridgeC, and bridgeE respectively. Within a clock-slave, precise time synchronization involves adjustments of timer value and rate-of-change values.

Time synchronization yields distributed but closely-matched *grandTime* values within stations and bridges. No attempt is made to eliminate intermediate jitter with bridge-resident jitter-reducing phase-lock loops (PLLs,) but application-level phase locked loops (not illustrated) are expected to filter high-frequency jitter from the supplied *grandTime* values.

### 5.4.2 Back-in-time interpolation (no gain-peaking)

A transient phenomenon associated with cascaded PLLs is called whiplash or gain-peaking, depending on how the phenomenon is observed. A whiplash effect is visible as ringing after a injected spike and/or a step change in frequency. The gain-peaking effect is visible as a frequency gain, that becomes increasingly larger through cascaded PLLs, for selected frequencies. For basic cascaded PLLs (see Figure 5.7a), this phenomenon is unavoidable, although its effects can be reduced through careful design or manual tuning of peaking frequencies.

To avoid this phenomenon when passing through multiple bridges, two signal values are transmitted over intermediate hops: *grandTime* and *errorTime* (see Figure 5.7a). For stability, the *grandTime* value corresponds to an interpolated DELAY time in the past (DELAY is typically assumed to be four transmission intervals). For accuracy, the *errorTime* value represents errors due to differences in DELAY, as measured by local-clock and syntonized-clock timers.

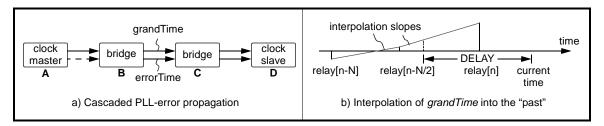


Figure 5.7—Cascaded PLL designs

Within the context of Figure 5.7a, the clock-master stationA could send time-varying *grandTime* values and a zero-valued *errorTime* value. The stationB bridge outputs a revised rate-interpolated whiplash-free *grandTime* value, along with nonzero *errorTime* values.

The stationC bridge behaves similarly; producing a whiplash-free *grandTime* output along with revised *errorTime* values. The propagation of (relatively DC-free) *errorTime* values is deferred for a DELAY-time interval, so that new values can be conveniently interpolated between past-observed values.

The concept of whiplash-free interpolation assumes the presence of relatively stable clock rates. The next grandTime output value out[m] is computed by interpolating between the last grandTime output value out[m-1] and the most-recent relay[n]-supplied grandTime values, as illustrated in Figure 5.7b. To compensate for the back-in-time error, the value of out[m]+DELAY is transmitted as the current grandTime value.

From an intuitive perspective, the whiplash-free nature of the back-in-time interpolation is attributed to the use of interpolation (as opposed to extrapolation) protocols. Interpolation between input values never produces a larger output value, as would be implied by a gain-peaking (larger-than-unity gain) algorithm. A disadvantage of back-in-time interpolation is the requirement for a side-band *errorTime* communication channel, over which the difference between nominal and rate-normalized DELAY values can be transmitted.

### 5.5 Distinctions from IEEE Std 1588

Advantageous properties of this protocol that distinguish it from other protocols (including portions of IEEE Std 1588) include the following:

- a) Synchronization between grand-master and local clocks occurs at each station:
  - 1) All bridges have a lightly filtered synchronized image of the grand-master time.
  - 2) End-point stations have a heavily filtered synchronized image of the grand-master time.
- b) Time is uniformly represented as scaled integers, wherein 40-bits represent fractions-of-a-second.
  - 1) Grand-master time specifies seconds within a more-significant 40-bit field.
  - 2) Local time specifies seconds within a more-significant 8-bit field.
- c) Locally media-dependent synchronized networks don't require extra time-snapshot hardware.
- d) Error magnitudes are linear with hop distances; PLL-whiplash and  $O(n^2)$  errors are avoided.
- e) Multicast (one-to-many) services are not required; only nearest-neighbor addressing is assured.
- f) A relatively frequent 100 Hz (as compared to 1 Hz) update frequency is assumed:
  - 1) This rate can be readily implemented (in today's technology) for minimal cost.
  - 2) The more-frequent rate improves accuracy and reduces transient-recovery delays.
  - 3) The more-frequent rate reduces transient-recovery delays.
- g) Only one frame type simplifies the protocols and reduces transient-recovery times. Specifically:
  - 1) Cable delay is computed at a fast rate, allowing clock-slave errors to be better averaged.
  - 2) Rogue frames are quickly scrubbed (2.6 seconds maximum, for 256 stations).
  - 3) Drift-induced errors are greatly reduced.

### 6. Frame-relay abstractions

### 6.1 Overview

This clause specifies the state machines that support duplex-link 802.3-based bridges. The operations are described in an abstract way and do not imply any particular implementations or any exposed interfaces. There is not necessarily a one-to-one correspondence between the primitives and formal procedures and the interfaces in any particular implementation.

### 6.2 MAC-relay interface model

The time-synchronization service model assumes the presence of one or more time-synchronized AVB ports communicating with a MAC relay, as illustrated in Figure 6.1. A received MAC frame is associated with link-dependent timing information, processed within the TimeSync state machine, and passed to the MAC relay by the TimeSyncTx state machine. The preference of the relayed frame determines whether the frame is dropped by the TimeSync state machines or modified and queued for periodic transmission on the receiving PHY.

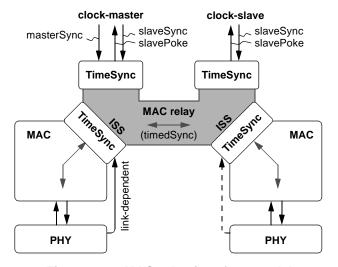


Figure 6.1—MAC-relay interface model

All components are assumed to have access to a common free-running (not adjustable) local timer. There is not necessarily a one-to-one correspondence between the primitives and formal procedures and the interfaces in any particular implementation.

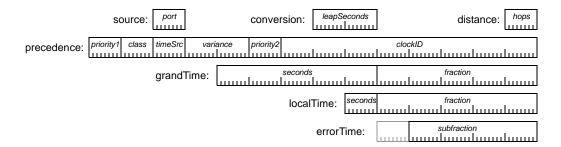


Figure 6.2—MAC-relay frame components

The MAC-relay frame transports a source-port identifier, a leapSeconds time-conversion parameter, hops&precedence information for grand-master selection, a globally synchronized grandTime, neighbor-syntonized localTime, and a cumulative errorTime, as illustrated in Figure 6.2. A clock-slave end-point is expected to low-pass filter the sum of grandTime and errorTime values, thereby yielding its synchronized image of the grand-master's current grandTime value.

### 6.3 timedSync frames

### 6.3.1 timedSync frame format

The relayed timedSync (relayed time-synchronization) frame transports specific time-synchronization related information, as illustrated in Figure 6.3.

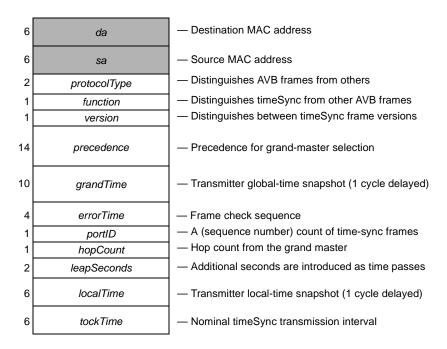


Figure 6.3—timedSync frame format

NOTE—The *grandTime* field has a range of approximately 36,000 years, far exceeding expected equipment life-spans. The *localTime* and *linkTime* fields have a range of 256 seconds, far exceeding the expected timeSync frame transmission interval. These fields have a 1 pico-second resolution, more precise than the expected hardware snapshot capabilities. Future time-field extensions are therefore unlikely to be necessary in the future.

- **6.3.1.1** *da*: A 48-bit (destination address) field that allows the frame to be conveniently stripped by its downstream neighbor. The *da* field contains an otherwise-reserved group 48-bit MAC address (TBD).
- **6.3.1.2** sa: A 48-bit (source address) field that specifies the local station sending the frame. The sa field contains an individual 48-bit MAC address (see 3.10), as specified in 9.2 of IEEE Std 802-2001.
- **6.3.1.3** *protocolType*: A 16-bit field contained within the payload that identifies the format and function of the following fields.
- **6.3.1.4 function:** An 8-bit field that distinguishes the timeSync frame from other AVB frame type.
- **6.3.1.5** *version*: An 8-bit field that identifies the format and function of the following fields (see xx).

- **6.3.1.6** *precedence*: A 14-byte field that has specifies precedence in the grand-master selection protocols (see 6.3.3).
- **6.3.1.7** *grandTime*: An 80-bit field that specifies the grand-master synchronized time within the source station, when the previous timeSync frame was transmitted (see 6.3.5).
- **6.3.1.8** *errorTime*: A 32-bit field that specifies the cumulative grand-master synchronized-time error. (Propagating *errorTime* and *grandTime* separately eliminates whiplash associated with cascaded PLLs.)
- **6.3.1.9** *portID*: An 8-bit field that identifies the port that sourced the timedSync frame.
- **6.3.1.10** *hopCount*: An 8-bit field that identifies the maximum number of hops between the talker and associated listeners.
- **6.3.1.11** *localTime*: A 48-bit field that specifies the local free-running time within this station, when the previous timeSync frame was received (see 6.3.7).
- **6.3.1.12** *frameCount*: An 8-bit field that is incremented by one between successive timeSync frame transmission.
- **6.3.1.13** *leapSeconds*: A 16-bit field that specifies the number of seconds that should be added to the *grandTime* value, when converting between xx and yy values. (In IEEE-1588, this is the *UTCOffset* field.)
- **6.3.1.14** *localTime*: A 48-bit field that specifies the local free-running time within the source station, when the previous timeSync frame was transmitted (see 6.3.7).
- **6.3.1.15** tockTime: A 48-bit field that specifies the nominal period between timeSync frame transmissions.

NOTE—The *tockTime* value is a port-specific constant value which (for apparent simplicity) has been illustrated as a relayed frame parameter. Other abstract communication techniques (such as access to shared design constants) might be selected to communicate this information, if requested by reviewers for consistency with existing specification methodologies.

### 6.3.2 Version format

For compatibility with existing 1588 time-snapshot, a single bit within the version field is constrained to be zero, as illustrated in Figure 6.4. The remaining *versionHi* and *versionLo* fields shall have the values of 0 and 1 respectively.

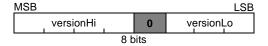


Figure 6.4—Global-time subfield format

### 6.3.3 precedence subfields

The precedence field includes the concatenation of multiple fields that are used to establish precedence between grand-master candidates, as illustrated in Figure 6.5.



Figure 6.5—precedence subfields

- **6.3.3.1** *priority1*: An 8-bit field that can be configured by the user and overrides the remaining *precedence*-resident precedence fields.
- **6.3.3.2** class: An 8-bit precedence-selection field defined by the like-named IEEE-1588 field.
- 6.3.3.3 timeSrc: An 8-bit precedence-selection field defined by the like-named IEEE-1588 field.
- **6.3.3.4** *variance*: A 16-bit precedence-selection field defined by the like-named IEEE-1588 field.
- **6.3.3.5** *priority2*: A 8-bit field that can be configured by the user and overrides the remaining *precedence*-resident *clockID* field.
- **6.3.3.6** *clockID*: A 64-bit globally-unique field that ensures a unique precedence value for each potential grand master, when {*priority1*, *class*, *variance*, *priority2*} fields happen to have the same value (see 6.3.4).

### 6.3.4 clockID subfields

The 64-bit *clockID* field is a unique identifier. For stations that have a uniquely assigned 48-bit *macAddress*, the 64-bit *clockID* field is derived from the 48-bit MAC address, as illustrated in Figure 6.6.

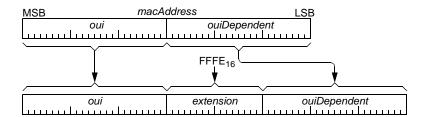


Figure 6.6—clockID format

- **6.3.4.1** *oui*: A 24-bit field assigned by the IEEE/RAC (see 3.10.1).
- **6.3.4.2** *extension*: A 16-bit field assigned to encapsulated EUI-48 values.
- **6.3.4.3** *ouiDependent*: A 24-bit field assigned by the owner of the *oui* field (see 3.10.2).

### 6.3.5 Global-time subfield formats

Time-of-day values within a frame are based on seconds and fractions-of-second values, consistent with IETF specified NTP[B7] and SNTP[B8] protocols, as illustrated in Figure 6.7.

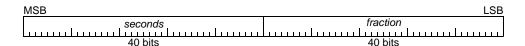


Figure 6.7—Global-time subfield format

- **6.3.5.1** *seconds*: A 40-bit signed field that specifies time in seconds.
- **6.3.5.2** *fraction*: A 40-bit unsigned field that specifies a time offset within each *second*, in units of 2<sup>-40</sup> second.

The concatenation of these fields specifies a 96-bit grandTime value, as specified by Equation 6.1.

$$grandTime = seconds + (fraction / 2^{40})$$
 (6.1)

### 6.3.6 errorTime format

The error-time values within a frame are based on a selected portion of a fractions-of-second value, as illustrated in Figure 6.8. The 40-bit signed *fraction* field specifies the time offset within a *second*, in units of  $2^{-40}$  second.

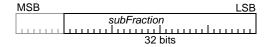


Figure 6.8—errorTime format

### 6.3.7 localTime formats

The *localTime* value within a frame is based on a fractions-of-second value, as illustrated in Figure 6.9. The 40-bit *fraction* field specifies the time offset within the *second*, in units of  $2^{-40}$  second.



Figure 6.9—localTime format

### 6.4 TimeSyncRxClock state machine

### 6.4.1 Function

The time-synchronization service model assumes the presence of one or more grand-master capable entities communicating with a MAC relay, as illustrated on the left side of Figure 6.10. A grand-master capable port may also provide clock-slave functionality, so that any non-selected clock-master capable station can synchronize to the selected grand-master station.

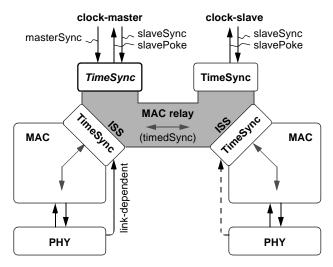


Figure 6.10—Clock-master interface model

The clock-master TimeSyncRxClock state machine (illustrated with an italics name and darker boundary) is responsible for monitoring its port's masterSync requests and sending MAC-relay frames. The sequencing of this state machine is specified by Table 6.1; details of the computations are specified by the C-code of Annex F.

### 6.4.2 State machine definitions

**NULL** 

A constant indicating the absence of a value that (by design) cannot be confused with a valid value. CYCLE

A numerical constant equal to the range of the *info.frameCount* field value. queue values

Enumerated values used to specify shared FIFO queue structures.

- Q\_CM\_SYN—The queue identifier associated with received clock-master sync frames.
- Q\_MR\_HOP—The queue identifier associated with MAC frames sent into the relay.

### 6.4.3 State machine variables

info

A contents of a higher-level supplied time-synchronization request, including the following: grandTime—The value of grand-master time, when the previous masterSync frame was sent. frameCount—A value that increments on each masterSync frame transmission.

next

A transient value representing the expected value of the next info.frameCount field value.

4 5

port

A data structure containing port-specific information comprising the following: 
rxSyncFrame—The next frame to be transmitted over the MAC-relay.

rxFrameCount—The value of frameCount within the last received frame.

rxSnapShot0—The info.snapShot field value from the last receive-port poke indication.

rxSnapShot1—The value of the pPtr->rxSnapShot0 field saved from the last poke indication.

### 6.4.4 State machine routines

Dequeue(queue)
Returns the next available frame from the specified queue.
frame—The next available frame.
NULL—No frame available.
Enqueue(queue)
Places the frame at the tail of the specified queue.

## 6.4.5 TimeSyncRxClock state table

The TimeSyncRxClock state table encapsulates clock-provided sync information into a MAC-relay frame, as illustrated in Table 6.1.

Table 6.1—TimeSyncRxClock state machine table

Current		W	Next	
state	condition	Row	action	state
START	(info = Dequeue(Q_CM_SYN)) != NULL	1	// Summary of TimeSyncRxClockA  pPtr->rxSnapShot1 = pPtr->rxSnapShot0;  pPtr->rxSnapShot0 = currentTime;  count= (pPtr->rxFrameCount+1)%COUNT;  pPtr->rxFrameCount = infoReq.frameCount;  wrong = (count != infoReq.frameCount);	SEND
	_	2	currentTime = GetLocalTime(pPtr);	START
SEND	wrong	3	_	START
		4	// Summary of TimeSyncRxClockB rPtr = &(relayFrame); SetupFrame(pPtr, rPtr); rPtr->hopCount = 0; rPtr->precedence = pPtr->precedence;; rPtr->grandTime = info.grandTime; rPtr->errorTime = 0; rxPtr->localTime = pPtr->rxSnapShot1; Enqueue(Q_MR_HOP, relayFrame);	

Row 6.1-1: Update snapshot values on masterSync request arrival.

**Row 6.1-2:** Wait for the next masterSync request arrival.

**Row 6.1-3:** Nonsequential requests are discarded.

Row 6.1-4: Sequential requests are forwarded over the MAC-relay.

Contribution from: dvj@alum.mit.edu.
This is an unapproved working paper, subject to change.

## 6.5 TimeSyncTxSlave state machine

### 6.5.1 Function

The time-synchronization service model assumes the presence of one or more clock-slave capable entities communicating with a MAC relay, as illustrated on the right side of Figure 6.11. A listener-only clock-slave capable entity is not required to be grand-master capable.

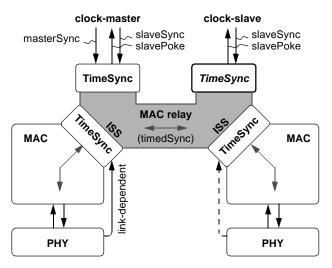


Figure 6.11—Clock-slave interface model

The TimeSyncTxSlave state machine (illustrated with an italics name and darker boundary) is responsible for saving time parameters from relayed timedSync frames and servicing time-sync requests from the attached clock-slave interface. The sequencing of this state machine is specified by Table 6.2; details of the computations are specified by the C-code of Annex F.

## 6.5.2 State machine definitions

### **NULL**

A constant indicating the absence of a value that (by design) cannot be confused with a valid value. queue values

Enumerated values used to specify shared FIFO queue structures.

- Q\_MR\_HOP—The queue identifier associated with frames sent from the relay.
- Q\_CS\_REQ—The queue identifier associated with slavePoke requests.
- Q\_CS\_RES—The queue identifier associated with slaveSync responses.

### T10ms

A constant the represents a 10 ms value.

3 State machine variables	
curentTime	
A shared value representing current time. There is one instance of this variable	
Within the state machines of this standard, this is assumed to have two componen	ts, as follows:
seconds—An 8-bit unsigned value representing seconds.	
fraction—An 40-bit unsigned value representing portions of a second, in unit	ts of $2^{-40}$ second.
frame	
The contents of a MAC-supplied frame.	
req	
A contents of a higher-level supplied time-synchronization request, including the	following:
infoCount—A value that increments on each masterSync frame transmission	
res	
A contents of a lower-level provided time-synchronization response, including the	e following:
infoCount—The value of currentTime associated with the last timeSync pack	et arrival.
grandTime—The value of grand-master synchronized time, at the localTime	snapshot.
port	
A data structure of port-specific information sufficient to compute grand-master sy	ynchronized time.
4 State machine routines	
Dequeue(queue)	
Returns the next available frame from the specified queue.	
frame—The next available frame.	
NULL—No frame available.	
Enqueue(queue)	
Places the frame at the tail of the specified queue.	
FrameToSlave(pPtr, localTime)	_
Computes the globalTime value at localTime, as specified by the C code of Anne	x F.
RelayToState(pPtr, frame, currentTime)	
Copies a high-preference MAC-relay frame to port storage, as specified by the C	code of Annex F.
(Low preference MAC-relay frames are simply discarded.)	
TimeSyncFrame(frame)	
Checks the frame contents to identify timeSync frame.	
TRUE—The frame is a timeSync frame.	
FALSE—Otherwise.	

## 6.5.5 TimeSyncTxClock state table

The TimeSyncTxClock state machine includes a media-dependent timeout, which effectively disconnects a clock-slave port in the absence of received timeSync frames, as illustrated in Table 6.2.

Table 6.2—TimeSyncTxClock state table

Current		W	Next	
state	condition	Row	action	state
START	(frame = Dequeue(Q_MR_HOP)) != NULL	1	_	SINK
	((req = Dequeue(Q_CS_REQ)) != NULL	2	// Summary of TimeSyncTxClockA() grandTimes = StateToGrand(pPtr, currentTime); res.infoCount = req.infoCount; res.grandTime = grandTimes.grandTime+grandTimes.errorTime; Enqueue(Q_CS_RES, res);	START
	(currentTime – pPtr->txTestTimer) > 4 * pPtr->txThatTock	3	// Summary of PreferenceTimeout() pPtr->txPreference.precedence = ONES; pPtr->txPreference.hopCount = 255; pPtr->txPreference.port = 255; pPtr->txTestTimer = currentTime;	
	_	4	currentTime = GetLocalTime(pPtr);	
SINK	!TimeSyncFrame(frame)	5	_	START
	RelayToState(pPtr, frame) == TOP	6	pPtr->txTestTimer = currentTime;	
		7	_	

- **Row 6.2-1:** Relayed frames are further checked before being processed.
- **Row 6.2-2:** A clock-slave request generates an immediate response.
- **Row 6.2-3:** The absence of relayed timeSync frames forces a port-timeout update.
- Row 6.2-4: Wait for the next change-of-conditions.
- Row 6.2-5: Non-timeSync frames are not recognized and therefore discarded.
- Row 6.2-6: Relevant timeSync parameters are saved for the next periodic transmission.
- Row 6.2-7: MAC-relay frames from non grand-master stations are discarded.

# 7. Duplex-link state machines

### 7.1 Overview

This clause specifies the state machines that support duplex-link 802.3-based bridges. The operations are described in an abstract way and do not imply any particular implementations or any exposed interfaces. There is not necessarily a one-to-one correspondence between the formal specification and the interfaces in any particular implementation.

### 7.1.1 Duplex-link indications

The duplex-link TimeSyncRxDuplex state machines are provided with snapshots of timeSync-frame reception and transmission times, as illustrated within the left-side port of Figure 7.1. These link-dependent indications can be different for bridge ports attached to alternative media, as illustrated by distinct dotted-line indications within the right-side port of Figure 7.1.

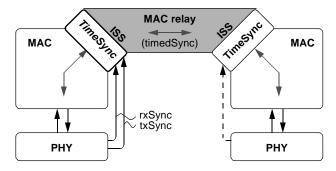


Figure 7.1—Duplex-link interface model

The rxSync and txSync indications provide a tag (to reliably associate them with MAC-supplied timeSync frames) and a *localTime* stamp indicating when the associated timeSync frame was received, as illustrated within Figure 7.2.

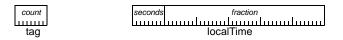


Figure 7.2—Contents of rxSync/txSync indications

### 7.1.2 Rate-normalization requirements

If the absence of rate adjustments, significant *grandTime* errors can accumulate between periodic updates, as illustrated in Figure 7.3. The 2  $\mu$ s deviation is due to the cumulative effect of clock drift, over the 10 ms send-period interval, assuming clock-master and clock-slave crystal deviations of -100 PPM and +100 PPM respectively.

While this regular sawtooth is illustrated as a highly regular (and thus perhaps easily filtered) function, irregularities could be introduced by changes in the relative ordering of clock-master and clock-slave transmissions, or transmission delays invoked by asynchronous frame transmissions. Tracking peaks/valleys or filtering such irregular functions are thought unlikely to yield similar *grandTime* deviation reductions.

To reduce such time deviations, a lower-rate (currently assumed to be 80 ms) activity measures the ratio of each station's frequency to that of its adjacent neighbor. When these calibration factors are applied, the

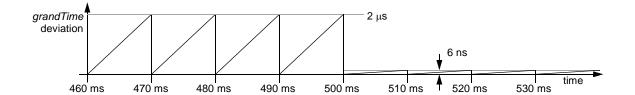


Figure 7.3—Rate-adjustment effects

effects of rate differences are easily be reduced to less than 1 PPM, based on the aforementioned time-accuracy assumptions. At this point, the timer-offset measurement errors (not clock-drift induced errors) dominate the clock-synchronization error contributions.

### 7.1.3 Duplex-link delays

On some forms of duplex-link media, time-synchronization involves periodic not-necessarily synchronized packet transmissions between adjacent stations, as illustrated in Figure 7.4a. The transmitted frame contains the following information:

```
precedence—Specifies the grand-master precedence. grandTime—An estimation of the grand-master time. localTime—A sampling of the neighbor's local time. thatTxTime—The adjacent link's timeSync transmit time. thatRxTime—The adjacent link's timeSync receive time.
```

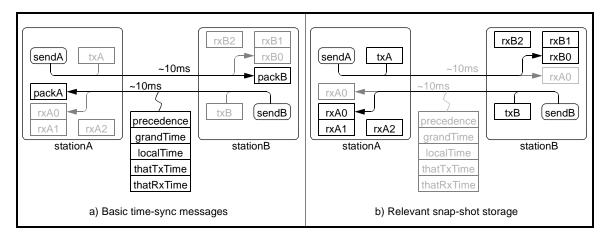


Figure 7.4—Timer snapshot locations

Snapshots are taken when packets are transmitted (illustrated as txA and txB) and received (illustrated as rxA and rxB), as illustrated in Figure 7.4b. The receive snapshot is double buffered, in that the value of rxB0 is copied to rxB1 when the rxB0 snapshot is taken. Similarly, the value of rxA0 is copied to rxA1 when the rxA0 snapshot is taken.

The physical entity that triggers the received-frame and transmitted-frame snapshot operations is deliberately left ambiguous. Mandatory jitter-error accuracies are sufficiently loose to allow transmit/receive snapshot circuits to be located with the MAC. Vendors may elect to further reduce timing jitter by latching the receive/transmit times within the PHY, where the uncertain FIFO latencies can be more easily avoided.

The the timeSync frame arrives from stationA, the frame's *localTime* value is copied to the rxB2 register, and is simultaneously available with the updated rxB1 snapshot value. Similarly, when the timeSync frame arrives from stationB, the frame's *localTime* value is copied to the rxA2 register, and is simultaneously available with the updated rxA1 snapshot value.

For stationB, the values inserted into each frame include the following:

localTime—The txB value, representing the last timeSync frame-transmission time on this link. thatTxTime—The rxB2 value, representing a timeSync frame-transmission time on the other link. thatRxTime—The rxB1 value, representing a timeSync frame-reception time on the other link. grandTime—The computed grand-master time associated with the co-resident localTime value.

For stationA, the values inserted into each frame include the following:

localTime—The txA value, representing the last timeSync frame-transmission time on this link. thatTxTime—The rxA2 value, representing a timeSync frame-transmission time on the other link. thatRxTime—The rxA1 value, representing a timeSync frame-reception time on the other link. grandTime—The computed grand-master time associated with the co-resident localTime value.

Assuming the local stationA and stationB timers have the same frequencies and the two links on the span have identical delays, the link delay can be computed at stationB and stationA, based on the contents of the most-recently received timeSync frame, as specified by Equation 7.1 and Equation 7.2 respectively.

$$linkDelayB = ((rxB1 - frame.thatTxTime) - (frame.localTime - frame.thatRxTime))/2;$$
 (7.1)  
 $linkDelayA = ((rxA1 - frame.thatTxTime) - (frame.localTime - frame.thatRxTime))/2;$  (7.2)

If the stationA-to-stationB and stationB-to-stationA links have different propagation delays, these *linkDelay* calculations do not correspond to the different propagation delays, but represent the average of the two link delays. Implementers have the option of manually specifying the link-delay differences via MIB-accessible parameters, within tightly-synchronized systems where this inaccuracy might be undesirable.

## 7.1.4 Received timeSync computations

The baseline link-delay calculations of 7.1.3 are sufficient for 802.11v and other interconnects wherein the timeSync turn-around latencies are tightly controlled by the MAC. For 802.3 and other interconnects, the turnaround times can be done above the MAC and can be much larger than the packet-transmission times. For such media, the duplex-link delay calculations must be compensated by measured differences in adjacent-station clock rates, as discussed within this subclause.

Assuming the local stationA and stationB timers have the different frequencies and the two links on the span have identical delays, the link delay can be computed at stationB based on the contents of the most-recently received timeSync frame.

NOTE—The *rating* portion of the *linkDelay* computation is based on the station-local time within adjacent-neighbor exchanges and is therefore unaffected by discontinuities in the distributed grand-master time reference.

7.1.5 Transmitted timeSync computations

## 28 29 30 31 32 33 34 35 36 37 38

2324252627

At the bridge's co-resident clock-master port, the current *grandTime* value is estimated by interpolating a fixed local-timer amount (40 ms) into the past, as summarized by Equation 7.3. The input error value is similarly interpolated into the past and incremented by the local-error contribution.

```
(7.3)
// Update information when transmitted frame is formed.
// This code summarizes the behavior of StateToTimes() in Annex F.
tockTime = (2 * (TOCK TIME + MIN(TOCK TIME, relay.tockTime))) // Sampling interval
                                                              // Ensures interpolation
delay = (tockTime - ((THIS_TOCK + relay.tockTxTime) / 2))
lapseTime = txB - delay;
                                                               // Back-in-time location
                                                               // Remote interpolation:
if (lapseTime < localTime0) {</pre>
                                                              // based on grand rate;
  grandRated = grandRate1;
                                                              // based on rate
  errorRated = errorRate1;
} else {
                                                               // Recent interpolation:
  grandRated = grandRate0;
                                                              // based on grand rate;
  errorRated = errorRate0;
                                                               // based on recent rate
grandTime = grandTime1 + (lapseTime-localTime1)*grandRated;
                                                              // Grand-time estimate
errorTime = errorTime1 + (lapseTime-localTime1)*errorRated;
                                                              // Error-time estimate
errorPlus = errorTimer + delay * (rating - ONE);
                                                              // adds to cumulative
frame.grandTime = grandTimer;
                                                              // Extrapolate to future
                                                              // Transmit snapshot
frame.localTime = txB;
frame.errorTime = (errorTime + errorPlus);
                                                              // adds to cumulative
```

## 7.2 timeSyncDuplex frame format

### 7.2.1 timeSyncDuplex fields

Duplex-link time-synchronization (timeSyncDuplex) frames facilitate the synchronization of neighboring clock-master and clock-slave stations. The frame, which is normally sent at 10ms intervals, includes time-snapshot information and the identity of the network's clock master, as illustrated in Figure 7.5. The gray boxes represent physical layer encapsulation fields that are common across Ethernet frames.

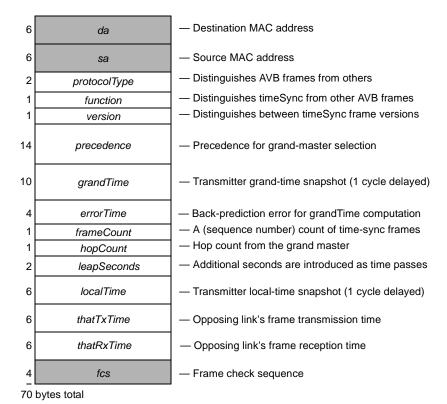


Figure 7.5—timeSyncDuplex frame format

NOTE— Existing 1588 time-snapshot hardware captures the values between byte-offset 34 and 45 (inclusive). The location of the *frameCount* field (byte-offset 44) has been adjusted to ensure this field can be similarly captured for the purpose of unambiguously associating timeSync-packet snapshots (that bypass the MAC) and timeSync-packet contents (that pass through the MAC).

The 48-bit *da* (destination address), 48-bit *sa* (source address) field, 16-bit *protocolType*, 8-bit *function*, 8-bit *version*, 14-byte *precedence*, 80-bit *grandTime*, 32-bit *errorTime*, 8-bit *hopCount*, 16-bit *leapSeconds*, and 6-byte *localTime* field are specified in 6.3.

- **7.2.1.1** *frameCount*: An 8-bit field that is incremented by one between successive timeSync frame transmission.
- **7.2.1.2** *thatTxTime*: A 48-bit field that specifies the local free-running time within the source station, when the previous timeSync frame was transmitted on the opposing link (see 6.3.7).
- **7.2.1.3** *thatRxTime*: A 48-bit field that specifies the local free-running time within the target station, when the previous timeSync frame was received on the opposing link (see 6.3.7).

7.2.1.4 fcs: A 32-bit (frame check sequence) field that is a cyclic redundancy check (CRC) of the frame.

### 7.2.2 Clock-synchronization intervals

Clock synchronization involves synchronizing the clock-slave clocks to the reference provided by the grand clock master. Tight accuracy is possible with matched-length duplex links, since bidirectional messages can cancel the cable-delay effects.

Clock synchronization involves the processing of periodic events. Multiple time periods are involved, as listed in Table 7.1. The clock-period events trigger the update of free-running timer values; the period affects the timer-synchronization accuracy and is therefore constrained to be small.

Table 7.1—Clock-synchronization intervals

Name	Time	Description	
clock-period	< 20 ns	Resolution of timer-register value updates	
send-period	10 ms	Time between sending of periodic timeSync frames between adjacent stations	
slow-period	100 ms	Time between computation of clock-master/clock-slave rate differences	

The send-period events trigger the interchange of timeSync frames between adjacent stations. While a smaller period (1 ms or  $100 \mu s$ ) could improve accuracies, the larger value is intended to reduce costs by allowing computations to be executed by inexpensive (but possibly slow) bridge-resident firmware.

The slow-period events trigger the computation of timer-rate differences. The timer-rate differences are computed over two slow-period intervals, but recomputed every slow-period interval. The larger 100 ms (as opposed to 10 ms) computation interval is intended to reduce errors associated with sampling of clock-period-quantized slow-period-sized time intervals.

7.3 TimeSyncRxDuplex state machine	1
7.3.1 Function	2 3 4
The TimeSyncRxDuplex state machine is responsible for monitoring its port's rxSync indications, receiving	5
MAC-supplied frames, and sending MAC-relay frames. The sequencing of this state machine is specified by Table 7.2; details of the computations are specified by the C-code of Annex F.	6 7
	8
7.3.2 State machine definitions	9 10
HOPS	11
A constant representing the largest-possible frame.hopCount value. value—255.	12 13
NULL	14
A constant indicating the absence of a value that (by design) cannot be confused with a valid value. queue values	15 16
Enumerated values used to specify shared FIFO queue structures.	17
Q_MR_HOP—The queue identifier associated with MAC frames sent into the relay.	18
Q_RX_MAC—The queue identifier associated with the received MAC frames. Q_RX_SYNC—The queue identifier associated with rxSync, sent from the lower levels.	19 20
Q_KA_STINC—The queue identifier associated with tasylic, sent from the lower levels.	21
7.3.3 State machine variables	22
cableDelay, cableDelay0	24
Scaled integers representing cable-delay times.	25
curentTime	26
A shared value representing current time. There is one instance of this variable for each station. Within the state machines of this standard, this is assumed to have two components, as follows: <i>seconds</i> —An 8-bit unsigned value representing seconds.	27 28 29
fraction—An 40-bit unsigned value representing portions of a second, in units of 2 <sup>-40</sup> second. delta0, delta1	30
Scaled integers representing times since the recent time-rating snapshots.  fPtr	32 33
A pointer to a MAC-supplied <i>frame</i> (see below).	34
frame	35
A MAC-supplied frame (see xx); the frame comprising the following.	36
grandTime—A value synchronized to the grand-master time.	37
<i>localTime</i> —The local time associated with the <i>grandTime</i> value.	38
frameCount—A value that is incremented for successive timeSync transmissions.	39 40
hopCount—Distance from the grand-master station, measured in station-to-station hops.	40
<ul> <li>info</li> <li>A contents of a lower-level supplied time-synchronization poke indication, including the following:</li> </ul>	42
localTime—The value of currentTime associated with the last timeSync packet arrival.	43
frameCount—The value of the like-named field within the last timeSync packet arrival.	44
pPtr ,	45
A pointer to a data structure that contains port-specific information comprising the following:	46
rxFrameCount—The value of frameCount within the last received frame.	47
<i>rxRated</i> —The ratio of the local-station and remote-station local-timer rates.	48
rxSnapCount—The value of info.frameCount saved from the last poke indication.	49
rxSnapShot0—The info.snapShot field value from the last receive-port poke indication.	5( 51
rxSnapShot1—The value of the pPtr->rxSnapShot1 field saved from the last poke indication.	51 52
<i>rxSyncFrame</i> —The value of the previously observed timeSync frame.	53

1	rPtr
2	A pointer to a MAC-relay frame (see xx); the frame comprising the following.
3	grandTime—A value synchronized to the grand-master time.
4	localTime—The local time associated with the grandTime value.
5	sourcePort—Identifies the source port that generated the MAC-relay frame.
6	hopCount—Distance from the grand-master station, measured in station-to-station hops.
7	thisDelay, thatDelay, thisDelta, thisTime, thatTime, tockTime
8	Scaled integer representing intermediate local-time values.
9	7.0.4.Okata wasal kan asaktana
10	7.3.4 State machine routines
11	D: A 1.1:4:(
12	BigAddition(x, y)
13	Returns the sum of 128-bit $x$ and $y$ values.
14	Dequeue(queue)
15	Returns the next available frame from the specified queue.
16	frame—The next available frame.  NULL—No frame available.
17	
18	DivideHi(x, y)
19	Returns $(x/y) \times 2^{40}$ for integer values of x and y.
20	(This represents $x/y$ , when y is assumed to be a scaled-integer.
21	DuplexToRelay(pPtr, frame)
22	Computes the average link-delay, based on neighbor-syntonized timers.
23 24	The averaged link-delay value is added to the frame, which is then forwarded over the MAC-relay
25	Enqueue(queue)
26	Places the frame at the tail of the specified queue.
27	LongToBig(x)
28	Returns a sign-extended 128-bit version of value $x$ .
29	MIN(x, y)
30	Returns the minimum of $x$ and $y$ values.
31	MultiplyHi(x, y)
32	Returns $(x \times y) \times 2^{-40}$ for integer values of x and y.
33	(This represents $x \times y$ , when y is assumed to be a scaled-integer.
34	TimeSyncFrame(frame)
35	Checks the frame contents to identify timeSync frame.
36	TRUE—The frame is a timeSync frame.
37	FALSE—Otherwise.
38	
39	7.3.5 TimeSyncRxDuplex state machine table
40	
41	The TimeSyncRxDuplex state machine associates PHY-provided sync information with arriving timeSync
42	frames and forwards adjusted frames to the MAC-relay function, as illustrated in Table 7.2
43	

.

Table 7.2—TimeSyncRxDuplex state machine table

Current		Row	Next		
state	condition	Re	action	state	
START	(info = Dequeue(Q_RX_SYNC)) != NULL	1	// Summary of TimeSyncRxDuplexA() pPtr->rxSnapShot1 = pPtr->rxSnapShot0; pPtr->rxSnapShot0 = info.localTime; pPtr->rxSnapCount = info.frameCount;	PAIR	
	(frame = Dequeue(Q_RX_MAC)) != NULL	2	// Summary of TimeSyncRxDuplexB() fPtr = &duplexFrame count = (pPtr->rxFrameCount + 1) % COUNT; pPtr->rxFrameCount = fPtr->frameCount; wrong = (count != fPtr->frameCount);	TEST	
	_	3	currentTime = GetLocalTime(pPtr);	START	
TEST	!TimeSyncFrame(frame)	4	Enqueue(Q_MR_HOP, frame);	START	
	fPtr->hopCount == HOPS	5	_		
	wrong	6	_		
	_	7	rPtr = &(relayFrame);	PAIR	
PAIR	fPtr->frameCount == pPtr->rxSnapCount	8	// Summary of TimeSyncRxDuplexC() thatTime = fPtr->localTime; thisTime = pPtr->rxSnapShot1; pPtr->rxThisTxTime = thatTime; pPtr->rxThisRxTime = thisTime; tockTime = pPtr->txThisTock; recent = thisTime - pPtr->rxThisTime0 >= 3 * tockTime; remote = thisTime - pPtr->rxThisTime1 >= 8 * tockTime;	NEXT	
	_	9	_	START	
NEXT	recent && remote	10	// Summary of TimeSyncRxDuplexD() thisDelta = thisTime - pPtr->rxThisTime1; thatDelta = thatTime - pPtr->rxThatTime1; pPtr->rxRated = DivideHi(thisDelta, thatDelta); pPtr->rxThisTime1 = pPtr->rxThisTime0; pPtr->rxThatTime1 = pPtr->rxThatTime0; pPtr->rxThisTime0 = thisTime; pPtr->rxThatTime0 = thatTime;	LAST	
	_	11	_		

Table 7.2—TimeSyncRxDuplex state machine table

Current		W	Next		
state	condition	Row	action	state	
LAST	_	12	// Summary of TimeSyncRxRelayC() rPtr = &relayFrame localTime = pPtr->rxSnapShot1; roundTrip = localTime - pPtr->thatTxTime; turnRound = fPtr->localTime - fPtr->thatRxTime; cableDelay = MIN(0, roundTrip - MultiplyHi(turnRound, pPtr->rxRated)); SetRelayFrame(pPtr, rPtr); rPtr->grandTime = fPtr->grandTime + cableDelay; rPtr->localTime = localTime; rPtr->hopCount = fPtr->hopCount; Enqueue(Q_MR_HOP, relayFrame);	START	

- **Row 7.2-1:** Update snapshot values on timeSync frame arrival.
- Row 7.2-2: Initiate inspection of frames received from the lower-level MAC.
- Row 7.2-3: Wait for the next change-of-state.
- Row 7.2-4: The non-timeSync frames are passed through.
- Row 7.2-5: Discard obsolete timeSync frames.
- **Row 7.2-6:** Non-sequential frames are discarded.
- **Row 7.2-7:** Sequential timeSync frames are processed.
- **Row 7.2-8:** Inhibit processing when the frame and snap-shot counts are different.
- **Row 7.2-9:** Broadcast revised timeSync frames over the MAC-relay.
- Row 7.2-10: Periodic neighbor-timer ratings are performed.
- Row 7.2-11: To reduce computation loads, neighbor-timer ratings are infrequently performed.
- **Row 7.2-12:** The grand-master time is compensated by the timer-rate differences.

### 7.4 TimeSyncTxDuplex state machine

### 7.4.1 Function

The TimeSyncTxDuplex state machine is responsible for saving time parameters from relayed timedSync frames and forming timeSync frames for transmission over the attached link.

### 7.4.2 State machine definitions

### **NULL**

A constant indicating the absence of a value that (by design) cannot be confused with a valid value.

Enumerated values used to specify shared FIFO queue structures.

- Q\_MR\_HOP—The queue identifier associated with frames sent from the relay.
- Q\_TX\_MAC—The queue identifier associated with frames sent to the MAC.
- Q TX SYNC—The queue identifier associated with txSync, sent from the lower levels.

#### T10ms

A constant the represents a 10 ms value.

7.4.3 State machine variables	1 2
curentTime	3
A shared value representing current time. There is one instance of this variable for each station.	4
Within the state machines of this standard, this is assumed to have two components, as follows: <i>seconds</i> —An 8-bit unsigned value representing seconds.	5 6
fraction—An 40-bit unsigned value representing portions of a second, in units of 2 <sup>-40</sup> second. frame	7 8
The contents of a MAC-supplied frame.	9
info	10
A contents of a lower-level supplied time-synchronization poke indication, including the following: localTime—The value of currentTime associated with the last timeSync packet arrival. frameCount—The value of the like-named field within the last timeSync packet arrival.	11 12 13 14
port	15
A data structure containing port-specific information comprising the following: txSnapShot—The value of the info.time field saved from the last transmit-port poke indication. txSyncFrame—The value of the next to-be-transmitted timeSync frame.	16 17
txSeenTime—The currentTime value when the last timeSync frame was received.	18
txSentTime—The currentTime value when the last timeSync frame enqueued for transmission.	19
7.4.4 State machine routines	20 21 22
Dequeue(queue)	23
Returns the next available frame from the specified queue.	24
frame—The next available frame.	25
NULL—No frame available.	26
Enqueue(queue)	27
Places the frame at the tail of the specified queue.	28
StateToTimes(pPtr, frame)	29
Transfers the frame to the MAC, as specified by the C code of Annex F.	30
RelayToState(pPtr, frame)	31
Copies a high-preference MAC-relay frame to port storage, as specified by the C code of Annex F.	32
(Low preference MAC-relay frames are simply discarded.)	33 34
TimeSyncFrame(frame)	35
Checks the frame contents to identify timeSync frame.	36
TRUE—The frame is a timeSync frame.	37
FALSE—Otherwise.	38
	39
	40
	41
	42

# 7.4.5 TimeSyncTxDuplex state machine table

The TimeSyncTxDuplex state machine includes a media-dependent timeout, which effectively disconnects a clock-slave port in the absence of received timeSync frames, as illustrated in Table 7.3.

Table 7.3—TimeSyncTxDuplex state machine table

Current		W	Next	
state	condition	Row	action	state
START	(frame = Dequeue(Q_MR_HOP)) != NULL	1	_	SINK
	(currentTime – pPtr->txSentTime) > T10ms	2	pPtr->txLastTime = currentTime;	SEND
	(currentTime – pPtr->txTestTimer) > 4 * pPtr->txTickTime	3	// Summary of PreferenceTimeout() pPtr->txPreference.precedence = ONES; pPtr->txPreference.hopCount = 255; pPtr->txPreference.port = 255; pPtr->txTestTimer = currentTime;	START
	(info = Dequeue(Q_TX_SYNC)) != NULL	4	// Summary of TimeSyncTxRelayA() pPtr->txSnapShot = info.localTime; pPtr->txSnapCount = info.frameCount;	
	_	5	currentTime = GetLocalTime(pPtr);	
SINK	!TimeSyncFrame(frame)	6	RelayToMac(pPtr, frame);	START
	RelayToState(pPtr, frame) == TOP	7	pPtr->txTestTimer = currentTime;	
	_	8	_	
SEND	pPtr->txHopCount >= HOPS	9	_	START
		10	// Summary of TimeSyncTxRelayB() dPtr = &duplexFrame bothTimes = StateToGrand(pPtr, pPtr->txSnapShot); pPtr->txFrameCount = (pPtr->txSnapCount + 1) % COUNT; SetDuplexFrame(pPtr, dPtr); dPtr->hopCount = pPtr->txFrameCount; dPtr->frameCount = pPtr->txFrameCount; dPtr->grandTime = bothTimes.grandTime; dPtr->errorTime = bothTimes.errorTime; dPtr->localTime = pPtr->txSnapShot; dPtr->rxThatTxTime = pPtr->rxThisTxTime; dPtr->rxThatRxTime = pPtr->rxThisRxTime; Enqueue(Q_TX_MAC, duplexFrame);	

Row 7.3-1: Relayed frames are further checked before being processed.	1
Row 7.3-2: Transmit periodic timeSync frames.	2
<b>Row 7.3-3:</b> The absence of relayed timeSync frames forces a port-timeout update.	3
<b>Row 7.3-4:</b> Update snapshot values on timeSync frame departure.	4
<b>Row 7.3-5:</b> Wait for the next change-of-state.	5
D #36N ( 6 6 ) ( 11 1 1 1 1 1 1 1 1 1 1 1 1 1 1 1 1	6
<b>Row 7.3-6:</b> Non-timeSync frames are retransmitted in the standard fashion.	7
<b>Row 7.3-7:</b> Relevant timeSync parameters are saved for the next periodic transmission. <b>Row 7.3-8:</b> MAC-relay frames from non grand-master stations are discarded.	8 9
<b>Row 7.5-6:</b> MAC-letay frames from non grand-master stations are discarded.	10
Row 7.3-9: Discard obsolete timeSync frames.	10
Row 7.3-10: Form the next timeSync frame; enqueue this frame for immediate transmission.	12
10 W 7 to 10 1 orm the next times you frame, enqueue tims frame for immediate transmission.	13
	14
	15
	16
	17
	18
	19
	20
	21
	22
	23
	24
	25 26
	27
	28
	29
	30
	31
	32
	33
	34
	35
	36
	37
	38
	39
	40
	41 42
	42
	43
	45
	46
	47
	48
	49
	50
	51
	52
	53

## 8. Wireless state machines

NOTE—This clause is based on indirect knowledge of the 802.11v specifications, as interpreted by the author, and have not been reviewed by the 802.1 or 802.11v WGs. The intent was to provide a forum for evaluation of the media-independent MAC-relay interface, while also triggering discussion of 802.11v design details. As such, this clause is highly preliminary and subject to change.

### 8.1 Overview

This clause specifies the state machines that support wireless 802.11v-based bridges. The operations are described in an abstract way and do not imply any particular implementations or any exposed interfaces. There is not necessarily a one-to-one correspondence between the formal specification and the interfaces in any particular implementation.

## 8.2 Link-dependent indications

The wireless 802.11v TimeSync state machines are provided with snapshots of timeSync-frame reception and transmission times, as illustrated within the left-side port of Figure 8.1. These link-dependent indications can be different for bridge ports attached to alternative media, as illustrated by distinct dotted-line indications within the right-side port of Figure 8.1.

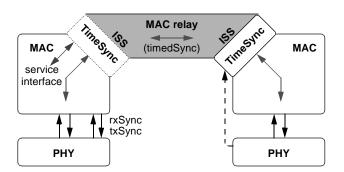


Figure 8.1—Radio interface model

The rxSync and txSync indications are localized communications between the MAC-and-PHY and are not directly visible to the a TimeSync state machines. Client-level interface parameters include the timing information, based on the formats illustrated within Figure 8.2.




Figure 8.2—Formats of wireless-dependent times

### 8.3 Service interface overview

A sequence of 802.11v TimeSync service interface actions is illustrated in Figure 8.3. A periodic trigger is assumed to initiate the initial MLME\_PRESENCE\_REQUEST.request action. Processing of the returned MLME\_PRESENCE\_REQUEST.confirm triggers the following MLME\_PRESENCE\_RESPONSE.request action. The sequence completes with the final MLME\_PRESENCE\_RESPONSE.confirm action.

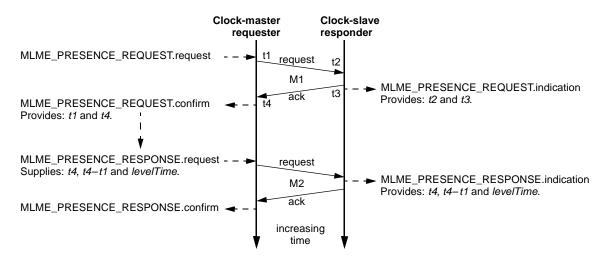


Figure 8.3—802.11v time-synchronization interfaces

The properties of these service interfaces are summarized below:

### MLME\_PRESENCE\_REQUEST.request

Generated periodically by the clock-master entity.

Triggers an M1.request, to update clock-slave resident timing parameters.

### MLME\_PRESENCE\_REQUEST.indication

Generated in response to receiving an M1.request message.

Provides t2 and t3 timing information to the clock-slave entity.

### MLME\_PRESENCE\_REQUEST.confirm

Generated after the M1.ack message is returned.

Provides time1 and time4 timing information to the clock-master entity.

### MLME PRESENCE RESPONSE.request

Generated shortly after processing a returned M1.ack message

Triggers an M1.request, to update clock-slave resident timing parameters.

### MLME\_PRESENCE\_RESPONSE.indication

Generated in response to receiving an M2.request message.

Provides time4, time4-time1, and levelTime information to the clock-slave entity.

### MLME\_PRESENCE\_RESPONSE.confirm

Generated after the M2.ack message is returned.

Confirms completion of the time-synchronization exchange.

8.4 TimeSyncRxRadio	state	machine
---------------------	-------	---------

# **8.4.1 Function**

1

2

6

7 8

9 10

11

12

13

14

15

16

17 18

19 20

21 22

23

24

25

26

27

28

29

30

31

32

33

34

35

36

37

38

39

40

41

42

43

44 45

46 47

48

49

50

51

52

53 54

4 5 The TimeSync

The TimeSyncRxRadio state machine consumes primitives provided by the MAC service interface and (in response) generates MAC-relay frames.

### 8.4.2 State machine definitions

NULL

A constant indicating the absence of a value that (by design) cannot be confused with a valid value. queue values

Enumerated values used to specify shared FIFO queue structures.

Q\_MR\_HOP—Queue identifier associated with MAC frames sent into the relay.

Q\_S1\_IND—Queue identifier for MLME\_PRESENCE\_REQUEST.indication parameters.

Q\_S2\_IND—Queue identifier for MLME\_PRESENCE\_RESPONSE.indication parameters.

### 8.4.3 State machine variables

args1

A set of values returned within the MLME\_PRESENCE\_REQUEST.indication service primitive:

fastTime2—A local-timer snapshot corresponding to the time of M1.request reception.

fastTime3—A local-timer snapshot corresponding to the time of M1.ack transmission.

args2

A set of values provided to the MLME\_PRESENCE\_RESPONSE.indication service primitive:

fastTime4—A neighbor-timer snapshot corresponding to the time of M1.ack reception.

fastTimed—A neighbor-timer snapshot corresponding to a time difference:

(M2.request transmission) – (M1.request transmission)

levelTime—Grand-master synchronized time at the fastTime4 neighbor-time snapshot.

curentTime

A shared value representing current time. There is one instance of this variable for each station.

Within the state machines of this standard, this is assumed to have two components, as follows:

seconds—An 8-bit unsigned value representing seconds.

fraction—An 40-bit unsigned value representing portions of a second, in units of 2<sup>-40</sup> second.

frame

The contents of a MAC-supplied frame.

port

A data structure containing port-specific information, including the following:

rxFastTime2—Saved args1.fastTime2 value.

rxFastTime3—Saved args1.fastTime3 value.

rxFastTime4—Saved args2.fastTime4 value.

rxFastTimed—Saved args2.fastTimed value.

rxLevelTime—Saved args2.levelTime value.

### 8.4.4 State machine routines

DequeueService(queue)

Returns service parameters from the specified queue.

args—The next available service parameters.

NULL—No frame available.

Enqueue(queue)

Places the frame at the tail of the specified queue.

*PonToRelay(pPtr)* 

Computes the average link-delay, based on neighbor-syntonized timers.

The averaged link-delay value is added to the frame, which is then forwarded over the MAC-relay.

### 8.4.5 TimeSyncRxRadio state table

The TimeSyncRxRadio state machine consumes MAC-provided service-primitive information and forwards adjusted frames to the MAC-relay function, as illustrated in Table 8.1.

Table 8.1—TimeSyncRxRadio state machine table

Current		W	Next		
state	condition	Row	action	state	
START	(req1 = Dequeue(Q_S1_IND)) != NULL	1	// Summary of TimeSyncRxRadio1Indicate() pPtr->rxTurnRound = req1.fastTime3 - req1.fastTime2;	WAIT	
	_	2	localTimes = RadioLocalTimes(pPtr);	START	
WAIT	(req2 = Dequeue(Q_S2_IND)) != NULL	3	// Summary of TimeSyncRxRadio2Indicate() rPtr = &(relayFrame); twice = req2.roundTrip - pPtr->rxTurnRound; moved = localTimes.ticksTime - req2.fastTime4; SetRelayFrame(pPtr, rPtr); rPtr->grandTime = RadioToGrand(req2.radioTime) + MultiplyHi((twice/2) + moved, RADIO_TIME); rPtr->localTime = localTimes.localTime; Enqueue(Q_MR_HOP, relayFrame);	START	
	_	4		_	

**Row 8.1-1:** Wait until indication parameters become available.

**Row 8.1-2:** Update snapshot values based on MLME\_PRESENCE\_REQUEST.indication parameters.

Row 8.1-3: Wait until indication parameters become available.

**Row 8.1-4:** Update snapshot values based on MLME\_PRESENCE\_RESPONSE.indication parameters. Based on those parameters, generate a timeSync frame for MAC-relay transmission.

	JggDvj20050416/D0.238 2007-03-11	WHITE PAPER CONTRIBUTION TO
1	8.5 TimeSyncTxRadio state machine	
2		
3	8.5.1 Function	
4		
5	The TimeSyncTxRadio state machine consumes MAC-relay fran	mes and (in response) generates calls to the
6	time-synchronization related MAC service interface.	
7		
8	8.5.2 State machine definitions	
9		
10	NULL	
11	A constant indicating the absence of a value that (by de-	sign) cannot be confused with a valid value.
12	queue values	
13	Enumerated values used to specify shared FIFO queue s	structures.
14	Q_MR_HOP—The queue identifier associated with	
15	O RX MAC—The queue identifier associated wit	•

### initions

- The queue identifier associated with MAC frames sent into the relay.
- Q\_RX\_MAC—The queue identifier associated with the received MAC frames.
- Q\_RX\_SYNC—The queue identifier associated with rxSync, sent from the lower levels.

### 8.5.3 State machine variables

20 args1

16

17

18 19

21

22

23

24

25

26

27

28

29

30

31

32

33

34

35

36 37

38 39

40

41

42 43

44 45

46

47

48

49

50

51

52

53 54 A set of values returned within the MLME\_PRESENCE\_REQUEST.confirm service primitive:

*time1*—A local-timer snapshot corresponding to the time of M1.request transmission.

time2—A local-timer snapshot corresponding to the time of M2.request reception.

args2

A set of values provided to the MLME\_PRESENCE\_REQUEST.request service primitive:

time1—The value of the previously returned args1.time1 value.

timed—The difference of previously returned values: args1.time4 - args1.time1.

levelTime—The value of grandTime associated with the returned args1.time1 timer.

*curentTime* 

A shared value representing current time. There is one instance of this variable for each station.

Within the state machines of this standard, this is assumed to have two components, as follows:

seconds—An 8-bit unsigned value representing seconds.

fraction—An 40-bit unsigned value representing portions of a second, in units of 2<sup>-40</sup> second.

frame

The contents of a MAC-supplied frame.

MLME\_PRESENCE\_REQUEST.request parameters unrelated to time-synchronization services.

MLME PRESENCE RESPONSE.request parameters unrelated to time-synchronization services. port

A data structure containing port-specific information for determining grandTime values.

### 8.5.4 State machine routines

Dequeue(queue)

Returns the next available frame from the specified queue.

*frame*—The next available frame.

NULL—No frame available.

EnqueueService(queue)

Places the service-interface parameters in the specified queue.

StateToTimes(pPtr, frame)

Transfers the non-timeSync frame to the MAC.

D. L. T. C. ( D. C. )	
RelayToState(pPtr, frame)	C A T
Copies a high-preference MAC-relay frame to port storage, as specified by the C code of	of Annex F.
(Low preference MAC-relay frames are simply discarded.)	
TimeSyncFrame(frame)	
Checks the frame contents to identify timeSync frame.	
TRUE—The frame is a timeSync frame.	
FALSE—Otherwise.	

### 8.5.5 TimeSyncTxRadio state table

NOTE—The following state machine is highly preliminary; sequence timeouts and grand-master selection code are not yet included.

The TimeSyncTxRadio state machine includes a media-dependent timeout, which effectively disconnects a clock-slave port in the absence of received timedSync frames, as illustrated in Table 8.2.

Table 8.2—TimeSyncTxRadio state table

Current		*	Next		
state	condition	Row	action	state	
START	(frame = Dequeue(Q_MR_HOP)) != NULL	1	_	SINK	
	(currentTime – pPtr->txSentTime) > T10ms	2	pPtr->txSentTime = currentTime;	SEND	
	(con1 = Dequeue(Q_S1_CON)) != NULL	3	// Summary of TimeSyncRxRadio1Confirm() pPtr->txSnapShot1 = con1.ticksTime1; pPtr->txRoundTrip = con1.ticksTime4 - con1.ticksTime1; phase2 = TRUE;	WAIT	
	(currentTime – pPtr->txTestTimer) > 4 * pPtr->txTickTime	4	// Summary of PreferenceTimeout() pPtr->txPreference.precedence = ONES; pPtr->txPreference.hopCount = 255; pPtr->txPreference.port = 255; pPtr->txTestTimer = currentTime;	START	
	_	5	localTimes = RadioLocalTimes(pPtr);		
SINK	!TimeSyncFrame(frame)	6	RelayToMac(pPtr, frame);	START	
	RelayToState(pPtr, frame) == TOP	7	pPtr->txTestTimer = currentTime;		
	_	8	_		
SEND	pPtr->txFrame.hopCount == HOPS	9	_	START	
	_	10	EnqueueService(Q_S1_REQ, reqArgs);	WAIT1	
WAIT1	phase2 == TRUE	11	// Summary of TimeSyncTxRadio2Request() lapseTime = localTimes.radioTime - pPtr->txSnapShot4; localTime = localTimes.localTime - MultiplyHi(lapseTime, RADIO_TIME); grandTimes = StateToGrand(pPtr, localTime); req2.ticksTime4 = pPtr->txRoundTrip; req2.roundTrip = pPtr->txRoundTrip; req2.levelTime = GrandToRadio(grandTimes.grandTime); req2.errorTime = grandTimes.errorTime; req2.precedence = pPtr->txPrecedence; req2.hopCount = pPtr->txHopCount; EnqueueService(Q_S2_REQ, req2);	WAIT2	
		12			

Table 8.2—TimeSyncTxRadio state table

Current		W	Next	
state	condition	Row	action	state
WAIT2	(args2 = Dequeue(Q_S2_CON)) == NULL	13	_	WAIT1
	_	14	_	START

- **Row 8.2-1:** Relayed frames are further checked before being processed.
- **Row 8.2-2:** Initiate periodic service-interface primitive calls.
- Row 8.2-4: The absence of relayed timeSync frames forces a port-timeout update.
- **Row 8.2-5:** Wait for the next change-of-state.
- **Row 8.2-6:** Non-timeSync frames are retransmitted in the standard fashion.
- **Row 8.2-7:** Relevant timeSync parameters are saved for the next periodic transmission.
- Row 8.2-8: MAC-relay frames from non grand-master stations are discarded.
- **Row 8.2-9:** Discard obsolete timeSync frames.
- Row 8.2-10: Transmit parameters through the MLME\_PRESENCE\_REQUEST.request interface.
- **Row 8.2-11:** Wait for parameters arriving through the MLME\_PRESENCE\_REQUEST.confirm interface.
- Row 8.2-12: Transmit parameters through the MLME\_PRESENCE\_RESPONSE.request interface.
- Row 8.2-13: Wait for parameters arriving through the MLME\_PRESENCE\_RESPONSE.confirm interface.
- Row 8.2-14: Confirm completion and continue.

## 9. Ethernet-PON state machines

NOTE—This clause is based on indirect knowledge of the Ethernet-PON specifications, as interpreted by the author, and have not been reviewed by the 802.1 or 802.3 WGs. The intent was to provide a forum for evaluation of the media-independent MAC-relay interface, while also triggering discussion of 802.3-PON design details. As such, the contents are highly preliminary and subject to change.

### 9.1 Overview

This clause specifies the state machines that support Ethernet-PON based bridges. The operations are described in an abstract way and do not imply any particular implementations or any exposed interfaces. There is not necessarily a one-to-one correspondence between the formal specification and the interfaces in any particular implementation.

### 9.1.1 Link-dependent indications

The TimeSyncPon state machines are provided with knowledge of network-local synchronized timers, as illustrated by the *localA* and *localB* timers within the left-side port of Figure 7.1. These link-dependent indications can be different for bridge ports attached to alternative media, as illustrated by distinct dotted-line indications on the right-side port of Figure 9.1.

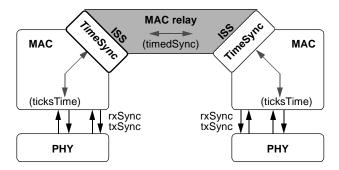


Figure 9.1—Ethernet-PON interface model

The *localTime* values are represented as timers that are incremented once every 16 ns interval, as illustrated on the left side of Figure 9.2. Each synchronized local timer is roughly equivalent to a 6-bit *sec* (seconds) field and a 26-bit *fraction* (fractions of second) field timer, as illustrated on the right side of Figure 9.2.




Figure 9.2—Format of PON-dependent times

The Ethernet-PON MAC is supplied with frame transmit/receive snapshots, but these are transparent-to and not-used-by the TimeSync state machine. Instead, these are used to synchronize the *ticksTime* values in associated MACs and the TimeSyncPon state machines have access to these synchronized *ticksTime* values.

# 9.2 timeSyncPon frame format

The timeSyncPon frames facilitate the synchronization of neighboring clock-master and clock-slave stations. The frame, which is normally sent at 10 ms intervals, includes time-snapshot information and the identity of the network's clock master, as illustrated in Figure 9.3. The gray boxes represent physical layer encapsulation fields that are common across Ethernet frames.

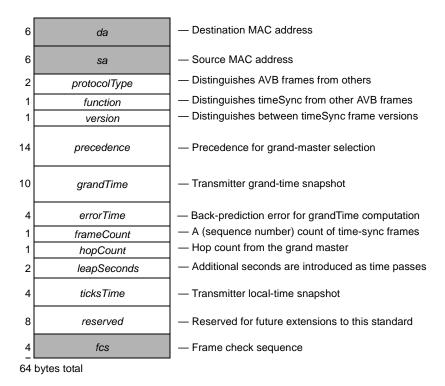


Figure 9.3—timeSyncPon frame format

The 48-bit *da* (destination address), 48-bit *sa* (source address) field, 16-bit *protocolType*, 8-bit *function*, 8-bit *version*, 14-byte *precedence*, 80-bit *grandTime*, 32-bit *errorTime*, 8-bit *hopCount*, and 16-bit *leapSeconds* field are specified in 6.3. The 8-bit *frameCount* field is specified in 6.3.

**9.2.1** *ticksTime*: A value representing local time in units of a 16 ns timer ticks, as illustrated in Figure 9.4.

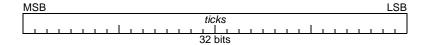


Figure 9.4—tickTime format

9.3 TimeSyncRxPon state machine	1
9.3.1 Function	2
The TimeSyncRxPon state machine is responsible for receiving MAC-supplied frames, converting their media-dependent parameters, and sending normalized MAC-relay frames. The sequencing of this state machine is specified by Table 9.1; details of the computations are specified by the C-code of Annex F.	4 5 6 7
9.3.2 State machine definitions	8
NULL A constant indicating the absence of a value that (by design) cannot be confused with a valid value.  queue values Enumerated values used to specify shared FIFO queue structures.  Q_MR_HOP—The queue identifier associated with MAC frames sent into the relay.	10 11 12 13 14 15
Q_RX_MAC—The queue identifier associated with the received MAC frames.  9.3.3 State machine variables	16 17 18
	19
frame The contents of a MAC-supplied frame.  port	20 21 22
A data structure containing port-specific information comprising the following:  *rxFrame*—The last received frame.  *rxFrameCount*—The value of frameCount within the last received frame.  *rxSyncFrame*—The value of the previously received timeSync frame.	23 24 25 26 27
9.3.4 State machine routines	28
Dequeue(queue)  Returns the next available frame from the specified queue.  frame—The next available frame.  NULL—No frame available.	30 31 32 33
Enqueue(queue) Places the frame at the tail of the specified queue.  PonToRelay(pPtr, frame) Computes the average link-delay, based on neighbor-syntonized timers. The averaged link-delay value is added to the frame, which is then forwarded over the MAC-relay.  TimeSyncFrame(frame)	34 35 36 37 38 39
Checks the frame contents to identify timeSync frame.  TRUE—The frame is a timeSync frame.  FALSE—Otherwise.	40 41 42 43 44
	45 46 47 48
	49 50 51 52 53

### 9.3.5 TimeSyncRxPon state machine table

The TimeSyncRxPon state machine associates PHY-provided sync information with arriving timeSync frames and forwards adjusted frames to the MAC-relay function, as illustrated in Table 7.2.

Table 9.1—TimeSyncRxPon state machine table

Current		W	Next		
state	condition	Row	action	state	
START	(frame = Dequeue(Q_RX_MAC)) != NULL	1	_	TEST	
	_	2	ponTimes = PonLocalTimes(pPtr);	START	
TEST	!TimeSyncFrame(frame)	3	Enqueue(Q_MR_HOP, frame);	START	
		4	// Summary of TimeSyncRxPon() rPtr = &relayFrame SetRelayFrame(pPtr, rPtr); lapseTime = ponTimes.ponTime - frame.ticksTime; rPtr->grandTime = frame.grandTime; rPtr->errorTime = frame.errorTime; rPtr->localTime = ponsTimes.localTime - MultiplyHi(lapseTime, PON_TIME); rPtr->hopCount = frame.hopCount; Enqueue(Q_MR_HOP, relayFrame);		

- **Row 9.1-1:** Initiate inspection of frames received from the lower-level MAC.
- **Row 9.1-2:** Wait for the next frame to arrive.
- **Row 9.1-3:** The non-timeSync frames are passed through.
- Row 9.1-4: Sequential timeSync frames are processed.

### 9.4 TimeSyncTxPon state machine

### 9.4.1 Function

The TimeSyncTxPon state machine is responsible for saving time parameters from relayed timedSync frames and forming timeSync frames for transmission over the attached link.

### 9.4.2 State machine definitions

**NULL** 

A constant indicating the absence of a value that (by design) cannot be confused with a valid value. queue values

Enumerated values used to specify shared FIFO queue structures.

- Q\_MR\_HOP—The queue identifier associated with frames sent from the relay.
- Q\_TX\_MAC—The queue identifier associated with frames sent to the MAC.

T10ms

A constant the represents a 10 ms value.

1 2	9.4.3 State machine variables
3	curentTime
4	A shared value representing current time. There is one instance of this variable for each station.
5 6	Within the state machines of this standard, this is assumed to have two components, as follows: seconds—An 8-bit unsigned value representing seconds.
7	fraction—An 40-bit unsigned value representing portions of a second, in units of 2 <sup>-40</sup> second.
8	frame
9	The contents of a MAC-supplied frame.
10	port
11	A data structure containing port-specific information comprising the following:
12	txSyncFrame—The value of the next to-be-transmitted timeSync frame.
13	txSeenTime—The currentTime value when the last timeSync frame was received.
14	tickTime
15	A shared value representing current time. There is one instance of this synchronized variable for
16	each port. This 32-bit counter is incremented once very 16 ns.
17	
18 19	9.4.4 State machine routines
20	
21	Dequeue(queue)
22	Returns the next available frame from the specified queue.
23	<ul><li>frame—The next available frame.</li><li>NULL—No frame available.</li></ul>
24	NOLL—No trame avanable. Enqueue(queue)
25	Places the frame at the tail of the specified queue.
26	StateToTimes(pPtr, frame)
27	Transfers the frame to the MAC, as specified by the C code of Annex F.
28	RelayToState(pPtr, frame, currentTime)
29	Copies a high-preference MAC-relay frame to port storage, as specified by the C code of Annex F.
30	(Low preference MAC-relay frames are simply discarded.)
31	TimeSyncFrame(frame)
32	Checks the frame contents to identify timeSync frame.
33	TRUE—The frame is a timeSync frame.
34	FALSE—Otherwise.
35	
36	
37 38	
39	
40	
41	
42	
43	
44	
45	
46	
47	
48	
49	
50	
51	

### 9.4.5 TimeSyncTxPon state machine table

The TimeSyncTxPon state machine includes a media-dependent timeout, which effectively disconnects a clock-slave port in the absence of received timeSyncPon frames, as illustrated in Table 9.2.

Table 9.2—TimeSyncTxPon state machine table

Current		W	Next	
state	condition	Row	action	state
START	(frame = Dequeue(Q_MR_HOP)) != NULL	1	_	SINK
	(currentTime – pPtr->txSentTime) > T10ms	2	pPtr->txLastTime = currentTime;	SEND
	(currentTime – pPtr->txTestTimer) > 4 * pPtr->txTickTime	3	// Summary of PreferenceTimeout() pPtr->txPreference.precedence = ONES; pPtr->txPreference.hopCount = 255; pPtr->txPreference.port = 255; pPtr->txTestTimer = currentTime;	START
	_	4	currentTime = GetLocalTime(pPtr);	
SINK	!TimeSyncFrame(frame)	5	RelayToMac(pPtr, frame);	START
	RelayToState(pPtr, frame) == TOP	6	pPtr->txTestTimer = currentTime;	
	_	7	_	
SEND	pPtr->txFrame.hopCount == HOPS	8	_	START
		9	// Summary of TimeSyncTxPon() dPtr = &ponFrame localTimes = PonLocalTimes(pPtr); grandTimes = StateToGrand(pPtr, localTime); SetPonFrame(pPtr, dPtr); dPtr->precedence = pPtr->txPrecedence; dPtr->hopCount = pPtr->txHopCount; dPtr->grandTime = bothTimes.grandTime; dPtr->errorTime = bothTimes.errorTime; dPtr->ticksTime = dualTimes.ticksTime; EnqueueService(Q_S2_REQ, ponFrame);	

- **Row 9.2-1:** Relayed frames are further checked before being processed.
- **Row 9.2-2:** Transmit periodic timeSync frames.
- **Row 9.2-3:** The absence of relayed timeSync frames forces a port-timeout update.
- Row 9.2-4: Wait for the next change-of-state.
- Row 9.2-5: Non-timeSync frames are retransmitted in the standard fashion.
- **Row 9.2-6:** Relevant timeSync parameters are saved for the next periodic transmission.
- **Row 9.2-7:** MAC-relay frames from non grand-master stations are discarded.
- **Row 9.2-8:** Discard obsolete timeSync frames.
- **Row 9.2-9:** Form the next timeSync frame and enqueue this frame for immediate transmission.

# **Annexes**

## Annex A

(informative)

# **Bibliography**

[B1] IEEE 100, The Authoritative Dictionary of IEEE Standards Terms, Seventh Edition. <sup>1</sup>

[B2] IEEE Std 802-2002, IEEE Standards for Local and Metropolitan Area Networks: Overview and Architecture.

[B3] IEEE Std 801-2001, IEEE Standard for Local and Metropolitan Area Networks: Overview and Architecture.

[B4] IEEE Std 802.1D-2004, IEEE Standard for Local and Metropolitan Area Networks: Media Access Control (MAC) Bridges.

[B5] IEEE Std 1394-1995, High performance serial bus.

[B6] IEEE Std 1588-2002, IEEE Standard for a Precision Clock Synchronization Protocol for Networked Measurement and Control Systems.

[B7] IETF RFC 1305: Network Time Protocol (Version 3) Specification, Implementation and Analysis, David L. Mills, March 1992<sup>2</sup>

[B8] IETF RFC 2030: Simple Network Time Protocol (SNTP) Version 4 for IPv4, IPv6 and OSI, D. Mills, October 1996.

<sup>&</sup>lt;sup>1</sup>IEEE publications are available from the Institute of Electrical and Electronics Engineers, 445 Hoes Lane, P.O. Box 1331, Piscataway, NJ 08855-1331, USA (http://standards.ieee.org/).

<sup>&</sup>lt;sup>2</sup>IETF publications are available via the World Wide Web at http://www.ietf.org.

# **Annex B**

(informative)

# **Time-scale conversions**

The synchronized value of *grandTime* (grand-master time) is based on the Precision Time Protocol (PTP). Time is measured in international seconds since the start of January 1, 1970 Greenwich Mean Time (GMT). Other representations of time can be readily derived from the values of *grandTime* and the communicated value of *leapSeconds*, as specified in Table B.1.

Table B.1—Time-scale conversions

Acronym	Name	Row	offset	Algorithm
PTP	Precision Time protocol	1	0	time = grandTime + offset;
GPS	global positioning satellite	2	-315 964 819	
UTC	Coordinated Universal Time	3	TBD	time = grandTime + offset - leapSeconds;
NTP	Network Time Protocol	4	+2 208 988 800	

NOTE—The PTP time is commonly used in POSIX algorithms for converting elapsed seconds to the ISO 8601-2000 printed representation of time of day.

# **Annex C**

(informative)

# **Bridging to IEEE Std 1394**

To illustrate the sufficiency and viability of the AVB time-synchronization services, the transformation of IEEE 1394 packets is illustrated.

# C.1 Hybrid network topologies

## C.1.1 Supported IEEE 1394 network topologies

This annex focuses on the use of AVB to bridge between IEEE 1394 domains, as illustrated in Figure C.1. The boundary between domains is illustrated by a dotted line, which passes through a SerialBus adapter station.

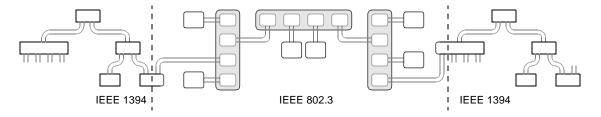


Figure C.1—IEEE 1394 leaf domains

## C.1.2 Unsupported IEEE 1394 network topologies

Another approach would be to use IEEE 1394 to bridge between IEEE 802.3 domains, as illustrated in Figure C.2. While not explicitly prohibited, architectural features of such topologies are beyond the scope of this working paper.

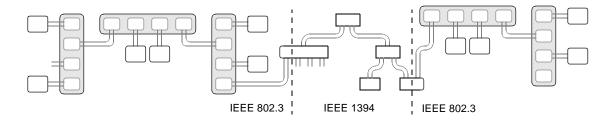


Figure C.2—IEEE 802.3 leaf domains

## C.1.3 Time-of-day format conversions

The difference between AVB and IEEE 1394 time-of-day formats is expected to require conversions within the AVB-to-1394 adapter. Although multiplies are involved in such conversions, multiplications by constants are simpler than multiplications by variables. For example, a conversion between AVB and IEEE 1394 involves no more than two 32-bit additions and one 16-bit addition, as illustrated in Figure C.3.

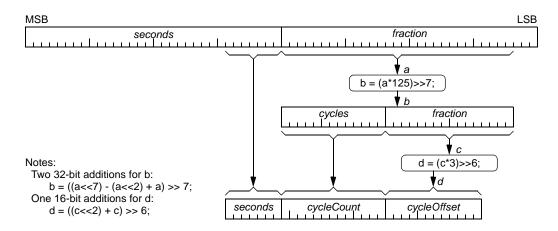


Figure C.3—Time-of-day format conversions

## C.1.4 Grand-master precedence mappings

Compatible formats allow either an IEEE 1394 or IEEE 802.3 stations to become the network's grand-master station. While difference in format are present, each format can be readily mapped to the other, as illustrated in Figure C.4:

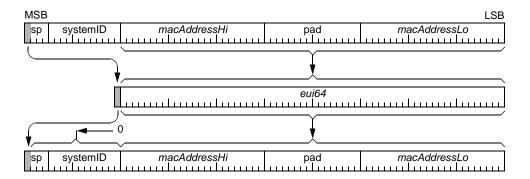


Figure C.4—Grand-master precedence mapping

## **Annex D**

(informative)

## Review of possible alternatives

## **D.1 Clock-synchronization alternatives**

NOTE—This tables has not been reviewed for considerable time and is thus believed to be inaccurate. However, the list is being maintained (until it can be updated) for its usefulness as talking points.

A comparison of the AVB and IEEE 1588 time-synchronization proposals is summarized in Table D.1.

Table D.1—Protocol comparison

Properties state		Row	Descriptions	
			AVB-SG	1588
timeSync MTU <= Ethernet MTU		1	yes	
No cascaded PLL whiplash		2	yes	
Number of frame types		3	1	> 1
Phaseless initialization sequencing		4	yes	no
Topology		5	duplex links	general
Grand-master precedence parameters		6	spanning-tree like	special
Rogue-frame settling time, per hop		7	10 ms	1 s
Arithmetic complexity	numbers	8	64-bit binary	2 x 32-bit binary
	negatives	9	2's complement	signed
Master transfer discontinuities	rate	10	gradual change	
	offset limitations	11	duplex-cable match sampling error	
Firmware friendly	no delay constraints	12	yes	
	n-1 cycle sampling	13	yes	
Time-of-day value precision	offset resolution	14	233 ps	
	overflow interval	15	136 years	

**Row 1:** The size of a timeSync frame should be no larger than an Ethernet MTU, to minimize overhead.

AVB-SG: The size of a timeSync frame is an Ethernet MTU.

1588: The size of a timeSync frame is (to be provided).

Row 2: Cascaded phase-lock loops (PLLs) can yield undesirable whiplash responses to transients.

AVB-SG: There are no cascaded phase-lock loops.

1588: There are multiple initialization phases (to be provided).

1	<b>Row 3:</b> There number of frame types should be small, to reduce decoding and processing complexities.
2	AVB-SG: Only one form of timeSync frame is used.
3 4	1588: Multiple forms of timeSync frames are used (to be provided).
5	Row 4: Multiple initialization phases adds complexity, since miss-synchronized phases must be managed.
6	AVB-SG: There are no distinct initialization phases.
7 8	1588: There are multiple initialization phases (to be provided).
9	Row 5: Arbitrary interconnect topologies should be supported.
10	AVB-SG: Topologies are constrained to point-to-point full-duplex cabling.
11	1588: Supported topologies include broadcast interconnects.
12 13	<b>Row 6:</b> Grand-master selection precedence should be software configurable, like spanning-tree parameters.
14	AVB-SG: Grand-master selection parameters are based on spanning-tree parameter formats.
15	1588: Grand-master selection parameters are (to be provided).
16 17	<b>Row 7:</b> The lifetime of rogue frames should be minimized, to avoid long initialization sequences.
18	AVB-SG: Rogue frame lifetimes are limited by the 10 ms per-hop update latencies.
19	1588: Rogue frame lifetimes are limited by (to be provided).
20	
21	Row 8: The time-of-day formats should be convenient for hardware/firmware processing.
22	AVB-SG: The time-of-day format is a 64-bit binary number.
23	1588: The time-of-day format is a (to be provided).
24	·
25	<b>Row 9:</b> The time-of-day negative-number formats should be convenient for hardware/firmware processing.
26	AVB-SG: The time-of-day format is a 2's complement binary number.
27	1588: The time-of-day format is a (to be provided).
28	·
29	Row 10: The rate discontinuities caused by grand-master selection changes should be minimal.
30	AVB-SG: Smooth rate-change transitions with a 2.5 second time constant is provided.
31	1588: (To be provided).
32	
33 34	<b>Row 11:</b> The time-of-day discontinuities caused by grand-master selection changes should be minimal. AVB-SG: Maximum time-of-day errors are limited by cable-length asymmetry and time-snapshot
35	errors.
36	1588: (To be provided).
37	1300. (10 be provided).
38	<b>Row 12:</b> Firmware friendly designs should not rely on fast response-time processing.
39	AVB-SG: Response processing time have no significant effect on time-synchronization accuracies.
40	1588: (To be provided).
41	· 1 /
42	Row 13: Firmware friendly designs should not rely on immediate or precomputed snapshot times.
43	AVB-SG: Snapshot times are never used within the current cycle, but saved for next-cycle transmission.
44	1588: (To be provided).
45	
46	Row 14: The fine-grained time-of-day resolution should be small, to facilitate accurate synchronization.
47	AVB-SG: The 64-bit time-of-day timer resolution is 233 ps, less than expected snapshot accuracies.
48	1588: (To be provided).
49	
50	Row 15: The time-of-day extent should be sufficiently large to avoid overflows within one's lifetime.
51	AVB-SG: The 64-bit time-of-day timer overflows once every 136 years.
52	1588: (To be provided).
53	

## **Annex E**

(informative)

# Time-of-day format considerations

To better understand the rationale behind the 'extended binary' timer format, various possible formats are described within this annex.

## E.1 Possible time-of-day formats

## E.1.1 Extended binary timer formats

The extended-binary timer format is used within this working paper and summarized herein. The 64-bit timer value consist of two components: a 40-bit *seconds* and 40-bit *fraction* fields, as illustrated in Figure 5.1.

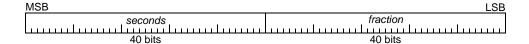


Figure 5.1—Global-time subfield format

The concatenation of 40-bit *seconds* and 40-bit *fraction* field specifies an 80-bit *time* value, as specified by Equation E.1.

$$time = seconds + (fraction / 2^{40})$$
 (E.1)  
Where:

*seconds* is the most significant component of the time value. *fraction* is the less significant component of the time value.

### E.1.2 IEEE 1394 timer format

An alternate "1394 timer" format consists of *secondCount*, *cycleCount*, and *cycleOffset* fields, as illustrated in Figure E.2. For such fields, the 12-bit *cycleOffset* field is updated at a 24.576MHz rate. The *cycleOffset* field goes to zero after 3171 is reached, thus cycling at an 8kHz rate. The 13-bit *cycleCount* field is incremented whenever *cycleOffset* goes to zero. The *cycleCount* field goes to zero after 7999 is reached, thus restarting at a 1Hz rate. The remaining 7-bit *secondCount* field is incremented whenever *cycleCount* goes to zero.




Figure E.2—IEEE 1394 timer format

### E.1.3 IEEE 1588 timer format

IEEE Std 1588-2002 timer format consists of seconds and nanoseconds fields components, as illustrated in Figure E.3. The nanoseconds field must be less than  $10^9$ ; a distinct sign bit indicates whether the time represents before or after the epoch duration.

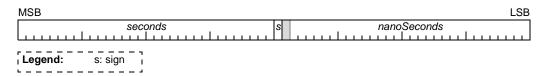


Figure E.3—IEEE 1588 timer format

### E.1.4 EPON timer format

The IEEE 802.3 EPON timer format consists of a 32-bit scaled nanosecond value, as illustrated in Figure E.4. This clock is logically incremented once each 16 ns interval.

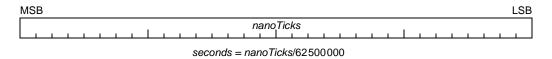


Figure E.4—EPON timer format

## Annex F

(informative)

## **C-code illustrations**

NOTE—This annex is provided as a placeholder for illustrative C-code. Locating the C code in one location (as opposed to distributed throughout the working paper) is intended to simplify its review, extraction, compilation, and execution by critical reviewers.

Also, placing this code in a distinct Annex allows the code to be conveniently formatted in 132-character landscape mode. This eliminates the need to truncate variable names and comments, so that the resulting code can be better understood by the reader.

This Annex provides code examples that illustrate the behavior of AVB entities. The code in this Annex is purely for informational purposes, and should not be construed as mandating any particular implementation. In the event of a conflict between the contents of this Annex and another normative portion of this standard, the other normative portion shall take precedence.

The syntax used for the following code examples conforms to ANSI X3T9-1995.

```
************************************
//
                                                                                        1
                                                                                                 1
                                                                                                          1
                                                                                                                   1
                                                                                        0
// NOTE--The following code is portable with respect to endian ordering,
// but (for clarity and simplicity) assumes availability of 64-bit integers.
#include <assert.h>
#include <stdio.h>
                                                                               // 1-byte unsigned integer
// typedef unsigned char
                           uint8 t:
// typedef unsigned short
                                                                               // 2-byte unsigned integer
                           uint16 t;
                                                                               // 4-byte unsigned integer
// typedef unsigned int
                           uint32 t;
// typedef unsigned long long uint64 t;
                                                                               // 8-byte unsigned integer
// typedef signed char
                           int8 t;
                                                                               // 1-byte signed integer
                                                                               // 2-byte signed integer
// typedef signed short
                           int16 t;
// typedef signed int
                                                                               // 4-byte signed integer
                           int32 t;
// typedef signed long long int64 t;
                                                                               // 8-byte signed integer
/// Revise the following timeSync frame parameters as the actual values become known
// Unique identifier values
#define AVB TYPE 0
                                                                               // The protocolType for AVB.
#define NEIGHBOR 0
                                                                               // Neighbor multicast address.
#define TIME SYNC 0
                                                                               // The timeSync function.
#define VERSION A 1
                                                                               // The timeSync version.
// Generic macro definitions
#define ABS(a) ((a) < 0 ? (-a) : (a))
                                                                               // Minimum value definition
#define BITS(type) (8 * sizeof(type))
#define CLIP \widehat{ATE}(x, y) ((x) > \widehat{ONE}+(y) ? \widehat{ONE}+(y) : ((x) < \widehat{ONE}-(y) ? \widehat{ONE}-(y) : (x)))
                                                                               // Clip within specified rate
#define CLIP_SIZE(x, \hat{y}) ((x) > (y) ? (y) : ((x) < (y) ? (y) : (\hat{x}))
                                                                               // Clip within specified value
                                                                               // Number of frameCount values
#define COUNT 256
#define FALSE 0
#define HOPS 255
                                                                               // Largest hop-count value
#define MASK(bits) (((uint64_t)1 << bits) - 1)</pre>
\#define MIN(a, b) ((a) > (b)^{-}? (b) : (a))
                                                                               // Minimum value definition
                                                                               // Scaled fraction for 1.0
#define ONE ((uint64 t)1 << 40)
#define PON TIME (DivideHi(16 * ((uint64 t)1 << 32), 1000000000))
#define PPM250 ((ONE * 250) / 1000000)
                                                                               // Scaled 250PPM fraction.
#define RADIO TIME DivideHi(1 << (32 - 9), 1000000000 >> 9)
                                                                               // Ratio radio-ns to localTime
#define T10ms (ONE / 100)
                                                                               // A 10ms error interval
#define TIMEOUT TRUE
#define TOP 0
#define TRUE 1
// Field extract/deposit definitions
#define FieldToSigned(fPtr, field) \
```

2

3

4

6

8

10

11

12

13

14

15 16

17

18 19

20

21

22 23

24

25

26

27

28

29

30

31

32

33

34

35

36

```
FrameToValue((uint8 t *)(&(fPtr->field)), sizeof fPtr->field, TRUE)
                                                                                          // Convert field to signed
#define FieldToUnsigned(fPtr, field) \
                                                                                                                                                2
FrameToValue((uint8 t *)(&(fPtr->field)), sizeof fPtr->field, FALSE)
                                                                                          // Convert field to unsigned
                                                                                                                                                3
#define BigToFrame(value, fPtr, field) \
ValueToFrame(value, (uint8 t *)(&(fPtr->field)), sizeof fPtr->field)
                                                                                          // Convert field to unsigned
                                                                                                                                                4
#define LongToFrame(value, \overline{f}Ptr, field) \
                                                                                                                                                5
ValueToFrame(LongToBig(value), (uint8 t *)(&(fPtr->field)), sizeof fPtr->field)
                                                                                                                                                6
typedef struct
                                                                                          // Double-precise integers
                                                                                          // Most-significant portion
   int64 t upper;
                                                                                                                                                8
   uint64 t lower;
                                                                                          // Less significant portion
                                                                                                                                                9
} BigNumber;
                                                                                                                                                10
typedef uint8 t
                 Boolean;
                                                                                                                                                11
typedef uint8 t Class;
typedef uint8 t
                 HopCount;
                                                                                                                                                12
typedef uint8 t
                 Port;
                                                                                                                                                13
typedef uint16 t Variance;
typedef int16 t LeapSeconds;
                                                                                                                                                14
typedef uint32 t ErrorTime;
                                                                                                                                                15
typedef uint32 t PonTime;
typedef uint32 t RadioTime;
                                                                                                                                                16
typedef int64 t LocalTime;
                                                                                                                                                17
typedef BigNumber GrandTime;
typedef BigNumber Precedence;
                                                                                          // Fields {priorities,clockID}
                                                                                                                                                18
typedef BigNumber Preference;
                                                                                          // Fields {precedence, hops, port}
                                                                                                                                                19
typedef struct
                                                                                                                                                20
                                                                                          // Double-precise integers
                                                                                                                                                21
   GrandTime grandTime:
                                                                                          // Grand-master synchronized
                                                                                          // Side-band error values
   LocalTime errorTime:
                                                                                                                                                22
} GrandTimes;
                                                                                                                                                23
typedef struct
                                                                                                                                                24
                                                                                          // Double-precise integers
                                                                                                                                                25
   LocalTime localTime:
                                                                                          // Local free-running
                                                                                          // Side-band error values
   RadioTime radioTime:
                                                                                                                                                26
} RadioTimes;
                                                                                                                                                27
typedef struct
                                                                                                                                                28
                                                                                          // Double-precise integers
                                                                                                                                                29
   LocalTime localTime:
                                                                                          // Local free-running
                                                                                          // PON media-dependent
   PonTime ponTime;
                                                                                                                                                30
} PonTimes;
                                                                                                                                                31
typedef struct
                                                                                          // Time-sync frame parameters
                                                                                                                                                32
                                                                                                                                                33
   uint8 t da[6];
                                                                                          // Destination address
                                                                                          // Source address
   uint8 t sa[6];
                                                                                                                                                34
   uint8 t protocolType[2];
                                                                                          // Protocol identifier
                                                                                                                                                35
                                                                                          // Identifies timeSync frame
   uint8 t function[1];
   uint8 t version[1];
                                                                                          // Specific format identifier
                                                                                                                                                36
   uint8 t precedence[14];
                                                                                          // Grand-master precedence
                                                                                                                                                37
                                                                                          // Grand-master time (for last frame)
   uint8 t grandTime[10];
```

#### JggDvj20050416/D0.238, 2007-03-11 WHITE PAPER CONTRIBUTION TO AVB BRIDGING uint8 t errorTime[4]; // Cumulative GM-time errors uint8 t sourcePort[1]; // Transmit count (sequence number) uint8 t hopCount[1]; // Hop-count from the grand master uint8 t leapSeconds[2]; // Leap seconds compensation // Transmitted timeSync time uint8 t localTime[6]; uint8 t tockTxTime[6]; // Opposite-link transmit time } TimeSyncRelay; typedef struct // Sequential consistency check uint8 t frameCount; GrandTime grandTime; // Received grand-master time } ClockInfoReq; typedef struct uint8 t infoCount; // Sequential consistency check GrandTime grandTime; // Grand-master time } ClockInfoRes; typedef struct // Sequential consistency check uint8 t frameCount; LocalTime localTime; // Station-local time } DuplexRxInfo; typedef struct uint8 t frameCount; // Sequential consistency check LocalTime localTime: // Station-local time } DuplexTxInfo; typedef struct // Time-svnc frame parameters uint8 t da[6]; // Destination address uint8 t sa[6]; // Source address // Protocol identifier uint8 t protocolType[2]; uint8 t function[1]; // Identifies timeSync frame uint8 t version[1]; // Specific format identifier uint8 t precedence[14]; // Grand-master precedence uint8 t grandTime[10]; // Grand-master time (for last frame) uint8 t errorTime[4]; // Cumulative GM-time errors uint8 t frameCount[1]; // Transmit count (sequence number) uint8 t hopCount[1]; // Hop-count from the grand master uint8 t leapSeconds[2]; // Leap seconds compensation uint8 t localTime[6]; // Transmitted timeSync time // Opposite-link transmit time uint8 t thatTxTime[6]; uint8 t thatRxTime[6]; // Opposite-link received time uint8 t fcs[4]; // CRC integrity check } TimeSyncDuplex; typedef struct // Time-sync frame parameters

uint8 t da[6];

// Destination address

2

3

4

5 6

8

9 10

11

12

13 14

15 16

17

18

19 20

21

22

23 24

25

26

27

28

29

30

31

32

33

34

35

#### JggDvj20050416/D0.238, 2007-03-11 WHITE PAPER CONTRIBUTION TO AVB BRIDGING // Source address uint8 t sa[6]; // Protocol identifier uint8 t protocolType[2]; 2 uint8 t function[1]; // Identifies timeSync frame 3 uint8 t version[1]; // Specific format identifier uint8 t precedence[14]; // Grand-master precedence 4 uint8 t grandTime[10]; // Grand-master time (for last frame) 5 // Cumulative GM-time errors uint8 t errorTime[4]; uint8 t frameCount[1]; // Transmit count (sequence number) 6 uint8 t hopCount[1]; // Hop-count from the grand master uint8 t leapSeconds[2]; // Leap seconds compensation uint8 t ticksTime[4]; // Transmitted timeSync time 8 uint8\_t unused[8]; // Opposite-link transmit time 9 uint8 t fcs[4]; // CRC integrity check } TimeSyncPon; 10 11 typedef struct 12 13 uint32 t ticksTime2; // Received snapshot uint32 t ticksTime3; // Transmit snapshot 14 } RadioInfo1Ind; 15 typedef struct 16 17 uint32 t ticksTime1; // Transmit snapshot // Received snapshot uint32 t ticksTime4; 18 } RadioInfo1Con; 19 typedef struct 20 21 uint32 t ticksTime4: // Received snapshot // Duration snapshot uint32 t roundTrip; 22 GrandTime levelTime; // Grand-master like 23 ErrorTime errorTime; // Grand-master error Precedence precedence: // Grand-master error 24 // Grand-master error HopCount hopCount; 25 } RadioInfo2Req; 26 // Port entity state typedef struct 27 macAddress: // MAC address of the port uint64 t 28 uint8 T portID; // Destinctive port identifier 29 BigNumber txPrecedence: // Grand-master preference // Next hop-count value uint8 t txHopCount: 30 LocalTime txTestTimer: // Relay-frame received time 31 LocalTime txThisTock: // Relav-frame tock-time // Relay-frame tock-time LocalTime txThatTock: 32 // Clock-master's tockTime LocalTime txTockTime; 33 LocalTime txPastTime: // Back-interpolation time BigNumber // Grand-master preference txPreference: 34 // Recent grandTime rating LocalTime txGrandRate0; 35

// Remote grandTime rating

// Recent errorTime rating

// Remote errotTime rating

// Recent grandTime endpoint

LocalTime

LocalTime

LocalTime

GrandTime

txGrandRate1:

txErrorRate0:

txErrorRate1;

txGrandTime0:

36

-99,	,		
GrandTime	<pre>txGrandTime1;</pre>	// Remote grandTime midpoint	1
LocalTime	txLocalTime0;	// Recent localTime endpoint	•
LocalTime	txLocalTime1;	// Remote localTime midpoint	2
LocalTime	<pre>txErrorTime0;</pre>	// Recent errorTime endpoint	3
LocalTime	txErrorTime1;	// Remote errorTime midpoint	
} PortData;	,	,,	4
,			5
typedef struct		// Port entity state	6
{			
uint64_t	macAddress;	// MAC address of the port	7
uint8_t	portID;	// Destinctive port identifier	8
BigNumber	<pre>txPrecedence;</pre>	// Grand-master preference	
uint8_t	txHopCount;	// Next hop-count value	9
LocalTime	txTestTimer;	// Relay-frame received time	10
LocalTime	txThisTock;	// Relay-frame tock-time	
LocalTime	txThatTock;	// Relay-frame tock-time	11
LocalTime	txTockTime;	// Clock-master's tockTime	12
LocalTime	txPastTime;	// Back-interpolation time	
BigNumber	txPreference;	// Grand-master preference	13
LocalTime	txGrandRate0;	// Recent grandTime rating	14
LocalTime	txGrandRate1;	// Remote grandTime rating	
LocalTime	txErrorRate0;	// Recent errorTime rating	15
LocalTime	txErrorRate1;	// Remote errotTime rating	16
GrandTime	txGrandTime0;	// Recent grandTime endpoint	
GrandTime	txGrandTime1;	// Remote grandTime midpoint	17
LocalTime LocalTime	txLocalTime0;	// Recent localTime endpoint	18
LocalTime	<pre>txLocalTime1; txErrorTime0;</pre>	<pre>// Remote localTime midpoint // Recent errorTime endpoint</pre>	19
LocalTime	txErrorTime1;	// Remote errorTime midpoint	
LOCATITILE	CXELLOLLIMEL;	// Remote effortime maporite	20
LocalTime	rxSnapShot0;	// This frame's arrival time	21
LocalTime	rxSnapShot1;	// Past frame's arrival time	
Precedence	rxPrecedence;	// Station's precedence	22
uint8 t	rxFrameCount;	// Clock-master frameCount	23
<pre>} PortDataClock;</pre>			
			24
typedef struct		// Port entity state	25
{			26
uint64_t	macAddress;	// MAC address of the port	
uint8_t	portID;	// Destinctive port identifier	27
BigNumber	txPrecedence;	// Grand-master preference	28
uint8_t	txHopCount;	// Next hop-count value	
LocalTime	txTestTimer;	// Relay-frame received time	29
LocalTime	txThisTock;	// Relay-frame tock-time	30
LocalTime LocalTime	txThatTock;	// Relay-frame tock-time	
	txTockTime;	// Clock-master's tockTime	31
LocalTime	<pre>txPastTime; txPreference;</pre>	// Back-interpolation time	32
BigNumber LocalTime	txGrandRate0;	<pre>// Grand-master preference // Recent grandTime rating</pre>	33
LocalTime	txGrandRate1;	// Remote grandTime rating	
LocalTime	txErrorRate0;	// Recent errorTime rating	34
LocalTime	txErrorRate1;	// Remote errotTime rating	35
GrandTime	txGrandTime0;	// Recent grandTime endpoint	
GrandTime	txGrandTime1;	// Remote grandTime midpoint	36
LocalTime	txLocalTime0;	// Recent localTime endpoint	37
	,	,, 1000111md Chapolic	51

3ggDVJ20030410/D	0.230, 2007-03-11	WHITE PAPER CONTRIBUTION TO AVE BRIDGING	
LocalTime	<pre>txLocalTime1;</pre>	// Remote localTime midpoint	1
LocalTime	txErrorTime0;	// Recent errorTime endpoint	2
LocalTime	txErrorTime1;	// Remote errorTime midpoint	2
Localtime	txerrorilmei;	// Remote erroriime miapoint	3
LocalTime	txSnapShot;	// Transmit frame snapshot	4
uint8 t	<pre>txFrameCount;</pre>	// The timeSync frame count.	
uint8 <sup>—</sup> t	txSnapCount;	// The indication's frameCount	5
uint8 t	rxSnapCount;	// The indication's frameCount	6
uint8 t	rxFrameCount;	// The timeSync's frameCount	
LocalTime	rxSnapShot0;	// This frame's arrival time	7
LocalTime	rxSnapShot1;	// Past frame's arrival time	8
LocalTime	rxThisTxTime;	// Frame transmission time	
LocalTime	rxThisRxTime;	// Frame reception time	9
LocalTime	rxThisTime0;	// Same as rxSnapShot[n-2]	10
LocalTime	rxThatTime0;	// Same as frame.localTime[n-2]	
LocalTime	rxThisTime1;	// Same as rxSnapShot[n-1]	11
LocalTime	rxThatTime1;	// Same as frame.localTime[n-1]	12
uint64 t	rxRated;	// Rate difference from neighbor	
} PortDataDuple		// Nate difference from herginor	13
,	,		14
typedef struct		// Port entity state	
{			15
uint64_t	<pre>macAddress;</pre>	// MAC address of the port	16
uint8_t	portID;	// Destinctive port identifier	17
BigNumber	txPrecedence;	// Grand-master preference	
uint8_t	txHopCount;	// Next hop-count value	18
LocalTime	txTestTimer;	// Relay-frame received time	19
LocalTime	txThisTock;	// Relay-frame tock-time	
LocalTime	txThatTock;	// Relay-frame tock-time	20
LocalTime	txTockTime;	// Clock-master's tockTime	21
LocalTime	txPastTime;	// Back-interpolation time	
BigNumber LocalTime	<pre>txPreference; txGrandRate0;</pre>	<pre>// Grand-master preference // Recent grandTime rating</pre>	22
LocalTime	txGrandRate1;	// Remote grandTime rating	23
LocalTime	txErrorRate0;	// Recent errorTime rating	
LocalTime	txErrorRate1;	// Remote errotTime rating	24
GrandTime	txGrandTime0;	// Recent grandTime endpoint	25
GrandTime	txGrandTime1;	// Remote grandTime midpoint	
LocalTime	txLocalTime0;	// Recent localTime endpoint	26
LocalTime	txLocalTime1;	// Remote localTime midpoint	27
LocalTime	txErrorTime0;	// Recent errorTime endpoint	
LocalTime	txErrorTime1;	// Remote errorTime midpoint	28
LOCATITILE	CABITOTITMET,	// Nemote errorrine midpoint	29
LocalTime	<pre>txLocalTime;</pre>	// Normalized standard time	30
PonTime	txPonTime;	// Media-dependent time	
<pre>} PortDataPon;</pre>	,	7,	31
,			32
typedef struct		// Port entity state	
{			33
`uint64_t	<pre>macAddress;</pre>	// MAC address of the port	34
uint8_t	portID;	// Destinctive port identifier	35
BigNumber	txPrecedence;	// Grand-master preference	
uint8_t	txHopCount;	// Next hop-count value	36
LocalTime	txTestTimer;	// Relay-frame received time	37
LocalTime	txThisTock;	// Relay-frame tock-time	31

```
LocalTime
                    txThatTock:
                                                                                            // Relay-frame tock-time
                                                                                            // Clock-master's tockTime
    LocalTime
                    txTockTime:
                                                                                                                                                   2
                                                                                            // Back-interpolation time
    LocalTime
                    txPastTime:
                   txPreference:
                                                                                            // Grand-master preference
                                                                                                                                                   3
    BiaNumber
                                                                                            // Recent grandTime rating
    LocalTime
                   txGrandRate0:
                                                                                                                                                   4
    LocalTime
                    txGrandRate1:
                                                                                            // Remote grandTime rating
    LocalTime
                   txErrorRate0:
                                                                                            // Recent errorTime rating
                                                                                                                                                   5
    LocalTime
                   txErrorRate1:
                                                                                            // Remote errotTime rating
                                                                                                                                                   6
                                                                                            // Recent grandTime endpoint
    GrandTime
                   txGrandTime0;
                   txGrandTime1:
                                                                                            // Remote grandTime midpoint
    GrandTime
                                                                                            // Recent localTime endpoint
    LocalTime
                   txLocalTime0:
                                                                                                                                                   8
    LocalTime
                    txLocalTime1;
                                                                                            // Remote localTime midpoint
    LocalTime
                   txErrorTime0:
                                                                                            // Recent errorTime endpoint
                                                                                                                                                   9
                                                                                            // Remote errorTime midpoint
    LocalTime
                   txErrorTime1;
                                                                                                                                                   10
                                                                                            // Saved ticksTime1
    RadioTime
                    txSnapShot1;
                                                                                                                                                   11
                                                                                            // Saved ticksTime4-ticksTime1
    RadioTime
                   txRoundTrip;
                                                                                                                                                   12
                                                                                            // Turn-round delay times
    RadioTime
                   rxTurnRound;
                                                                                            // Saved ticksTime4
    RadioTime
                    txSnapShot4;
                                                                                                                                                   13
    RadioTime
                    rxRoundTrip;
                                                                                            // Saved ticksTime4-ticksTime1
                                                                                                                                                   14
} PortDataRadio;
                                                                                                                                                   15
// Basic interface routines
                                                                                                                                                   16
               TimeSyncRxClockA(PortDataClock *, ClockInfoReg);
Boolean
                                                                                            // Check frame's validity
TimeSyncRelay TimeSyncRxClockB(PortDataClock *, ClockInfoReq);
                                                                                            // Generate MAC-relay frame
                                                                                                                                                   17
               TimeSyncTxClock(PortDataClock *, uint8 t);
ClockInfoRes
                                                                                            // Clock-slave updates
                                                                                                                                                   18
Boolean
               RelayToState(PortData *, TimeSyncRelay);
                                                                                            // Standard interpolation
                                                                                                                                                   19
                                                                                            // Sets precedence to worst
biov
               PreferenceTimeout(PortData *pPtr);
                                                                                                                                                   20
biov
               TimeSvncRxDuplexA(PortDataDuplex *, DuplexRxInfo);
                                                                                                                                                   21
Boolean
               TimeSyncRxDuplexB(PortDataDuplex *, TimeSyncDuplex);
                                                                                                                                                   22
               TimeSyncRxDuplexC(PortDataDuplex *, TimeSyncDuplex);
TimeSyncRxDuplexD(PortDataDuplex *, TimeSyncDuplex);
Boolean
void
                                                                                                                                                   23
TimeSvncRelav
               TimeSyncRxDuplexE(PortDataDuplex *, TimeSyncDuplex);
                                                                                                                                                   24
               TimeSyncTxDuplex(PortDataDuplex *, TimeSyncDuplex *);
void
               SetDuplexFrame(PortData *, TimeSvncDuplex *);
void
                                                                                                                                                   25
                                                                                                                                                   26
               TimeSyncRxRadio1Indicate(PortDataRadio *, RadioInfo1Ind);
void
TimeSyncRelay TimeSyncRxRadio2Indicate(PortDataRadio *, RadioInfo2Req);
                                                                                                                                                   27
               TimeSyncTxRadio1Confirm(PortDataRadio *, RadioInfo1Con);
void
                                                                                                                                                   28
RadioInfo2Req TimeSyncTxRadio2Request(PortDataRadio *);
                                                                                                                                                   29
TimeSyncRelay TimeSyncRxPon(PortDataPon *, TimeSyncPon);
                                                                                            // For Ethernet-PON
                                                                                                                                                   30
TimeSyncPon
               TimeSyncTxPon(PortDataPon *);
void
               SetPonFrame(PortData *, TimeSvncPon *);
                                                                                                                                                   31
                                                                                                                                                   32
GrandTimes
                                                                                            // localTime=>grandTime
               StateToGrand(PortData *, LocalTime);
                                                                                            // Set relay'd timeSync
void
               SetRelayFrame(PortData *, TimeSyncRelay *);
                                                                                                                                                   33
PonTimes
                                                                                            // Get localTime/ticksTime
               PonLocalTimes(PortDataPon *);
                                                                                                                                                   34
                                                                                   // Get localTime/ticksTime
RadioTimes
              RadioLocalTimes(PortDataRadio *);
LocalTime
               GetLocalTime(PortData *);
                                                                                            // Get localTime
                                                                                                                                                   35
                                                                                                                                                   36
// A minimalist double-width integer library
                                                                                                                                                   37
```

```
1
BigNumber
              BigAddition(BigNumber, BigNumber);
int
              BigCompare(BigNumber, BigNumber);
                                                                                                                                         2
BigNumber
              BigShift(BigNumber, int8 t);
                                                                                                                                         3
BigNumber
              BigSubtract (BigNumber, BigNumber);
int64 t
              MultiplyHi(uint64 t, int32 t);
                                                                                                                                         4
int64 t
              DivideHi(int64 t, int64 t);
                                                                                                                                         5
// Other routines
                                                                                                                                         6
              FieldsToPrecedence(uint8 t, uint8 t, uint16 t, uint8 t, uint64 t);
Precedence
BigNumber
              FrameToValue(uint8 t *, uint16 t, Boolean);
              FormPreference (BigNumber, uint8 t, uint8 t);
BigNumber
                                                                                                                                         8
BigNumber
              LongToBig(LocalTime);
                                                                                                                                         9
Port
              PreferenceToPort (Preference);
HopCount
              PreferenceToHops(Preference);
                                                                                                                                         10
              ValueToFrame (BigNumber, uint8 t *, uint16 t);
void
                                                                                                                                         11
GrandTime
              LevelToGrand(GrandTime);
GrandTime
              GrandToLevel(GrandTime);
                                                                                                                                         12
                                                                                                                                         13
                                                                                                                                         14
// Standard routines, called by corresponding state machines.
                                                                                                                                         15
16
// Sets common state to allow grandTime values to be back-interpolated
                                                                                                                                         17
   Arguments:
      pPtr
//
            - associated state-maintaining data structure
                                                                                                                                         18
//
      rxFrame - MAC-relay frame contents
                                                                                                                                         19
Boolean
RelayToState(PortData *pPtr, TimeSyncRelay rxFrame)
                                                                                                                                         20
                                                                                                                                         21
   TimeSvncRelav *rxPtr:
    Preference sentPreference, bestPreference;
                                                                                                                                         22
    Precedence precedence;
                                                                                                                                         23
   GrandTime grandTime:
   LocalTime currentTime, localTime, errorTime, thisDelta0, thisDelta1, myLocalTime;
                                                                                                                                         24
   LocalTime grandDelta, grandRated, errorRated;
                                                                                                                                         25
   LocalTime thisTock, thatTock, tockTime;
   uint8 t hopCount, newHops, oldHops, sourcePort;
                                                                                                                                         26
   Boolean best, none, same;
                                                                                                                                         27
   assert(pPtr != NULL);
                                                                                                                                         28
   rxPtr = &rxFrame;
                                                                                                                                         29
   sourcePort = FieldToUnsigned(rxPtr, sourcePort).lower;
                                                                                      // Source-port value
                                                                                                                                         30
   hopCount = FieldToUnsigned(rxPtr, hopCount).lower;
                                                                                      // Hop-count parameter
                                                                                                                                         31
   precedence = FieldToUnsigned(rxPtr, precedence);
                                                                                      // GM precedence value
                                                                                      // Grand-master time value
   grandTime = FieldToSigned(rxPtr, grandTime);
                                                                                                                                         32
    errorTime = FieldToUnsigned(rxPtr, errorTime).lower;
                                                                                      // Grand-master error value
                                                                                                                                         33
   localTime = FieldToSigned(rxPtr, localTime).lower;
                                                                                      // Neighbor-local time value
    thatTock = FieldToSigned(rxPtr, tockTxTime).lower;
                                                                                      // Neighbor-local time value
                                                                                                                                         34
                                                                                      // Current localTime value
   currentTime = GetLocalTime((PortData *)pPtr);
                                                                                                                                         35
   sentPreference = FormPreference(precedence, hopCount, sourcePort);
                                                                                      // Received port precedence
                                                                                                                                         36
   bestPreference = pPtr->txPreference;
                                                                                      // Previous best precedence
                                                                                                                                         37
   same = (PreferenceToPort(bestPreference) == sourcePort);
                                                                                      // This was preferred port
```

```
best = (BiqCompare(sentPreference, bestPreference) <= 0) && (hopCount != HOPS);</pre>
                                                                                          // This port is preferred
   none = (PreferenceToHops(bestPreference) == HOPS);
                                                                                         // Obsolete hop count
                                                                                                                                               2
   if (!same && !best && !none)
                                                                                         // Not-higher preference
       return(!TOP);
                                                                                         // updates are ignored
                                                                                                                                               3
                                                                                                                                               4
   oldHops = PreferenceToHops(bestPreference);
                                                                                          // Previous hopCount value
    pPtr->txPreference = sentPreference;
                                                                                         // Update the preference
                                                                                                                                               5
   newHops = PreferenceToHops(bestPreference);
                                                                                         // Updated hopCount value
                                                                                                                                               6
                                                                                          // Timeout reset from now
   pPtr->txTestTimer = myLocalTime;
                                                                                         // Normal operation yields
   if (newHops <= oldHops)
                                                                                                                                               8
                                                                                         // hop-count from source
       pPtr->txHopCount = newHops + 1;
                                                                                         // Apparent looping forces
                                                                                                                                               9
                                                                                         // accelerated aging
       pPtr->txHopCount = MIN(HOPS, newHops + 1 + (HOPS + newHops) / 2);
                                                                                                                                               10
                                                                                         // Neighbor-local time value
   pPtr->txThatTock = thatTock;
                                                                                         // Neighbor-local time value
   thisTock = pPtr->txThisTock;
                                                                                                                                               11
   pPtr->txTockTime = tockTime = (2 * (thisTock + MIN(thisTock, thatTock)));
                                                                                         // Interpolation-rate update
                                                                                                                                               12
   pPtr->txPastTime = tockTime - (pPtr->txThisTock + pPtr->txThatTock) / 2;
                                                                                         // Past interpolation delay
                                                                                                                                               13
    thisDelta0 = (localTime - pPtr->txLocalTime0);
                                                                                                                                               14
    thisDelta1 = (localTime - pPtr->txLocalTime1);
   if (thisDelta0 > (tockTime - thisTock) && thisDelta1 > 2 * tockTime)
                                                                                         // Minimum sampling interval
                                                                                                                                               15
                                                                                                                                               16
       pPtr->txLocalTime1 = pPtr->txLocalTime0;
                                                                                         // Saved localTime[n-1]
       pPtr->txGrandTime1 = pPtr->txGrandTime0;
                                                                                         // Saved grandTime[n-1]
                                                                                                                                               17
                                                                                         // Saved errorTime[n-1]
       pPtr->txErrorTime1 = pPtr->txErrorTime0;
                                                                                                                                               18
                                                                                         // Saved grandRate[n-1]
       pPtr->txGrandRate1 = pPtr->txGrandRate0;
       pPtr->txErrorRate1 = pPtr->txErrorRate0;
                                                                                         // Saved errorRate[n-1]
                                                                                                                                               19
                                                                                                                                               20
        grandDelta = BigSubtract(grandTime, pPtr->txGrandTime0).lower;
                                                                                         // The grandTime advance
        grandRated = DivideHi(grandDelta, thisDelta0);
                                                                                         // Baseline grandRate[n]
                                                                                                                                               21
                                                                                         // In-bound grandRate[n]
       pPtr->txGrandRate0 = CLIP RATE(grandRated, PPM250);
                                                                                                                                               22
        errorRated = DivideHi(errorTime - pPtr->txErrorTime0, thisDelta0);
                                                                                         // Baseline errorRate[n]
       pPtr->txErrorRate0 = errorRated:
                                                                                         // In-bound errorRate[n]
                                                                                                                                               23
                                                                                                                                               24
                                                                                         // Saved grandTime[n]
       pPtr->txGrandTime0 = grandTime;
       pPtr->txLocalTime0 = localTime;
                                                                                         // Saved localTime[n]
                                                                                                                                               25
       pPtr->txErrorTime0 = errorTime;
                                                                                         // Saved errorTime[n]
                                                                                                                                               26
   return(TOP);
                                                                                                                                               27
                                                                                                                                               28
// Checks for standard clock-master sequence-count consistency
                                                                                                                                               29
    Arguments:
                                                                                                                                               30
      pPtr - associated state-maintaining data structure
//
       infoReg - clock-master inormation with count value
                                                                                                                                               31
                                                                                                                                               32
TimeSyncRxClockA(PortDataClock *pPtr, ClockInfoReq infoReq)
                                                                                                                                               33
    uint8 t count;
                                                                                                                                               34
   assert(pPtr != NULL);
                                                                                          // Code-correctness check
                                                                                                                                               35
   pPtr->rxSnapShot1 = pPtr->rxSnapShot0;
                                                                                         // Save snapshot delayed
                                                                                                                                               36
   pPtr->rxSnapShot0 = GetLocalTime((PortData *)pPtr);
                                                                                         // Snapshot localTime value
    count = (pPtr->rxFrameCount + 1) % COUNT;
                                                                                         // Frame count expectation
                                                                                                                                               37
```

```
pPtr->rxFrameCount = infoReq.frameCount;
                                                                                          // update frameCount value
    return(count != infoReq.frameCount);
                                                                                          // Is frameCount consist?
                                                                                                                                               2
                                                                                                                                               3
                                                                                                                                               4
// Generates a timeSyncRelay frame, based on clock-master inputs
                                                                                                                                               5
    Arguments:
      pPtr
              - associated state-maintaining data structure
                                                                                                                                               6
       infoReg - clock-master inormation with count value
TimeSyncRelay
TimeSyncRxClockB(PortDataClock *pPtr, ClockInfoReg infoReg)
                                                                                                                                               8
                                                                                                                                               9
    TimeSyncRelay *txPtr, result;
                                                                                                                                               10
    assert(pPtr != NULL);
                                                                                          // Code-correctness check
                                                                                                                                               11
                                                                                          // Frame storage preparation
    txPtr = &result;
                                                                                                                                               12
    SetRelayFrame((PortData *)pPtr, txPtr);
                                                                                          // Standard relay-frame info
                                                                                                                                               13
                                                                                          // Clock's GM distance
    LongToFrame (0,
                                    txPtr, hopCount);
    BigToFrame(pPtr->rxPrecedence,
                                    txPtr, precedence);
                                                                                          // Clock's GM precedence
                                                                                                                                               14
                                                                                          // Clock's GM time
    BigToFrame(infoReq.grandTime,
                                    txPtr, grandTime);
                                                                                                                                               15
    LongToFrame (0,
                                    txPtr, errorTime);
                                                                                          // Zero errorTime value
    LongToFrame(pPtr->rxSnapShot0, txPtr, localTime);
                                                                                          // Associated localTime
                                                                                                                                               16
    return(result);
                                                                                                                                               17
                                                                                                                                               18
                                                                                                                                               19
// Generates a clock-master indication, after being triggered
    Arguments:
                                                                                                                                               20
      pPtr
                - associated state-maintaining data structure
                                                                                                                                               21
       infoCount - clock-master request sequence number
ClockInfoRes
                                                                                                                                               22
TimeSyncTxClock(PortDataClock *pPtr, uint8 t infoCount)
                                                                                                                                               23
    GrandTimes grandTimes:
                                                                                                                                               24
    ClockInfoRes result;
                                                                                                                                               25
    LocalTime currentTime:
                                                                                                                                               26
                                                                                          // Code-correctness check
    assert(pPtr != NULL);
                                                                                                                                               27
                                                                                          // Snapshot localTime value
    currentTime = GetLocalTime((PortData *)pPtr);
    grandTimes = StateToGrand((PortData *)pPtr, currentTime);
                                                                                          // Interpolated times
                                                                                                                                               28
    result.infoCount = infoCount;
                                                                                          // Tag from the request
                                                                                                                                               29
    result.grandTime =
                                                                                          // Combine the grandTime
     BiqAddition(qrandTimes.qrandTime, LongToBiq(qrandTimes.errorTime));
                                                                                          // and errorTime values
                                                                                                                                               30
                                                                                          // Return tagged indication
    return(result);
                                                                                                                                               31
                                                                                                                                               32
                                                                                                                                               33
// Restores the precedence level after missing grand-master indications
     Arguments:
                                                                                                                                               34
                 - associated state-maintaining data structure
                                                                                                                                               35
void
PreferenceTimeout(PortData *pPtr)
                                                                                                                                               36
                                                                                                                                               37
    assert(pPtr != NULL);
                                                                                          // Code-correctness check
```

```
pPtr->txPreference = FormPreference(pPtr->txPrecedence, 255, 255);
                                                                                  // Worst-case precedence
   pPtr->txTestTimer = GetLocalTime(pPtr);
                                                                                                                                    2
                                                                                                                                    3
                                                                                                                                    4
// >>>> THIS CODE IS CURRENTLY STUBBED TO SUPPORT COMPILATION <><<
// Returns the times associated with this station:
                                                                                                                                    5
    Arguments:
                                                                                                                                    6
      pPtr
               - associated state-maintaining data structure
    Results:
      localTime -- normalized 48-bit local-time
                                                                                                                                    8
LocalTime
GetLocalTime(PortData *pPtr)
                                                                                                                                    9
                                                                                                                                    10
   LocalTime localTime;
                                                                                                                                    11
                                                                                   // Pointer consistency
   assert(pPtr != NULL);
                                                                                                                                    12
                                                                                  // To-be-customized
   localTime = 0;
   return(localTime);
                                                                                  // Returned value
                                                                                                                                    13
                                                                                                                                    14
                                                                                                                                    15
16
// TimeSync specific library, called by state machines.
17
                                                                                                                                    18
// Returns the times associated with this station:
    Arguments:
                                                                                                                                    19
      pPtr
               - associated state-maintaining data structure
                                                                                                                                    20
      localTime - station-local time base for returned values
   Results:
                                                                                                                                    21
      grandTime - normalized 80-bit grand-master synchronized
                                                                                                                                    22
      errorTime - normalized 40-bit grand-master compensation
GrandTimes
                                                                                                                                    23
StateToGrand(PortData *pPtr, LocalTime localTime)
                                                                                                                                    24
   GrandTimes grandTimes:
                                                                                                                                    25
   LocalTime lapseTime, grandRated, errorRated, localDiff, grandDiff, errorHere;
                                                                                                                                    26
   assert(pPtr != NULL);
                                                                                  // Code-correctness check
                                                                                                                                    27
   lapseTime = localTime - pPtr->txPastTime;
                                                                                  // Back-in-time placement
                                                                                                                                    28
   if (lapseTime < pPtr->txLocalTime1)
                                                                                  // Before pivot: based
                                                                                                                                    29
                                                                                  // on remote grandRate
       grandRated = pPtr->txGrandRate1;
                                                                                                                                    30
       errorRated = pPtr->txErrorRate1;
                                                                                  // and remote errorRate
                                                                                  // After pivot; based
                                                                                                                                    31
       grandRated = pPtr->txGrandRate0;
                                                                                  // on recent grandRate
                                                                                                                                    32
       errorRated = pPtr->txErrorRate0;
                                                                                  // and recent errorRate
                                                                                                                                    33
                                                                                                                                    34
   localDiff = lapseTime - pPtr->txLocalTime1;
                                                                                  // Local time after pivot
   grandDiff = pPtr->txPastTime + MultiplyHi(localDiff, grandRated);
                                                                                  // Grand time after pivot
                                                                                                                                    35
   grandTimes.grandTime = BigAddition(pPtr->txGrandTime1, LongToBig(grandDiff));
                                                                                  // Interpolated grandTime
                                                                                                                                    36
   errorHere = pPtr->txErrorTime1 + MultiplyHi(localDiff, errorRated);
                                                                                  // Interpolated errorTime
                                                                                  // Back-in-time errors
   grandTimes.errorTime = errorHere + pPtr->txPastTime * (grandRated - ONE);
                                                                                                                                    37
```

```
1
   return(grandTimes);
                                                                                  // Return updated times
                                                                                                                                  2
                                                                                                                                  3
// Sets the common information associated with MAC-relay frames:
                                                                                                                                  4
    Arguments:
                                                                                                                                  5
               - associated state-maintaining data structure
      pPtr
//
      txPtr
               - pointer to associated MAC-relay frame
                                                                                                                                  6
    Results:
      properly initialized values
//
void
                                                                                                                                  8
SetRelayFrame(PortData *pPtr, TimeSyncRelay *txPtr)
                                                                                                                                  9
   LongToFrame (NEIGHBOR,
                               txPtr, da);
                                                                                  // Neighbor multicast address
                                                                                                                                   10
                                                                                  // This port's MAC address
   LongToFrame(pPtr->macAddress, txPtr, sa);
                                                                                                                                  11
                                                                                  // The AVB protocol
   LongToFrame (AVB TYPE,
                               txPtr, protocolType);
                                                                                  // The timeSync frame in AVB
   LongToFrame (TIME SYNC,
                               txPtr, function);
                                                                                                                                   12
                                                                                  // This version number
   LongToFrame (VERSION A,
                               txPtr, version);
                                                                                                                                  13
   LongToFrame (pPtr->portID,
                            txPtr, sourcePort);
                                                                                  // Source-port identifier
   LongToFrame(pPtr->txThisTock, txPtr, tockTxTime);
                                                                                  // Source sampling rate
                                                                                                                                  14
                                                                                                                                  15
                                                                                                                                   16
17
// Ethernet-duplex routines, called by corresponding state machines.
18
                                                                                                                                  19
// Updates state when a receive-PHY indication is observed:
    Arguments:
                                                                                                                                  20
      pPtr
               - associated state-maintaining data structure
                                                                                                                                  21
//
      rxInfo
              - receive-PHY snapshot indication
void
                                                                                                                                  22
TimeSyncRxDuplexA(PortDataDuplex *pPtr, DuplexRxInfo rxInfo)
                                                                                                                                  23
   assert(pPtr != NULL);
                                                                                                                                  24
   pPtr->rxSnapShot1 = pPtr->rxSnapShot0;
                                                                                                                                  25
   pPtr->rxSnapShot0 = rxInfo.localTime;
   pPtr->rxSnapCount = rxInfo.frameCount;
                                                                                                                                  26
                                                                                                                                  27
// Checks for sequential frameCount consistency errors
                                                                                                                                  28
    Arguments:
                                                                                                                                  29
      pPtr
               - associated state-maintaining data structure
      rxFrame - received frame with frameCount field
                                                                                                                                  30
                                                                                                                                  31
TimeSyncRxDuplexB(PortDataDuplex *pPtr, TimeSyncDuplex rxFrame)
                                                                                                                                  32
   TimeSyncDuplex *rxPtr;
                                                                                                                                  33
   uint8 t frameCount, count;
                                                                                                                                  34
   assert(pPtr != NULL);
                                                                                                                                  35
   rxPtr = &rxFrame;
   frameCount = FieldToUnsigned(rxPtr, frameCount).lower;
                                                                                                                                  36
   count = (pPtr->rxFrameCount + 1) % COUNT;
                                                                                                                                  37
   pPtr->rxFrameCount = frameCount;
```

```
return(count != frameCount);
                                                                                                                                               2
// Determines when periodic neighbor-rate calibrations are required
                                                                                                                                               3
    Arguments:
                                                                                                                                               4
      pPtr
                 - associated state-maintaining data structure
//
               - received frame with frameCount field
                                                                                                                                               5
       rxFrame
Boolean
                                                                                                                                               6
TimeSyncRxDuplexC(PortDataDuplex *pPtr, TimeSyncDuplex rxFrame)
    TimeSyncDuplex *rxPtr;
                                                                                                                                               8
    LocalTime thisTime;
    Boolean recent, remote;
                                                                                                                                               9
                                                                                                                                               10
    assert(pPtr != NULL);
    rxPtr = &rxFrame;
                                                                                                                                               11
                                                                                                                                               12
    thisTime = pPtr->rxSnapShot1;
                                                                                          // Frame arrival time
    recent = (thisTime - pPtr->rxThisTime0) >= (3 * pPtr->txTockTime);
                                                                                          // Advanced from recent past
                                                                                                                                               13
    remote = (thisTime - pPtr->rxThisTime1) >= (8 * pPtr->txTockTime);
                                                                                          // Advanced from remote past
                                                                                                                                               14
    return(recent && remote);
                                                                                          // Rate sampling indication
                                                                                                                                               15
                                                                                                                                               16
// Performs periodic neighbor-rate calibrations.
    Arguments:
                                                                                                                                               17
                 - associated state-maintaining data structure
      pPtr
                                                                                                                                               18
//
       rxFrame - received frame with frameCount field
void
                                                                                                                                               19
TimeSyncRxDuplexD(PortDataDuplex *pPtr, TimeSyncDuplex rxFrame)
                                                                                                                                               20
    TimeSvncDuplex *rxPtr;
                                                                                                                                               21
    LocalTime thisDelta:
                                                                                                                                               22
    LocalTime thatTime, thatDelta;
                                                                                                                                               23
    assert(pPtr != NULL);
                                                                                                                                               24
    rxPtr = &rxFrame;
    thatTime = FieldToSigned(rxPtr, localTime).lower;
                                                                                          // Frame transmission time.
                                                                                                                                               25
                                                                                                                                               26
    thisDelta = pPtr->rxSnapShot1 - pPtr->rxThisTime1;
                                                                                          // Station's timer changes
    thatDelta = thatTime - pPtr->rxThatTime1;
                                                                                          // Neighbor's timer changes
                                                                                                                                               27
    pPtr->rxThisTime1 = pPtr->rxThisTime0;
                                                                                          // The local-time snapshot
                                                                                                                                               28
    pPtr->rxThatTime1 = pPtr->rxThatTime0;
                                                                                          // The grand-master snapshot
    pPtr->rxThisTime0 = pPtr->rxSnapShot1;
                                                                                          // The local-time snapshot
                                                                                                                                               29
                                                                                          // The grand-master snapshot
    pPtr->rxThatTime0 = thatTime;
                                                                                                                                               30
    pPtr->rxRated = DivideHi(thatDelta, thisDelta);
                                                                                          // Neighbor's timer rating
                                                                                                                                               31
                                                                                                                                               32
// Forms MAC-relay frame; grand-master time compensated for cable delay
                                                                                                                                               33
     Arguments:
      pPtr
                 - associated state-maintaining data structure
                                                                                                                                               34
                - received frame with frameCount field
      rxFrame
                                                                                                                                               35
TimeSyncRelay
TimeSyncRxDuplexE(PortDataDuplex *pPtr, TimeSyncDuplex rxFrame)
                                                                                                                                               36
    TimeSyncDuplex *rxPtr;
                                                                                                                                               37
```

```
1
   TimeSyncRelay relayFrame, *txPtr;
   GrandTime grandTime;
                                                                                                                                              2
   LocalTime thisTxTime, thatTxTime, thatRxTime, localTime;
                                                                                                                                              3
   LocalTime roundTrip, turnRound, cableDelay;
   uint8 t hopCount;
                                                                                                                                              4
                                                                                                                                              5
   assert(pPtr != NULL);
    rxPtr = &rxFrame;
                                                                                                                                              6
   txPtr = &relayFrame;
                                                                                         // Hops from the GM station
   hopCount = FieldToUnsigned(rxPtr, hopCount).lower;
                                                                                                                                              8
   grandTime = FieldToSigned(rxPtr,
                                       grandTime);
                                                                                         // Grand-master time
                                                                                                                                              9
   thisTxTime = FieldToSigned(rxPtr,
                                        localTime).lower;
                                                                                         // Frame transmission time
   thatTxTime = FieldToSigned(rxPtr,
                                                                                         // Opposing transmit time
                                       thatTxTime).lower;
                                                                                                                                              10
                                                                                         // Opposing received time
   thatRxTime = FieldToSigned(rxPtr, thatRxTime).lower;
                                                                                                                                              11
   localTime = pPtr->rxSnapShot1;
                                                                                         // Frame-arrival time
                                                                                                                                              12
                                                                                         // Looped-response delay
   roundTrip = (localTime - thatTxTime);
                                                                                                                                              13
   turnRound = (thisTxTime - thatRxTime);
                                                                                         // Remote-response delay
   cableDelay = MIN(0, roundTrip - MultiplyHi(turnRound, pPtr->rxRated));
                                                                                         // Computed cable delay
                                                                                                                                              14
   grandTime = BigAddition(grandTime, LongToBig(cableDelay));
                                                                                         // Delay compensations
                                                                                                                                              15
   pPtr->rxThisTxTime = thisTxTime;
                                                                                         // This link's sampled values
                                                                                                                                              16
   pPtr->rxThisRxTime = localTime = pPtr->rxSnapShot1;
                                                                                         // go-back on opposing link
                                                                                                                                              17
   SetRelayFrame((PortData *)pPtr, txPtr);
                                                                                         // Set basic parameters
                                                                                                                                              18
                                                                                         // Compensated GM time
   BigToFrame(grandTime, txPtr, grandTime);
                                                                                                                                              19
   LongToFrame(localTime, txPtr, localTime);
                                                                                         // Observed arrival time
   LongToFrame(hopCount, txPtr, hopCount);
                                                                                         // Hops from grand master
                                                                                                                                              20
   return(relayFrame);
                                                                                                                                              21
                                                                                                                                              22
                                                                                                                                              23
// Updates state when a transmit-PHY indication is observed:
    Arguments:
                                                                                                                                              24
                 - associated state-maintaining data structure
      pPtr
                                                                                                                                              25
//
                - transmit-PHY snapshot indication
      txInfo
void
                                                                                                                                              26
TimeSyncTxDuplexA(PortDataDuplex *pPtr, DuplexTxInfo txInfo)
                                                                                                                                              27
    assert(pPtr != NULL);
                                                                                                                                              28
   pPtr->txSnapShot = txInfo.localTime;
                                                                                                                                              29
   pPtr->txSnapCount = txInfo.frameCount;
                                                                                                                                              30
                                                                                                                                              31
// Forms a MAC-level frame for duplex-line transmission
                                                                                                                                              32
    Arguments:
                                                                                                                                              33
      pPtr
                   - associated state-maintaining data structure
    Result:
//
                                                                                                                                              34
      duplexFrame - MAC frame for duplex-link transmission
                                                                                                                                              35
TimeSyncDuplex
TimeSyncTxDuplexB(PortDataDuplex *pPtr)
                                                                                                                                              36
                                                                                                                                              37
    TimeSyncDuplex duplexFrame, *txPtr;
```

```
GrandTimes grandTimes;
   uint8 t frameCount;
                                                                                                                                   2
   assert(pPtr != NULL);
                                                                                  // Code-correctness check
                                                                                                                                   3
                                                                                  // Pointer to results
   txPtr = &duplexFrame;
                                                                                                                                   4
   grandTimes = StateToGrand((PortData *)pPtr, pPtr->txSnapShot);
                                                                                  // Interpolated times
   pPtr->txFrameCount = (frameCount = (pPtr->txSnapCount + 1) % COUNT);
                                                                                  // Increment frameCount
                                                                                                                                   5
                                                                                                                                   6
                                                                                  // Duplex Ethernet frame
   SetDuplexFrame((PortData *)pPtr, txPtr);
   LongToFrame(pPtr->txHopCount, txPtr, hopCount);
                                                                                  // The ~GM distance.
                                                                                  // Source-port identifier
   LongToFrame (frameCount,
                                  txPtr, frameCount);
                                                                                                                                   8
                                                                                  // grandTime at txSnapShot
   BigToFrame(grandTimes.grandTime, txPtr, grandTime);
                                                                                  // Next errorTime value
   LongToFrame(grandTimes.errorTime, txPtr, errorTime);
                                                                                                                                   9
                                                                                  // Transmitted frame time
   LongToFrame(pPtr->txSnapShot, txPtr, localTime);
                                                                                                                                   10
   LongToFrame(pPtr->rxThisTxTime, txPtr, thatTxTime);
                                                                                  // Opposing transmit time
                                                                                  // Opposing received time
   LongToFrame(pPtr->rxThisRxTime, txPtr, thatRxTime);
                                                                                                                                   11
   return(duplexFrame);
                                                                                                                                   12
                                                                                                                                   13
                                                                                                                                   14
// Sets the common information associated with MAC-relay frames:
    Arguments:
                                                                                                                                   15
//
      pPtr
               - associated state-maintaining data structure
                                                                                                                                   16
               - pointer to associated duplex-link frame
//
      txPtr
//
    Results:
                                                                                                                                   17
//
      properly initialized values
                                                                                                                                   18
void
SetDuplexFrame(PortData *pPtr, TimeSyncDuplex *txPtr)
                                                                                                                                   19
                                                                                                                                   20
   LongToFrame (NEIGHBOR,
                                                                                  // Neighbor multicast address
                               txPtr, da);
                                                                                  // This port's MAC address
   LongToFrame(pPtr->macAddress, txPtr, sa);
                                                                                                                                   21
                         txPtr, protocolType);
                                                                                  // The AVB protocol
   LongToFrame (AVB TYPE,
                                                                                                                                   22
   LongToFrame (TIME SYNC,
                                                                                  // The timeSync frame in AVB
                               txPtr, function);
                                                                                  // This version number
   LongToFrame (VERSION A,
                               txPtr, version):
                                                                                                                                   23
                                                                                                                                   24
                                                                                                                                   25
26
  Wireless 802.11v wireless routines, called by corresponding state machines.
27
                                                                                                                                   28
// Updates state when a MLME PRESENCE REQUEST.indication is received.
    Arguments:
                                                                                                                                   29
      pPtr
//
               - associated state-maintaining data structure
                                                                                                                                   30
11
      infolInd - indication parameters
                                                                                                                                   31
TimeSyncRxRadio1Indicate(PortDataRadio *pPtr, RadioInfo1Ind info1Ind)
                                                                                                                                   32
   assert(pPtr != NULL);
                                                                                                                                   33
   pPtr->rxTurnRound = info1Ind.ticksTime3 - info1Ind.ticksTime2;
                                                                                                                                   34
                                                                                                                                   35
                                                                                                                                   36
// Generates MAC-relay frames based on MLME PRESENCE RESPONSE.indication parameters
// Arguments:
                                                                                                                                   37
```

#### WHITE PAPER CONTRIBUTION TO AVB BRIDGING

```
- associated state-maintaining data structure
      info2Req - information supplied by the service interface
               - a timedSync frame destined for the MAC relay
    Result
TimeSyncRelay
TimeSyncRxRadio2Indicate(PortDataRadio *pPtr, RadioInfo2Req info2Req)
   TimeSyncRelay result, *txPtr;
   GrandTime grandTime:
   RadioTimes localTimes;
   LocalTime twice, moved;
    assert(pPtr != NULL);
   txPtr = &result:
                                                                                          // Station local times
   localTimes = RadioLocalTimes(pPtr);
                                                                                         // Cable delay ticks
   twice = info2Req.roundTrip - pPtr->rxTurnRound;
   moved = localTimes.radioTime - info2Reg.ticksTime4;
                                                                                         // Elapsed time
   grandTime = BigAddition(LevelToGrand(info2Req.levelTime),
                                                                                         // Grand-master time
    LongToBig(MultiplyHi((twice/2) + moved, RADIO TIME)));
   SetRelayFrame((PortData *)pPtr, txPtr);
                                                                                         // Set basic parameters
                                                                                         // Passing GM time.
   BigToFrame (grandTime,
                                      txPtr, grandTime);
   LongToFrame(localTimes.localTime, txPtr, localTime);
                                                                                         // Observed rx-snapshot time.
   return(result);
// Generates parameters for MLME PRESENCE REQUEST.confirm.
    Arguments:
                 - associated state-maintaining data structure
//
       rxInfolReg - returned from MLME PRESENCE REQUEST.confirm
void
TimeSyncTxRadio1Confirm(PortDataRadio *pPtr, RadioInfo1Con info1Con)
    assert(pPtr != NULL);
   pPtr->txSnapShot1 = info1Con.ticksTime1;
   pPtr->txSnapShot4 = info1Con.ticksTime4;
// Generates parameters for MLME PRESENCE RESPONSE.request.
    Arguments:
      pPtr
                 - associated state-maintaining data structure
    Result:
                - the requester's concluding time snapshot
      time4
                - the observation interval: time4-time1
      time5
      radioTime - A re-encoded version of grandTime
RadioInfo2Reg
TimeSyncTxRadio2Request(PortDataRadio *pPtr)
   RadioInfo2Req result;
   GrandTimes grandTimes;
   RadioTimes localTimes;
   LocalTime localTime;
   RadioTime lapseTime;
```

1

2

3

4

6

8

9

10

11

12

13

14

15

16

17 18 19

20

21

22

23

24

25

26 27

28

29

30

31

32

33

34

35

36

```
assert(pPtr != NULL);
                                                                                     // Code-correctness check
   localTimes = RadioLocalTimes(pPtr);
                                                                                                                                        2
   lapseTime = localTimes.radioTime - pPtr->txSnapShot4;
localTime = localTimes.localTime - MultiplyHi(lapseTime, RADIO_TIME);
                                                                                      // Elapsed time
                                                                                     // Extrapolate localTime
                                                                                                                                        3
   grandTimes = StateToGrand((PortData *)pPtr, localTime);
                                                                                                                                        4
                                                                                     // Snapshot time transfer
   result.ticksTime4 = pPtr->txSnapShot4;
                                                                                                                                        5
                                                                                     // Snapshot diff transfer
   result.roundTrip = pPtr->txRoundTrip;
                                                                                                                                        6
   result.levelTime = GrandToLevel(grandTimes.grandTime);
                                                                                     // Grand-master radio time
   result.errorTime = grandTimes.errorTime;
                                                                                     // Grand-master error time
                                                                                     // Grand-master error time
   result.precedence = pPtr->txPrecedence;
                                                                                                                                        8
   result.hopCount = pPtr->txHopCount;
                                                                                     // Grand-master error time
   return(result);
                                                                                                                                        9
                                                                                                                                         10
// Should return the times associated with this station:
                                                                                                                                        11
// localTime -- normalized 48-bit local-time
                                                                                                                                        12
// radioTime -- media-dependent 32-bit time
RadioTimes
                                                                                                                                        13
RadioLocalTimes(PortDataRadio *pPtr)
                                                                                                                                        14
   RadioTimes localTimes;
                                                                                                                                        15
                                                                                                                                        16
   assert (pPtr != NULL);
   localTimes.localTime = localTimes.radioTime = 0;
                                                                                                                                        17
   return(localTimes);
                                                                                                                                        18
                                                                                                                                        19
                                                                                                                                        20
  *****************************
                                                                                                                                        21
  Ethernet-PON routines, called by corresponding state machines.
                                                                                                                                        22
23
// Forms MAC-relay frame; localTime compensated for transmission delay
                                                                                                                                        24
    Arguments:
      pPtr
                - associated state-maintaining data structure
                                                                                                                                        25
      rxFrame - received frame with frameCount field
                                                                                                                                        26
TimeSyncRelay
TimeSyncRxPon(PortDataPon *pPtr, TimeSyncPon rxFrame)
                                                                                                                                        2.7
                                                                                                                                        28
   TimeSyncPon *rxPtr;
   TimeSyncRelay result, *txPtr;
                                                                                                                                        29
   GrandTime grandTime, errorTime;
                                                                                                                                        30
   LocalTime localTime, lapseTime;
   PonTimes ponTimes:
                                                                                                                                        31
   PonTime ponTime:
                                                                                                                                        32
   HopCount hopCount;
                                                                                                                                        33
   assert(pPtr != NULL);
                                                                                                                                        34
   rxPtr = &rxFrame;
   txPtr = &result:
                                                                                                                                        35
   result = *((TimeSyncRelay *)&rxFrame);
                                                                                                                                        36
                                                                                    // Station local times
                                                                                                                                        37
   ponTimes = PonLocalTimes(pPtr);
```

```
1
    grandTime = FieldToSigned(rxPtr, grandTime);
                                                                                          // Grand-master time
    errorTime = FieldToSigned(rxPtr, errorTime);
                                                                                          // Error in grand-master time
                                                                                                                                                 2
    ponTime = FieldToSigned(rxPtr, ticksTime).lower;
                                                                                          // Frame transmission time
                                                                                                                                                 3
    hopCount = FieldToUnsigned(rxPtr, hopCount).lower;
                                                                                          // Distance to grand-master
                                                                                          // Passed-time compensation
    lapseTime = ponTimes.ponTime - ponTime;
                                                                                                                                                 4
    localTime = ponTimes.localTime - MultiplyHi(lapseTime, PON TIME);
                                                                                          // Passed-time compensation
                                                                                                                                                 5
                                                                                           // Set basic parameters
    SetRelayFrame((PortData *)pPtr, txPtr);
                                                                                                                                                 6
    BigToFrame(grandTime, txPtr, grandTime);
BigToFrame(errorTime, txPtr, errorTime);
                                                                                           // Passing GM time
                                                                                           // Passing GM error
    LongToFrame(localTime, txPtr, localTime);
                                                                                           // Observed rx-snapshot time
                                                                                                                                                 8
                                                                                           // Distance to grand-master
    LongToFrame(hopCount, txPtr, hopCount);
                                                                                                                                                 9
    return(result);
                                                                                                                                                 10
                                                                                                                                                 11
                                                                                                                                                 12
// Forms a MAC-level frame for Ethernet-PON transmission
                                                                                                                                                 13
    Arguments:
//
      pPtr
                - associated state-maintaining data structure
                                                                                                                                                 14
                                                                                                                                                 15
       ponFrame - MAC frame for Ethernet-PON transmission
TimeSvncPon
                                                                                                                                                 16
TimeSyncTxPon(PortDataPon *pPtr)
                                                                                                                                                 17
    TimeSyncPon *txPtr, ponFrame;
                                                                                                                                                 18
    GrandTimes grandTimes;
                                                                                                                                                 19
    PonTimes localTimes:
                                                                                                                                                 20
    assert(pPtr != NULL && txPtr != NULL);
                                                                                           // Code-correctness check
                                                                                                                                                 21
    txPtr = &ponFrame;
                                                                                           // Get localTime values
    localTimes = PonLocalTimes(pPtr);
                                                                                                                                                 22
    grandTimes = StateToGrand((PortData *)pPtr, localTimes.localTime);
                                                                                           // Get grandTime values
                                                                                                                                                 23
    SetPonFrame((PortData *)pPtr,
                                       txPtr);
                                                                                           // Base EthernetPon frame
                                                                                                                                                 24
    LongToFrame (pPtr->txHopCount,
                                       txPtr, hopCount);
                                                                                           // The GM distance.
                                                                                                                                                 25
    BigToFrame(grandTimes.grandTime, txPtr, grandTime);
                                                                                           // grandTime at txSnapShot
    LongToFrame(grandTimes.errorTime, txPtr, errorTime);
                                                                                           // Next errorTime value
                                                                                                                                                 26
    LongToFrame(localTimes.ponTime, txPtr, ticksTime);
                                                                                           // Transmitted frame time
                                                                                                                                                 27
    return (ponFrame);
                                                                                                                                                 28
                                                                                                                                                 29
// Sets the common information associated with Ethernet-PON frames:
                                                                                                                                                 30
    Arguments:
                                                                                                                                                 31
      pPtr
                 - associated state-maintaining data structure
//
                 - pointer to associated Ethernet-PON frame
//
                                                                                                                                                 32
     Results:
                                                                                                                                                 33
//
       properly initialized values
void
                                                                                                                                                 34
SetPonFrame(PortData *pPtr, TimeSyncPon *txPtr)
                                                                                                                                                 35
                                                                                           // Neighbor multicast address
    LongToFrame (NEIGHBOR,
                                   txPtr, da);
                                                                                                                                                 36
    LongToFrame(pPtr->macAddress, txPtr, sa);
                                                                                           // This port's MAC address
                                                                                                                                                 37
    LongToFrame (AVB TYPE,
                                                                                           // The AVB protocol
                                  txPtr, protocolType);
```

```
LongToFrame (TIME SYNC,
                                txPtr, function);
                                                                                      // The timeSync frame in AVB
   LongToFrame (VERSION A,
                                txPtr, version);
                                                                                     // This version number
                                                                                                                                        2
                                                                                                                                        3
                                                                                                                                        4
// Should return the times associated with this station:
// localTime -- normalized 48-bit local-time
                                                                                                                                        5
// ticksTime -- media-dependent 32-bit time
                                                                                                                                        6
PonTimes
PonLocalTimes(PortDataPon *pPtr)
                                                                                                                                        8
   PonTimes localTimes;
                                                                                                                                        9
   assert(pPtr != NULL);
                                                                                                                                        10
   localTimes.localTime = localTimes.ponTime = 0;
   return(localTimes);
                                                                                                                                        11
                                                                                                                                        12
                                                                                                                                        13
                                                                                                                                        14
15
                                                                                                                                        16
// Extracts & sign-extends a specified field to a 16-byte result.
                                                                                                                                        17
    fieldPtr - the starting address for the source field
                                                                                                                                        18
    length - the length of the source field
    sign
             - differentiates between unsigned and signed fields:
                                                                                                                                        19
                 0 - an unsigned field
//
                                                                                                                                        20
                 1 - a signed field
BigNumber
                                                                                     // Extracts field of frame.
                                                                                                                                        21
                                                                                     // as signed or unsigned.
FrameToValue(uint8 t *fieldPtr, uint16 t length, Boolean sign)
                                                                                                                                        22
   BigNumber result:
                                                                                     // The 128-bit signed result.
                                                                                                                                        23
   uint8 t *cPtr;
                                                                                                                                        24
   int i;
                                                                                                                                        25
   cPtr = fieldPtr:
                                                                                     // Start from first byte
                                                                                                                                        26
   if (sign && (int8 t)(cPtr[0]) < 0)
                                                                                     // Check for sign extension
                                                                                     // 1's extended if negative
       result.upper = result.lower = (int64 t)-1;
                                                                                                                                        2.7
                                                                                     // otherwise.
                                                                                                                                        28
       result.upper = result.lower = 0;
                                                                                     // 0's extended.
                                                                                                                                        29
   for (i = length - 1; i >= 0; i -= 1, cPtr += 1)
                                                                                     // Step through bytes
                                                                                                                                        30
       if (length >= 8)
           result.upper |= *cPtr << (8 * ( i % 8));
                                                                                     // First bytes into upper
                                                                                                                                        31
                                                                                                                                        32
           result.lower |= *cPtr << (8 * ( i % 8));
                                                                                     // Final byes into lower
                                                                                     // Return BigNumber result
                                                                                                                                        33
   return(result):
                                                                                                                                        34
                                                                                                                                        35
// Copies the less-significant portion of a 16-byte argument to a specified field location.
                                                                                                                                        36
    value - a 16-byte value, consisting of upper and lower components
    fieldPtr - the starting address for the copied field
                                                                                                                                        37
```

```
1
// length - the length of the copied field
                                                                                          // Place fields into frame,
                                                                                                                                                2
ValueToFrame(BigNumber value, uint8 t *fieldPtr, uint16 t length)
                                                                                          // signed properties ignored.
                                                                                                                                                3
    int i:
                                                                                                                                                4
    uint8 t *cPtr;
                                                                                                                                                5
    assert(fieldPtr != NULL);
                                                                                                                                                6
                                                                                           // First byte location
    cPtr = fieldPtr;
    for (i = length - 1; i >= 0; i -= 1, cPtr += 1)
                                                                                          // Step through the bytes
        if (length >= 8)
                                                                                                                                                8
                                                                                          // First bytes from upper
            *cPtr = value.upper >> (8 * ( i % 8));
                                                                                                                                                9
        else
                                                                                          // as well as the
                                                                                          // final bytes from lower.
            *cPtr = value.lower >> (8 * ( i % 8));
                                                                                                                                                10
                                                                                                                                                11
                                                                                                                                                12
                                                                                                                                                13
// Supporting library-like routines.
                                                                                                                                                14
                                                                                                                                                15
                                                                                                                                                16
  Converts a seconds:nanoseconds value to seconds.fraction scaled integer
                                                                                                                                                17
    Arguments:
      pPtr
                - associated state-maintaining data structure
                                                                                                                                                18
//
       value
                - formatted seconds:nanoseconds grand-master time
                                                                                                                                                19
    Results:
      grandTime - formatted seconds.fraction scaled integer
                                                                                                                                                20
GrandTime
                                                                                                                                                21
LevelToGrand(GrandTime value)
                                                                                                                                                22
    GrandTime seconds, grandTime;
                                                                                                                                                23
    LocalTime lessor, partial:
                                                                                                                                                24
    lessor = value.lower & (uint64 t) 0XFFFFFFF;
                                                                                                                                                25
    partial = DivideHi(MIN(1000000\overline{0}00, lessor), 1000000000);
    seconds = BigShift(BigShift(value, 32), -40);
                                                                                                                                                26
    grandTime = BigAddition(seconds, LongToBig(partial));
                                                                                                                                                27
    return(grandTime);
                                                                                                                                                28
                                                                                                                                                29
// Converts a seconds.fraction scaled integer to seconds:nanoseconds value
                                                                                                                                                30
    Arguments:
                                                                                                                                                31
      pPtr
                 - associated state-maintaining data structure
//
//
                - Formatted seconds.fraction grand-master time
                                                                                                                                                32
                                                                                                                                                33
       grandTime - Formatted seconds:nanoseconds grand-master time
                                                                                                                                                34
GrandToLevel(GrandTime value)
                                                                                                                                                35
    GrandTime seconds, result;
                                                                                                                                                36
    LocalTime lessor, partial;
                                                                                                                                                37
```

```
lessor = value.lower & (((uint64 t)1 << 48) - 1);</pre>
   partial = MultiplyHi(lessor, 1000000000);
                                                                                                                                               2
   seconds = BigShift(BigShift(value, 40), -32);
   result = BigAddition(seconds, LongToBig(partial));
                                                                                                                                               3
   return(result);
                                                                                                                                               4
                                                                                                                                               5
                                                                                                                                               6
// Extracts the hopCount field from within the 16-byte preference:
    preference - a 16-byte preference value, consisting of upper and lower components
    result -
                 the 8-bit hopCount-field value
                                                                                                                                               8
HopCount
PreferenceToHops(BigNumber preference)
                                                                                                                                               9
                                                                                                                                               10
   HopCount result;
                                                                                                                                               11
   result = (preference.lower >> BITS(Port)) & MASK(BITS(HopCount));
                                                                                                                                               12
   return(result);
                                                                                                                                               13
                                                                                                                                               14
// Extracts the port field from within the 16-byte preference:
                                                                                                                                               15
    preference - a 16-byte preference value, consisting of upper and lower components
                                                                                                                                               16
               the 8-bit port-field value
   result -
                                                                                                                                               17
Port
PreferenceToPort(Precedence preference)
                                                                                                                                               18
   Port result;
                                                                                                                                               19
                                                                                                                                               20
   result = (preference.lower & MASK(BITS(Port)));
   return(result):
                                                                                                                                               21
                                                                                                                                               22
                                                                                                                                               23
  Concatensated subfields into a larger precedence field
                                                                                                                                               24
    Arguments:
      priority1 - user-assigned more-significant priority field
                                                                                                                                               25
                 - characteristic of the clock
      class
                                                                                                                                               26
      variance - characteristic of the clock quality
      priority2 - user-assigne less-significant priority field
                                                                                                                                               27
      clockID - 64-bit EUI-64 (or near equivalent) field
                                                                                                                                               28
    Result:
//
      precedence - the concatenated arguments
                                                                                                                                               29
Precedence
                                                                                                                                               30
FieldsToPrecedence(uint8 t priority1, Class class, Variance variance, uint8 t priority2, uint64 t clockID)
                                                                                                                                               31
   BigNumber result:
                                                                                                                                               32
   uint32 t fields;
                                                                                                                                               33
   fields = (priority1 & MASK(4));
                                                                                                                                               34
   fields <<= BITS(class);</pre>
   fields |= class & MASK(BITS(class));
                                                                                                                                               35
   fields <<= BITS(variance);</pre>
                                                                                                                                               36
    fields |= variance & MASK(BITS(variance));
                                                                                                                                               37
   fields <<= 4:
```

#### WHITE PAPER CONTRIBUTION TO AVB BRIDGING

```
1
    fields |= priority2 & MASK(4);
    result.upper = fields;
    result.lower = clockID;
    return(result);
// Converts between integer precisions:
    number - a signed 64-bit integer
    result - a signed 128-bit integer,
             consisting of upper and lower parts
BigNumber
LongToBig(int64 t number)
    BigNumber result;
                                                                                         // LSBs are the same
    result.lower = number;
                                                                                         // Zero sign-extended
    result.upper = 0;
    if (number < 0)
                                                                                         // Negative numbers are
       result.upper -= 1;
                                                                                        // ones sign-extended
                                                                                         // Returned 128-bit result
    return(result);
// Forms an 16-byte precedence from smaller components:
    precedence - a 14-byte grand-master weighting (lowest is best)
    hopCount - the distance from the grand-master, in station-to-station hops
    port
               - the port that sourced the preference value
BigNumber
FormPreference(BigNumber precedence, HopCount hopCount, Port port)
                                                                                                                                             21
    BigNumber result:
                                                                                                                                             22
    result = BigShift(precedence, -8 * (int)(sizeof(HopCount) + sizeof(Port)));
                                                                                         // Left-shift precedence
    result.lower |= (hopCount << (8 * sizeof(Port))) | port;
                                                                                         // Merge in hopCount&port
    return(result);
                                                                                         // Return the result
                                                                                                                                             27
// Forms a 16-byte arithmetic sum of two values:
// a - A 16-byte argument, with upper and lower components.
    b -
             A 16-byte argument, with upper and lower components.
// result - A 16-byte summation: a+b.
BigNumber
BigAddition(BigNumber a, BigNumber b)
    BigNumber result:
    uint32 t sum, carry;
    result.lower = sum = a.lower + b.lower;
                                                                                         // Addition of the LSBs
    carry = (sum < a.lower) ? 1 : 0;
                                                                                         // Determine the carry.
    result.upper += a.upper + b.upper + carry;
                                                                                         // Addition of the MSBs
    return(result);
```

2

3

4 5

6

8

9

10

11

12

13

14

15 16 17

18

19

20

23

24

25 26

28

29

30

31

32

33

34

35

```
// Forms a 16-byte arithmetic difference of two values:
                                                                                                                                                   2
             A 16-byte argument, with upper and lower components. A 16-byte argument, with upper and lower components.
// a -
    b -
                                                                                                                                                   3
// result - A 16-byte difference: a-b.
                                                                                                                                                   4
BigNumber
                                                                                                                                                   5
BigSubtract(BigNumber a, BigNumber b)
                                                                                                                                                   6
    BigNumber result;
    uint32 t sum, borrow;
                                                                                                                                                   8
    result.upper = sum = a.lower - b.lower;
                                                                                            // Addition of the LSBs
    borrow = (sum > a.lower) ? 1 : 0;
                                                                                            // Determine the borrow.
                                                                                                                                                   9
    result.upper += a.upper + b.upper - borrow;
                                                                                            // Addition of the MSBs
                                                                                                                                                   10
    return(result);
                                                                                                                                                   11
                                                                                                                                                   12
// Forms a 16-byte arithmetic difference of two values:
                                                                                                                                                   13
              A 16-byte argument, with upper and lower components.
                                                                                                                                                   14
              A 16-byte argument, with upper and lower components.
     result - The result of a signed arithmetic comparison:
                                                                                                                                                   15
//
               1 - Corresponds to: a > b
                                                                                                                                                   16
               0 - Corresponds to: a == b
//
               -1 - Corresponds to: a < b
//
                                                                                                                                                   17
                                                                                                                                                   18
BigCompare(BigNumber a, BigNumber b)
                                                                                                                                                   19
                                                                                                                                                   20
    if (a.upper != b.upper)
                                                                                            // More significant compare
        return(a.upper > b.upper ? 1 : -1);
                                                                                                                                                   21
                                                                                            // Less significant compare
    if (a.lower != b.lower)
                                                                                                                                                   22
        return(a.lower > b.lower ? 1 : -1);
    return(0):
                                                                                            // Comparison returns equal
                                                                                                                                                   23
                                                                                                                                                   24
                                                                                                                                                   25
// Right shifts the 16-byte arguments by a shift-specified amount:
                                                                                                                                                   26
              A 16-byte argument, with upper and lower components.
    a -
    b -
              A signed shift amount.
                                                                                                                                                   2.7
// result - The shifted/sign-extended result: a >> b.
                                                                                                                                                   28
BigNumber
BigShift(BigNumber value, int8 t shift)
                                                                                                                                                   29
                                                                                                                                                   30
    BigNumber result;
    int8 t rightShift, leftShift;
                                                                                                                                                   31
                                                                                                                                                   32
    if (shift == 0)
                                                                                                                                                   33
        return(value):
    if (shift > 0)
                                                                                                                                                   34
        rightShift = shift;
                                                                                                                                                   35
        if (rightShift >= 64)
                                                                                                                                                   36
            result.lower = (value.upper >> (rightShift % 64));
                                                                                                                                                   37
```

```
1
            result.upper = (value.upper > 0 ? 0 : -1);
                                                                                                                                               2
            result.lower = (value.upper << (64 - rightShift)) | (value.lower >> rightShift);
                                                                                                                                               3
            result.upper = (value.upper >> rightShift);
                                                                                                                                               4
    } else {
                                                                                                                                               5
        leftShift = shift;
        if (leftShift >= 64)
                                                                                                                                               6
            result.upper = value.lower << (leftShift % 64);
            result.lower = 0;
                                                                                                                                               8
                                                                                                                                               9
            result.upper = (value.upper << leftShift) | (value.lower >> (64 - leftShift));
            result.lower = (value.lower << leftShift);
                                                                                                                                               10
                                                                                                                                               11
    return(result);
                                                                                                                                               12
                                                                                                                                               13
                                                                                                                                               14
// Multiplies a signed integer by a signed scaled-integer,
                                                                                                                                               15
// returning a scaled-integer product:
// a -
            A 64-bit argument.
                                                                                                                                               16
             A 64-bit argument.
   b -
                                                                                                                                               17
   result - The multiplied value: (a * b) >> 40.
                                                                                                                                               18
MultiplyHi(uint64 t value1, int32 t value2)
                                                                                                                                               19
   int64 t upper, lower;
                                                                                                                                               20
                                                                                                                                               21
    upper = (value1 >> 40) * value2;
                                                                                          // Add the upper
                                                                                          // to the lower
    lower = ((value1 & (uint64 t) 0XFFFFFF) * value2) >> 40;
                                                                                                                                               22
    return(upper + lower);
                                                                                          // for the result.
                                                                                                                                               23
                                                                                                                                               24
                                                                                                                                               25
// Divides a signed integer by a signed scaled-integer,
// returning a scaled-integer result:
                                                                                                                                               26
   a - A 64-bit argument, the numerator.
                                                                                                                                               27
    b -
             A 64-bit argument, the denominator.
// result - The divided value: (a / b) << 40.</pre>
                                                                                                                                               28
int64 t
                                                                                          // x = (a << 32)/b, for
                                                                                                                                               29
DivideHi(int64 t a, int64 t b)
                                                                                          // for b < 2**48
                                                                                                                                               30
    int64 t sum, rem;
                                                                                                                                               31
    Boolean flip;
                                                                                                                                               32
    flip = ((a ^ b) < 0);
                                                                                          // Ensure positive args
                                                                                                                                               33
    a = (a < 0) ? -a : a;
                                                                                          // for all possible
   b = (b < 0) ? -b : b;
                                                                                          // argument values.
                                                                                                                                               34
                                                                                                                                               35
   sum = a / b;
                                                                                          // The normal divide
                                                                                          // Prepare the remainder
    rem = (a % b) << 16;
                                                                                                                                               36
    sum = (sum << 16) + rem / b;
                                                                                          // Scaled by 2**16
                                                                                                                                               37
    rem = (rem % b) << 16;
                                                                                          // Prepare the remainder
```

### WHITE PAPER CONTRIBUTION TO AVB BRIDGING

```
sum = (sum << 16) + rem / b;
rem = (rem % b) << 8;
sum = (sum << 8) + rem / b;
return(flip ? -sum : sum);
}</pre>
```

```
// Scaled by 2**32
// Prepare the remainder
// Scaled by 2**40
// Correctly signed result
```