# Initial State Machines for IEEE 802.1AS

Geoffrey M. Garner SAMSUNG Electronics (Consultant)

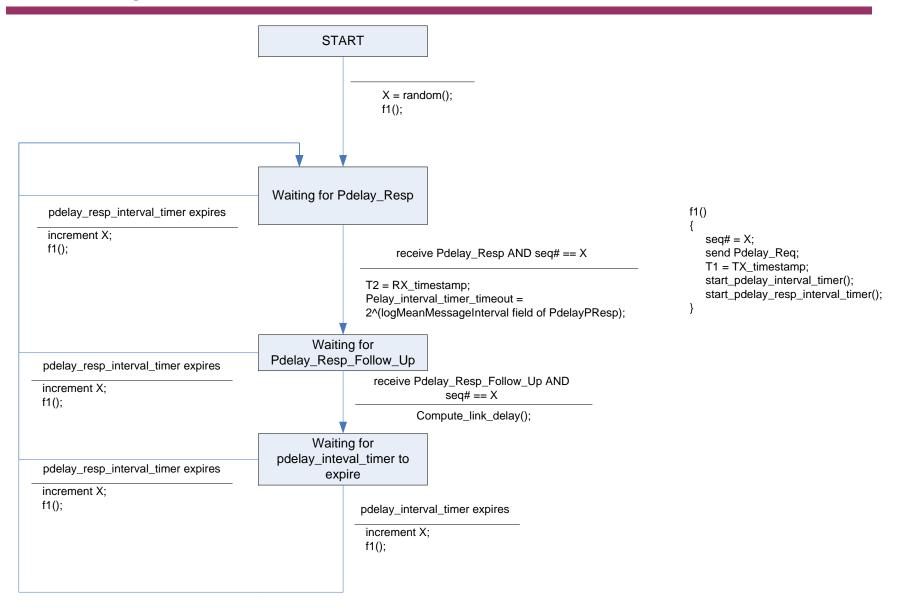
*IEEE 802.1 AVB TG* 2007.03.05

gmgarner@comcast.net

## Summary

- Pdelay requestor state machine
- Pdelay responder state machine
- State machine for receipt of Sync and Follow\_Up by transparent clock (TC) port
  - •Includes the constraint proposed in the AVB TG that the TC need only look at one port at a time for incoming Sync and Follow\_Up messages
    - -This gives rise to the notion that at most one port is in the "active" state at any one time
    - -The TC node state machine is needed to signal to ports when the current active port becomes inactive or when a port becomes active
- TC node state machine
- State machine for receipt of Sync by ordinary clock (OC)
- State machine for sending of Sync by ordinary clock (OC)
- State machine for sending and receiving of Announce by OC
  - •Simplified version covers states that occur in steady-state operation (e.g., startup and faulted conditions are not yet included)

## **Pdelay Requestor State Machine**

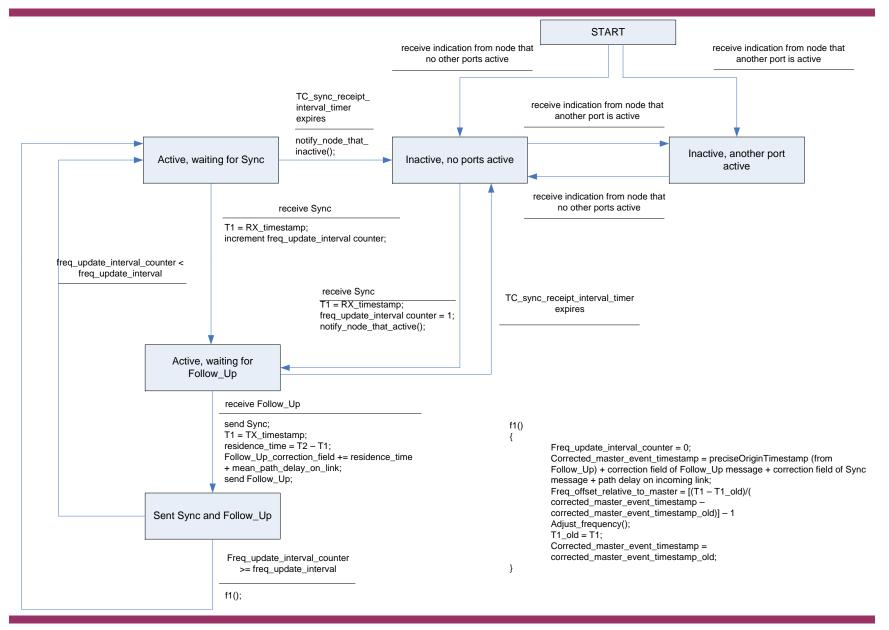


**SAMSUNG Electronics** 

## Pdelay Responder State Machine

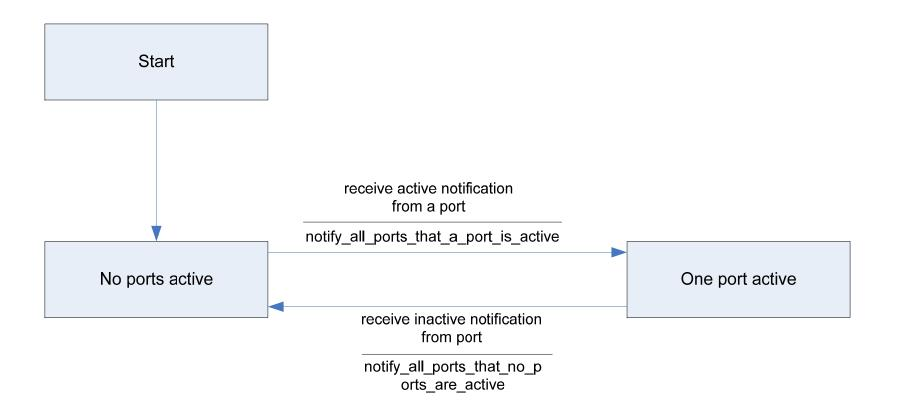
Waiting for	Pdelay_Req	
	Pdelay_Res log_min_me dataset of O Send Pdelay T3 = TX_tim	of Pdelay_Req message field; o logMeanMessageInterval field = an_pdelay_req_interval of port configuration C or default data set of TC; /_Resp;

### State Machine for Receipt of Sync and Follow\_Up by TC port

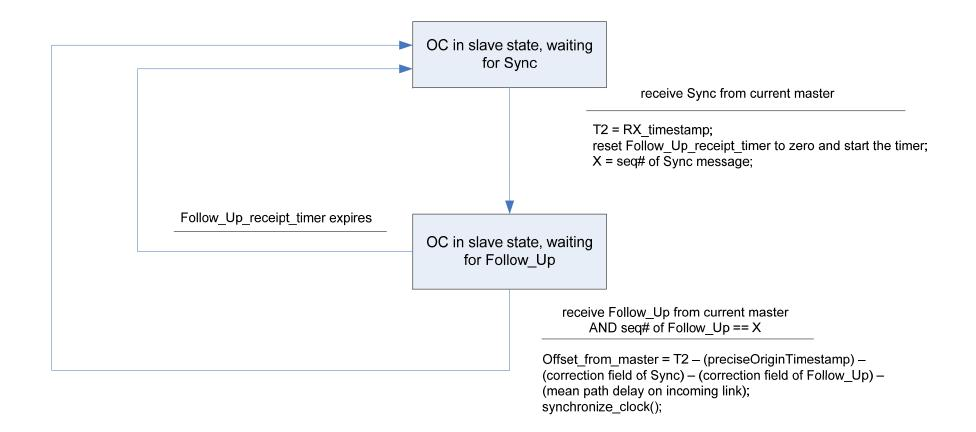


**SAMSUNG Electronics** 

#### **IEEE 802.1 AVB March 2007**



## State Machine for Receipt of Sync by OC

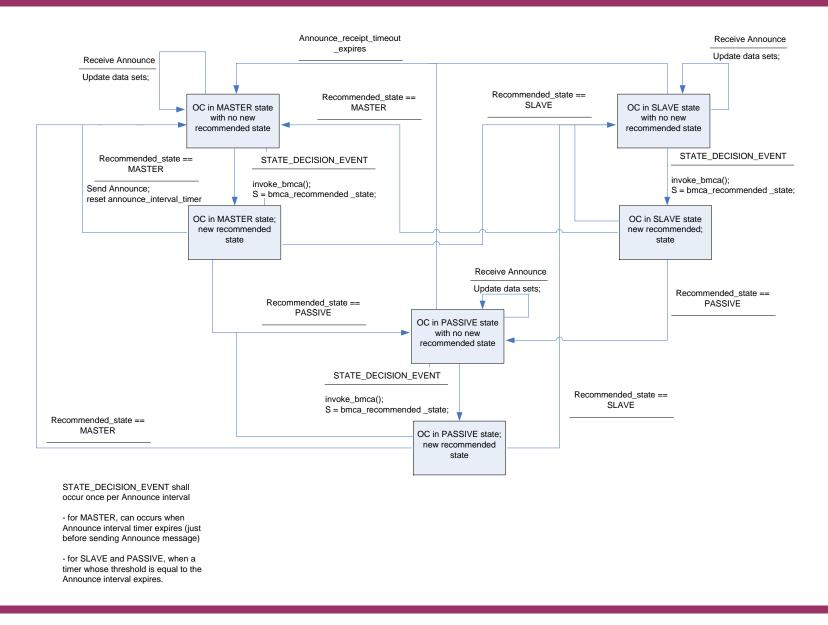


## State Machine for Sending of Sync by OC

OC in ma	aster state
	synch_interval_timer expires increment seq# counter; originTimestamp = 0; send Sync; T1 = TX_timestamp; preciseOriginTimestamp = T1; send Follow_Up with Sync seq#; reset synch_interval_timer to 0;

**SAMSUNG Electronics** 

#### State Machine for Sending and Receiving of Announce by OC



**SAMSUNG Electronics**